

Contents lists available at ScienceDirect

## Journal of Computer and System Sciences

journal homepage: www.elsevier.com/locate/jcss



# The complexity of computing optimum labelings for temporal connectivity \*



Nina Klobas <sup>a,\*</sup>, George B. Mertzios <sup>a</sup>, Hendrik Molter <sup>b</sup>, Paul G. Spirakis <sup>c</sup>

- <sup>a</sup> Department of Computer Science, Durham University, United Kingdom
- <sup>b</sup> Department of Computer Science, Ben-Gurion University of the Negev, Beer-Sheva, Israel
- <sup>c</sup> Department of Computer Science, University of Liverpool, United Kingdom

#### ARTICLE INFO

Article history: Received 3 March 2023 Received in revised form 24 May 2024 Accepted 28 June 2024 Available online 9 July 2024

Keywords: Temporal graph Graph labeling Foremost temporal path Temporal connectivity STEINER TREE

#### ABSTRACT

A graph is temporally connected if a strict temporal path exists from every vertex u to every other vertex v. This paper studies temporal design problems for undirected temporally connected graphs. Given a connected undirected graph G, the goal is to determine the smallest total number of time-labels  $|\lambda|$  needed to ensure temporal connectivity, where  $|\lambda|$  denotes the sum, over all edges, of the size of the set of labels associated to an edge. The basic problem, called Minimum Labeling (ML) can be solved optimally in polynomial time. We introduce the Min. Aged Labeling (MAL) problem, which involves connecting the graph with an upper-bound on the maximum label, the Min. Steiner Labeling (MSL) problem, focusing on connecting specific important vertices, and the age-restricted version of MSL, Min. Aged Steiner Labeling (MASL). We show that MAL is NP-complete, MASL is W[1]-hard, and while MSL remains NP-hard, it is FPT with respect to the number of terminals. © 2024 The Author(s). Published by Elsevier Inc. This is an open access article under the CC BY license (http://creativecommons.org/licenses/by/4.0/).

#### 1. Introduction

A temporal (or dynamic) graph is a graph whose underlying topology is subject to discrete changes over time. This paradigm reflects the structure and operation of a great variety of modern networks; social networks, wired or wireless networks whose links change dynamically, transportation networks, and several physical systems are only a few examples of networks that change over time [25,38,40]. Inspired by the foundational work of Kempe et al. [27], we adopt here a simple model for temporal graphs, in which the vertex set remains unchanged while each edge is equipped with a set of integer time-labels.

**Definition 1** (temporal graph [27]). A temporal graph is a pair  $(G, \lambda)$ , where G = (V, E) is an underlying (static) graph and  $\lambda: E \to 2^{\mathbb{N}}$  is a time-labeling function which assigns to every edge of G a finite set of discrete time-labels.

E-mail addresses: nina.klobas@durham.ac.uk (N. Klobas), george.mertzios@durham.ac.uk (G.B. Mertzios), molterh@post.bgu.ac.il (H. Molter), p.spirakis@liverpool.ac.uk (P.G. Spirakis).

<sup>\*</sup> An extended abstract of this work was published in the proceedings of the 47th International Symposium on Mathematical Foundations of Computer Science (MFCS 2022) [29]. This version contains full proof details. George B. Mertzios was supported by the EPSRC grant EP/P020372/1. Hendrik Molter was supported by the ISF, grants No. 1070/20 and No. 1456/18, and the ERC, grant number 949707. Paul G. Spirakis was supported by the EPSRC grant EP/P02002X/1.

<sup>\*</sup> Corresponding author.

In our work we require the underlying graph G to be a simple graph, although in general this does not have to be the case. Whenever  $t \in \lambda(e)$ , we say that the edge e is *active* or *available* at time t. Throughout the paper we may refer to "time-labels" simply as "labels" for brevity. Furthermore, the age (or lifetime)  $\alpha(G,\lambda)$  of the temporal graph  $(G,\lambda)$  is the largest time-label used in it, i.e.,  $\alpha(G,\lambda) = \max\{t \in \lambda(e) : e \in E\}$ . One of the most central notions in temporal graphs is that of a  $temporal\ path$  (or  $time-respecting\ path$ ) which is motivated by the fact that, due to causality, entities and information in temporal graphs can "flow" only along sequences of edges whose time-labels are strictly increasing, or at least non-decreasing.

**Definition 2** (*temporal path*). Let  $(G, \lambda)$  be a temporal graph, where G = (V, E) is the underlying static graph. A *temporal path* in  $(G, \lambda)$  is a sequence  $(e_1, t_1), (e_2, t_2), \ldots, (e_k, t_k)$ , where  $(e_1, e_2, \ldots, e_k)$  is a path in  $G, t_i \in \lambda(e_i)$  for every  $i = 1, 2, \ldots, k$ , and  $t_1 < t_2 < \ldots < t_k$ .

A vertex v is temporally reachable (or reachable) from vertex u in  $(G, \lambda)$  if there exists a temporal path from u to v. If every vertex v is reachable by every other vertex u in  $(G, \lambda)$ , then  $(G, \lambda)$  is called temporally connected. Note that, for every temporally connected temporal graph  $(G, \lambda)$ , we have that its age is at least as large as the diameter  $d_G$  of the underlying graph G. Indeed, the largest label used in any temporal path between two anti-diametrical vertices cannot be smaller than  $d_G$ . Temporal paths have been introduced by Kempe et al. [27] for temporal graphs which have only one label per edge, i.e.,  $|\lambda(e)| = 1$  for every edge  $e \in E$ , and this notion has later been extended by Mertzios et al. [33] to temporal graphs with multiple labels per edge. Furthermore, depending on the particular application, both variations of temporal paths with non-decreasing [6,27,28] and with strictly increasing [15,31,33] labels have been studied. In this paper we focus on temporal paths with strictly increasing labels. Due to the very natural use of temporal paths in various contexts, several path-related notions, such as temporal analogues of distance, diameter, reachability, exploration, and centrality have also been studied [1–3,8,10,17–19,22,30,37,41].

Motivated by the need of restricting the spread of epidemic, Enright et al. [15] studied the problem of removing the smallest number of time-labels from a given temporal graph such that every vertex can only temporally reach a limited number of other vertices. Deligkas et al. [12] studied the problem of accelerating the spread of information for a set of sources to all vertices in a temporal graph, by only using delaying operations, i.e., by shifting specific time-labels to a later time slot. The problems studied by Deligkas et al. [12] are related but orthogonal to our temporal connectivity problems. Various other temporal graph modification problems have been also studied, see for example [6,11,13,16,39]. Furthermore, some non-path temporal graph problems have been recently introduced too, including for example temporal variations of maximal cliques [7,42], vertex cover [4,23], vertex coloring [32,36], matching [34], and transitive orientation [35].

The time-labels of an edge e in a temporal graph indicate the discrete units of time (e.g., days, hours, or even seconds) in which e is active. However, in many real dynamic systems, e.g., in synchronous mobile distributed systems that operate in discrete rounds, or in unstable chemical or physical structures, maintaining an edge over time requires energy and thus comes at a cost. One natural way to define the cost of the whole temporal graph  $(G, \lambda)$  is the  $total\ number$  of time-labels used in it, i.e., the total cost of  $(G, \lambda)$  is  $|\lambda| = \sum_{e \in E} |\lambda_e|$ .

In this paper we study *temporal design* problems of undirected temporally connected graphs. The directed version has already been investigated, as detailed shortly. The basic setting of these optimization problems is as follows: given an undirected graph G, what is the smallest number  $|\lambda|$  of time-labels that we need to assign to the edges of G such that  $(G, \lambda)$  is temporally connected? As it turns out, this basic problem can be optimally solved in polynomial time, thus answering to a conjecture made by Akrida et al. [2]. However, exploiting the temporal dimension, the problem becomes more interesting and meaningful in its following variations, which we investigate in this paper. First we consider the problem variation where we are given along with the input also an upper bound of the allowed age (i.e., maximum label) of the obtained temporal graph  $(G, \lambda)$ . This age restriction is sensible in more pragmatic cases, where delaying the latest arrival time of any temporal path incurs further costs, e.g., when we demand that all agents in a safety-critical distributed network are synchronized as quickly as possible, and with the smallest possible number of communications among them. Second we consider problem variations where the aim is to have a temporal path between any pair of "important" vertices which lie in a subset  $R \subseteq V$ , which we call the *terminals*. For a detailed definition of our problems we refer to Section 2.

Here it is worth noting that the latter relaxation of temporal connectivity resembles the problem Steiner Tree in static (i.e., non-temporal) graphs. Given a connected graph G = (V, E) and a set  $R \subseteq V$  of terminals, Steiner Tree asks for a smallest-sized subgraph of G which connects all terminals in R. Clearly, the smallest subgraph sought by Steiner Tree is a tree. As it turns out, this property does not carry over to the temporal case. Consider for example an arbitrary graph G and a terminal set  $R = \{a, b, c, d\}$  such that G contains an induced cycle on four vertices a, b, c, d; that is, G contains the edges ab, bc, cd, da but not the edges ac or bd. Then, it is not hard to check that the only way to add the smallest number of time-labels such that all vertices of R are temporally connected is to assign one label to each edge of the cycle on  $a, b, c, d, e.g., \lambda(ab) = \lambda(cd) = 1$  and  $\lambda(bc) = \lambda(cd) = 2$ . The main underlying reason for this difference with the static problem Steiner Tree is that temporal connectivity is not transitive and not symmetric: if there exist temporal paths from u to v, and from v to w, it is not a priori guaranteed that a temporal path from v to u, or from u to v exists.

Temporal network design problems have already been considered in previous works. Mertzios et al. [33] proved that it is APX-hard to compute a minimum-cost labeling for temporally connecting an input *directed* graph *G*, where the age of the graph is upper-bounded by the diameter of *G*. This hardness reduction was strongly facilitated by the careful placement of

**Table 1**An overview of previously known results, our results, and open problems. Rows 2–5 concern ML (second column) and MAL (third column), while row 6 concerns MSL (second column) and MASL (third column).

Graph restrictions	Age non-restricted	Age restricted
Directed graphs	open	APX-hard [33]
Directed acyclic graphs	poly. time solvable (see Theorem 7)	poly. time solvable (see Theorem 7)
Undirected cycles	poly. time solvable	poly. time solvable
Undirected graphs	(see Theorem 5) poly. time solvable	(see Lemma 2) NP-hard
Steiner labeling, undirected graphs	(see Theorem 5) NP-complete, FPT w.r.t.  R  (see Theorems 14 and 16)	(see Theorem 13) W[1]-hard w.r.t. $ \lambda $ , $ R $ (see Theorem 17)

the edge directions in the constructed instance, in which every vertex was reachable in the static graph by only constantly many vertices. Unfortunately this cannot happen in an undirected connected graph, where every vertex is reachable by all other vertices. Later, Akrida et al. [2] proved that it is also APX-hard to *remove* the largest number of time-labels from a given temporally connected (undirected) graph  $(G, \lambda)$ , while still maintaining temporal connectivity. In this case, although there are no edge directions, the hardness reduction was strongly facilitated by the careful placement of the initial time-labels of  $\lambda$  in the input temporal graph, in which every pair of vertices could be connected by only a few different temporal paths, among which the solution had to choose. Unfortunately this cannot happen when the goal is to add time-labels to an undirected connected graph, where there are potentially multiple ways to temporally connect a pair of vertices (even if we upper-bound the largest time-label by the diameter).

Summarizing, the above technical difficulties seem to be the reason why the problem of *adding* the minimum number of time-labels with an age-restriction to an *undirected* graph to achieve temporal connectivity remained open until now. In this paper we overcome these difficulties by developing a hardness reduction from a variation of the problem Max XOR SAT (see Theorem 13 in Section 3) where we manage to add the appropriate (undirected) edges among the variable-gadgets such that simultaneously (i) the distance between any two vertices from different variable gadgets remains small (constant) and (ii) there is no shortest path between two vertices of the *same* variable gadget that leaves this gadget.

**Our contribution and road-map.** In the first part of our paper, in Section 3, we present our results on MIN. AGED LABELING (MAL). This problem is the same as ML, with the additional restriction that we are given along with the input an upper bound on the allowed *age* of the resulting temporal graph  $(G, \lambda)$ . Using a technically involved reduction from a variation of Max XOR SAT, we prove that MAL is NP-complete on undirected graphs, even when the required maximum age is equal to the diameter  $d_G$  of the input static graph G.

In the second part of our paper, in Section 4, we present our results on the Steiner tree versions of the problem, namely on MIN. STEINER LABELING (MSL) and MIN. AGED STEINER LABELING (MASL). The difference of MSL from ML is that, here, the goal is to have a temporal path between any pair of "important" vertices which lie in a given subset  $R \subseteq V$  (the *terminals*). In Section 4.1 we prove that MSL is NP-complete by a reduction from Vertex Cover, the correctness of which requires showing structural properties of MSL. Here it is worth recalling that, as explained above, the classical problem STEINER TREE on static graphs is *not* a special case of MSL, due to the requirement of strictly increasing labels in a temporal path. Furthermore, we would like to emphasize here that, as temporal connectivity is neither transitive nor symmetric, a straightforward NP-hardness reduction from STEINER TREE to MSL does not seem to exist. For example, as explained above, in a graph that contains a  $C_4$  with its four vertices as terminals, labeling a Steiner tree is sub-optimal for MSL.

In Section 4.2 we provide a fixed-parameter tractable (FPT) algorithm for MSL with respect to the size of the labeling  $|\lambda|$  and number |R| of terminal vertices, by providing a parameterized Turing reduction to Steiner Tree parameterized by the number of terminals. Steiner Tree is known to be fixed-parameter tractable with respect to the number of terminal vertices [14]. The proof of correctness of our reduction, which is technically quite involved, is of independent interest, as it proves crucial graph-theoretical properties of minimum temporal Steiner labelings. In particular, for our algorithm we prove in Lemma 15 that, for any undirected graph G with a set R of terminals, there always exists at least one minimum temporal Steiner labeling  $(G, \lambda)$  which labels edges either from (i) a tree or from (ii) a tree with one extra edge that forms a  $C_4$ .

In Section 4.3 we prove that MASL is W[1]-hard even with respect to the number of time-labels of the solution. This also implies that MASL is W[1]-hard with respect to the number |R| of terminals, since the number of time-labels in the solution is a larger parameter than the number |R| of terminals.

Finally, we complete the picture by providing some auxiliary results in our preliminary Section 2. More specifically, in Section 2.1 we prove that ML can be solved in polynomial time, and in Section 2.2 we prove that the analogue minimization versions of ML and MAL on directed acyclic graphs are solvable in polynomial time.

For an easier overview of the area, we also outline all of the known and new results in Table 1.

#### 2. Preliminaries and notation

Given a (static) undirected graph G = (V, E), an edge between two vertices  $u, v \in V$  is denoted by uv, and in this case the vertices u, v are said to be *adjacent* in G. If the graph is directed, we will use the ordered pair (u, v) (resp. (v, u)) to denote the oriented edge from u to v (resp. from v to u). A *tree* is a connected graph that does not contain any cycles. A *subtree* T of a graph G is a subgraph of G that is also a tree. The *age* of a temporal graph  $(G, \lambda)$  is denoted by  $\alpha(G, \lambda) = \max\{t \in \lambda(e) : e \in E\}$ . A temporal path  $(e_1, t_1), (e_2, t_2), \ldots, (e_k, t_k)$  from vertex u to vertex v is called *foremost*, if it has the smallest arrival time  $t_k$  among all temporal paths from u to v. Note that there might be another temporal path from u to v that uses fewer edges than a foremost path. A temporal graph  $(G, \lambda)$  is *temporally connected* if, for every pair of vertices  $u, v \in V$ , there exists a temporal path  $P_1$  from u to v and a temporal path  $P_2$  from v to u. Furthermore, given a set of terminals  $R \subseteq V$ , the temporal graph  $(G, \lambda)$  is R-temporally connected if, for every pair of vertices  $u, v \in R$ , there exists a temporal path from u to v and a temporal path from v to u; note that v and v can also contain vertices from v on the formal definitions of our four decision problems.

MIN. LABELING (ML)

**Input:** A static graph G = (V, E) and  $k \in \mathbb{N}$ 

**Question:** Does there exist a temporally connected temporal graph  $(G, \lambda)$ , where  $|\lambda| \le k$ ?

MIN. AGED LABELING (MAL)

**Input:** A static graph G = (V, E) and two integers  $a, k \in \mathbb{N}$ 

and two integers  $a, k \in \mathbb{N}$ .

**Question:** Does there exist a temporally connected temporal graph  $(G, \lambda)$ ,

where  $|\lambda| \le k$  and  $\alpha(\lambda) \le a$ ?

MIN. STEINER LABELING (MSL)

**Input:** A static graph G = (V, E),

a subset  $R \subseteq V$  and  $k \in \mathbb{N}$ .

**Question:** Does there exist a temporally R-connected temporal graph  $(G, \lambda)$ ,

where  $|\lambda| \le k$ ?

MIN. AGED STEINER LABELING (MASL)

**Input:** A static graph G = (V, E),

a subset  $R \subseteq V$ , and two integers  $a, k \in \mathbb{N}$ .

**Question:** Does there exist a temporally R-connected temporal graph  $(G, \lambda)$ ,

where  $|\lambda| < k$  and  $\alpha(\lambda) < a$ ?

Note that if the temporal paths are allowed to admit non-decreasing time-labels all problems are solved by simply assigning label 1 to all (necessary) edges. Therefore, ML and MAL can be solved in polynomial time, while MSL and MASL reduce directly to Steiner Tree. Observe also that for MAL, whenever G is not connected or the input age bound a is strictly smaller than the diameter d of G, the answer is NO. Thus, we always assume in the analysis of MAL that G is a connected graph and  $a \ge d$ , where d is the diameter of the input graph G. For simplicity of the presentation, we denote by K(G,d) the smallest number k for which G, G, G, G is a YES instance for MAL.

**Observation 1.** For every graph G with n vertices and diameter d, we have that  $\kappa(G, d) \le n(n-1)$ .

**Proof.** For every vertex v of G = (V, E), consider a BFS tree  $T_v$  rooted at v, while every edge from a vertex  $u \neq v$  to its parent in  $T_v$  is assigned the time-label dist(v, u), i.e., the length of the shortest path from v to u in G. Note that each of these time-labels is smaller than or equal to the diameter d of G. Clearly, each BFS tree  $T_v$  assigns in total n-1 time-labels to the edges of G, and thus the union of all BFS trees  $T_v$ , where  $v \in V$ , assign in total at most n(n-1) labels to the edges of G.  $\square$ 

The next lemma shows that the upper bound of Observation 1 is asymptotically tight as, for cycle graphs  $C_n$  with diameter d, we have that  $\kappa(C_n, d) = \Theta(n^2)$ .

**Lemma 2.** Let  $C_n$  be a cycle on n vertices, where  $n \neq 4$ , and let d be its diameter. Then

$$\kappa(C_n,d) = \begin{cases} d^2, & \text{when } n = 2d \\ 2d^2 + d, & \text{when } n = 2d + 1. \end{cases}$$

**Proof.** Let  $V(C_n) = \{v_1, v_2, \dots, v_n\}$  be the vertices of  $C_n$ . In the following, if not specified otherwise, all subscripts are considered modulo n. We distinguish two cases, depending on the parity of n.

**Case 1:** n is odd. Let n = 2d + 1. Then, for each vertex  $v_i \in V(C_n)$ , there are exactly two distinct vertices  $v_{i+d}$  and  $v_{i-d}$  at distance d from  $v_i$ . In particular, there exists a unique path of length d from  $v_i$  to  $v_{i+d}$ , and thus the only way that a temporal path (with labels at most d) can exist from  $v_i$  to  $v_{i+d}$  is that the jth edge (for every  $j = 1, \ldots, d$ ) of the unique

path of length d from  $v_i$  to  $v_{i+d}$  contains the label j. Due to symmetry, by just considering every vertex  $v_i$  of  $C_n$ , it follows that every edge of  $C_n$  must contain each of the labels  $1, 2, \ldots, d$ . Therefore  $\kappa(C_n, d) \ge nd = 2d^2 + d$ .

Conversely, in the labeling of  $C_n$ , where every edge contains every label in  $\{1, 2, ..., d\}$ , clearly the age of the temporal graph is d and there exists a temporal path from every vertex to every other vertex. Therefore  $\kappa(C_n, d) \le nd = 2d^2 + d$ , and thus  $\kappa(C_n, d) = 2d^2 + d$  when n = 2d + 1.

**Case 2:** n is **even.** Let n=2d. Then, for each vertex  $v_i \in V(C_n)$ , there is exactly one vertex  $v_{i+d}$  at distance d from  $v_i$ , and exactly two distinct vertices  $v_{i+d-1}$  and  $v_{i-d+1}$  at distance d-1 from  $v_i$ . In particular, there exists a unique path of length d-1 from  $v_i$  to  $v_{i+d-1}$ , and thus the only way that a temporal path (with labels at most d) can exist from  $v_i$  to  $v_{i+d-1}$  is that the jth edge (for every  $j=1,\ldots,d-1$ ) of the unique path of length d-1 from  $v_i$  to  $v_{i+d-1}$  contains the label j or the label j+1.

We will now prove that, without loss of generality, for every two consecutive edges  $v_{i-1}v_i$  and  $v_iv_{i+1}$ , the total number of labels of these two edges is at least d, i.e.,  $|\lambda(v_{i-1}v_i)| + |\lambda(v_iv_{i+1})| \ge d$ . Suppose otherwise that  $|\lambda(v_{i-1}v_i)| + |\lambda(v_iv_{i+1})| \le d - 1$ . Then there exists some  $a \in \{1, 2, ..., d\}$  such that neither of the edges  $v_{i-1}v_i$  and  $v_iv_{i+1}$  contains label a. First, let a = 1. Then any temporal path from  $v_i$  to  $v_{i+d}$  will have to start with label at least 2, and thus cannot arrive at  $v_{i+d}$  by time d, a contradiction. Second, let a = d. Similarly, any temporal path from  $v_{i+d}$  to  $v_i$  will have to arrive at  $v_i$  by time d - 1. However, this is not possible, as the distance between  $v_{i+d}$  and  $v_i$  in  $C_n$  is d, a contradiction.

Now let  $2 \le a \le d-1$ . Then, the only way that a temporal path (with labels at most d) can exist from vertex  $v_{i-a}$  to vertex  $v_{i-a+d-1}$  is that the edges  $v_{i-1}v_i$  and  $v_iv_{i+1}$  contain the label a+1 and the label a+2, respectively, as both these edges cannot contain label a by assumption. Similarly, the only way that a temporal path (with labels at most d) can exist from vertex  $v_{i-a+1}$  to vertex  $v_{i-a+d}$  is that the edge edges  $v_{i-1}v_i$  and  $v_iv_{i+1}$  contain the label a-1 and the label a+1, respectively. By symmetry it follows that edge  $v_iv_{i+1}$  also contains label a-1 (by just considering vertices  $v_{i+a}$  to vertex  $v_{i+a-d+1}$ ). That is, for the two consecutive edges  $v_{i-1}v_i$  and  $v_iv_{i+1}$  we have that

$$a-1, a+1 \in \lambda(\nu_{i-1}\nu_i) \cap \lambda(\nu_i\nu_{i+1}) \tag{1}$$

Summarizing, consider two consecutive edges  $v_{i-1}v_i$  and  $v_iv_{i+1}$ . The union  $\lambda(v_{i-1}v_i) \cup \lambda(v_iv_{i+1})$  of their labels always contains labels 1 and d. The only possibility that this union is missing some label a is that both  $\lambda(v_{i-1}v_i)$  and  $\lambda(v_iv_{i+1})$  contain both labels a-1 and a+1. Furthermore, it follows that it is not possible that two consecutive labels a, a+1 miss from the union  $\lambda(v_{i-1}v_i) \cup \lambda(v_iv_{i+1})$ . Therefore  $|\lambda(v_{i-1}v_i)| + |\lambda(v_iv_{i+1})| \geq d$ . Thus, as there are  $\frac{n}{2}$  disjoint pairs of consecutive edges, it follows that  $\kappa(C_n, d) \geq \frac{n}{2}d = d^2$ .

Conversely, consider the labeling where, for every  $i=1,\ldots,d$ , the edge  $v_{2i-1}v_{2i}$  (resp. the edge  $v_{2i}v_{2i+1}$ ) contains all the odd (resp. all the even) labels within the set  $\{1,2,\ldots,d\}$ . It is straightforward to check that, with this labeling, there exists a temporal path (with maximum label at most d) from every vertex to every other vertex. Therefore  $\kappa(C_n,d) \leq \frac{n}{2}d = d^2$ , and thus  $\kappa(C_n,d) = d^2$ .  $\square$ 

### 2.1. A polynomial-time algorithm for ML

As a first warm-up, we study the problem ML, where no restriction is imposed on the maximum allowed age of the output temporal graph. It is already known by Akrida et al. [2] that any undirected graph can be made temporally connected by adding at most 2n-3 time-labels, while for trees 2n-3 labels are also necessary. Moreover, it was conjectured that every graph needs at least 2n-4 time-labels [2]. Here we prove their conjecture true by proving that, if G contains (resp. does not contain) the cycle G0 n four vertices as a subgraph, then G1 is a YES instance of ML if and only if G1 (resp. G2 in a survey on gossiping see also [24]).

The related problem of achieving temporal connectivity by assigning to every edge of the graph at most one time-label, has been studied by Göbel et al. [21], where the relationship with the gossip problem has also been drawn. Contrary to ML, this problem is NP-hard [21]. That is, the possibility of assigning two or more labels to an edge makes the problem computationally much easier. Indeed, in a  $C_4$ -free graph with n vertices, an optimal solution to ML consists in assigning in total 2n-3 time-labels to the n-1 edges of a spanning tree. In such a solution, one of these n-1 edges receives one time-label, while each of the remaining n-2 edges receives two time-labels. Similarly, when the graph contains a  $C_4$ , it suffices to span the graph with four trees rooted at the vertices of the  $C_4$ , where each of the edges of the  $C_4$  receives one time-label and each edge of the four trees receives two labels. That is, a graph containing a  $C_4$  can be temporally connected using 2n-4 time-labels.

The gossip problem considers a set A of n agents, each possessing a unique secret. Two agents  $x, y \in A$  can communicate by making a phone call, denoted as an unordered pair (x, y). During their conversation, they share all the information they currently know. The objective is to determine a minimum sequence of phone calls that results in all agents knowing all secrets. We focus on a specific variation of the gossip problem where each agent can call only a specific subset of agents from A. This problem can be modeled using a graph G = (V, E), where each agent  $x \in A$  is represented by a vertex  $v_x \in V$  and for every allowed phone call between agents x and y we add an edge  $v_xv_y$  to the set of edges E of G. The goal is to find a minimum sequence of edges in G such that, by following this sequence, all agents end up knowing all the secrets.

The above gossip problem is naturally connected to ML. The only difference between the two problems is that, in gossip protocols, all calls are non-concurrent, while in ML we allow concurrent temporal edges, i.e., two or more edges can appear

at the same time slot t. Therefore, in order to transfer the known results from gossip to ML, it suffices to prove that in ML we can equivalently consider solutions with non-concurrent edges (see Lemma 4).

From the set of agents A and a sequence of calls  $C = c(1), c(2), \ldots, c(m)$  we build a temporal graph  $\mathcal{G}_{\mathcal{C}} = (G, \lambda)$  using the following procedure. For every agent  $x \in A$  we create a vertex  $v_x \in V(G)$  and for every allowed phone call between agents x and y we add an edge  $v_x v_y$  to E(G). We now label edges of G using the following procedure: for every phone call  $c(i) \in \mathcal{C}$  between its two corresponding agents  $x_i, y_i$  we add the label i to the edge  $(v_{x_i} v_{y_i})$  of  $\mathcal{G}_{\mathcal{C}}$ . In the end, the labeling  $\lambda$  is completely determined by the sequence of phone calls.

**Observation 3.** If the sequence  $c(1), c(2), \ldots, c(m)$  of m phone calls results in all agents knowing all secrets, then the above construction produces a temporally connected temporal graph  $\mathcal{G}_{\mathcal{C}} = (G, \lambda)$  with  $|\lambda| = m$ .

Now note that the temporal graph  $\mathcal{G}_{\mathcal{C}}$  produced by the above procedure has the special property that, for every time-label t = 1, 2, ..., m, there exists exactly one edge labeled with t. In the next lemma we prove the reverse statement of Observation 3.

**Lemma 4.** Let  $(G, \lambda)$  be an arbitrary temporally connected temporal graph with  $|\lambda| = m$  time-labels in total. Then there exists a sequence  $c(1), c(2), \ldots, c(m)$  of m phone calls that results in all agents knowing all secrets.

**Proof.** Let  $(G, \lambda)$  be an arbitrary temporally connected temporal graph. W.l.o.g. we may assume that, for every  $t = 1, 2, \ldots, \alpha(G, \lambda)$ , there exists at least one edge e such that  $t \in \lambda(e)$ . Indeed, if such an edge does not exist in  $(G, \lambda)$ , we can replace in  $(G, \lambda)$  every label t' > t by t' - 1, thus obtaining another temporally connected graph with a smaller age.

Now we proceed as follows. Let  $t \in \{1, 2, ..., \alpha(G, \lambda)\}$  be an arbitrary time step within the lifetime of  $(G, \lambda)$ , and let  $E_t$  be the set of edges of G that appear at time t in  $(G, \lambda)$ . Let us denote with  $k_t = |E_t|$ . We now order edges from  $E_t$  in an arbitrary order, so we get  $e_1^t, e_2^t, ..., e_{k_t}^t$ , where  $e_i^t \in E_t$ . We repeat this for all t in the lifetime of  $(G, \lambda)$  and get an ordering  $O_E = E_1, E_2, ..., E_{\alpha(G, \lambda)} = e_1^1, e_2^1, ..., e_{k_1}^1, e_1^2, ..., e_{k_{\alpha(G, \lambda)}}^{\alpha(G, \lambda)}$  of all edges e in G, that receive at least one label in the temporal graph  $(G, \lambda)$ . Note that some edges repeat in this ordering (as one edge can have multiple labels and therefore appears in multiple sets  $E_i$ ). We now create a new labeling  $\lambda'$  of G, where the i-th edge in the ordering  $O_E$  receives the label i. This results in a temporal graph  $(G, \lambda')$ , where each label occurs in exactly one edge. Note that every temporal path in  $(G, \lambda)$  corresponds to a temporal path in  $(G, \lambda')$  with the same sequence of edges, and vice versa.

Finally we create the required sequence of phone calls as follows: for every  $i=1,2,\ldots,m$ , if  $(G,\lambda')$  contains the edge e with time-label i, we add a phone call c(i) between the two endpoints of the edge e. Since both  $(G,\lambda)$  and  $(G,\lambda')$  are temporally connected, it follows that the sequence  $c(1),c(2),\ldots,c(m)$  of calls results in every agent knowing every secret. This completes the proof.  $\Box$ 

Now denote with f(n) the minimum number of calls needed to complete gossiping among a set A of n agents, where only a specific set of pairs of agents  $B \subseteq {A \choose 2}$  are allowed to make a direct call between each other. Let  $G_0 = (A, B)$  be the (static) graph having the agents in A as vertices and the pairs of B as edges. Then it is known by Bumby [9] that, if  $G_0$  contains a  $C_4$  as a subgraph then f(n) = 2n - 4, while otherwise f(n) = 2n - 3. Therefore the next theorem follows by Observation 3 and Lemma 4 and by the results of Bumby [9].

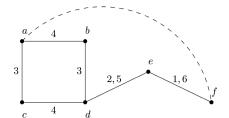
**Theorem 5.** Let G = (V, E) be a connected graph. Then the smallest  $k \in \mathbb{N}$  for which (G, k) is a YES instance of ML is:

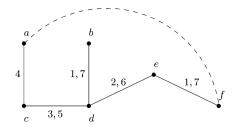
$$k = \begin{cases} 2n - 4, & \text{if G contains } C_4 \text{ as a subgraph,} \\ 2n - 3, & \text{otherwise.} \end{cases}$$

We now present a procedure to obtain labelings that achieve the bounds from Theorem 5, for an example see Fig. 1. Let G be a connected graph, we distinguish two cases, one where G contains no  $C_4$  and the second one where there is at least one  $C_4$  as a subgraph in G.

**Labelings for graphs** G with no  $G_4$ . We start by finding a spanning tree T of G (for example, by using a BFS algorithm). We can now in linear time determine the diameter  $d_T$  of the tree T, and two vertices  $v_s$  and  $v_t$  that are exactly  $d_T$  apart. Let us denote with  $P_d = (v_s = v_0, v_1, v_2, \ldots, v_{d-1}, v_d = v_t)$  the path between vertices  $v_s$  and  $v_t$ . We now label the path  $P_d$  as follows: for all  $i \in \{1, 2, \ldots, d-1\}$  the edge  $e_i = v_{i-1}v_i$  receives the labels i and 2d - i, and the edge  $e_d = v_{d-1}v_t$  receives only the label d. We have now created two temporal paths between  $v_s$  and  $v_t$ , one starting at  $v_s$  at time 1 and finishing at  $v_t$  at time d, and the other starting at  $v_t$  at time d and finishing at  $v_s$  at time d. Clearly all the vertices of  $P_d$  can reach each other.

Let v be a leaf of T that is not in  $P_d$ . We now denote with  $P_v$  the path connecting v to  $P_d$ , more precisely, let  $v_i \in P_d$  be the first vertex of  $P_d$  that is on a unique path from v to  $v_t$  in T. Then  $P_v = (v = u_0, u_1, u_2, \ldots, u_k = v_i)$  for some  $k \ge 1$ . We now label each edge  $f_j = u_{j-1}u_j$  of  $P_v$ , where  $j \in \{1, 2, \ldots, k\}$ , with the labels j and 2d - j. Note that since the diameter of T is d it follows that the distance between v and  $v_t$  is at most d, therefore  $k + i \le d$  (resp.  $k + (d - i) \le d$ ). Thus, there





all other edges of a spanning tree receive two labels.

(a) An example of a labeling that temporally connects a graph (b) An example of a labeling that temporally connects a graph that contains a  $C_4$ , where the  $C_4$  edges receive one label and that does not contain a  $C_4$ , where one edge receives one label and all other edges of a spanning tree receive two labels.

Fig. 1. An example of labeling meeting bounds from Theorem 5 for a graph containing a C4 (Fig. 1a) and a graph without a C4 (Fig. 1b). We mark the edges of a spanning tree or spanning tree with a  $C_4$  with a solid line and all other edges with a dashed line.

exists a temporal path from v to  $v_t$  starting at time 1, reaching vertex  $v_i \in P_v \cap P_d$  at time k, continuing to  $v_t$  with the edge  $v_i v_{i+1}$  at the time i+1 and finishing at time d. Similarly, there is a temporal path from  $v_t$  to v starting at time d, reaching vertex  $v_i$  via the edge  $v_i v_{i+1}$  at time 2d - (i+1), continuing towards v at time 2d - k and finishing at time 2d - 1.

We repeat the above procedure to label all of the remaining edges of T. Afterwards, there is a temporal path from every vertex v to  $v_t$  (arriving at time d) and there is a temporal path from  $v_t$  to all other vertices v (starting at time d). Recall that  $v_t$  is a leaf of T and let  $v_{d-1}$  denote its neighbor. We can construct a temporal walk from a vertex v to another vertex v' as follows. Start at v and move along the temporal path from v to  $v_t$  until  $v_{d-1}$ . The arrival time at  $v_{d-1}$  is strictly smaller than d. Now consider the temporal path from  $v_t$  to v'. This temporal path visits  $v_{d-1}$  and continues from this vertex at a time strictly larger than d. It follows that we can obtain a temporal walk from v to v' through  $v_{d-1}$ .

This procedure assigns exactly one label to edge  $v_d v_{d-1}$ , and exactly two labels to every other edge of T. Therefore, we end up with a labeling  $\lambda$  of G, that uses 2n-3 labels.

**Labelings for graphs G that contain a C<sub>4</sub>.** We first find a  $C_4$  in G, C = (a, b, c, d). Then, we contract C to a single vertex p, i.e., we remove the  $C_4$  from G and add a vertex p that is connected to all of the vertices in G that have at least one neighbor in the removed  $C_4$ , and create a graph  $G_p$ . In  $G_p$  we find a spanning tree  $T_p$  rooted at p. Having determined  $T_p$ , we can now construct the spanning subgraph H of G, that is a tree with a  $C_4$ . We do this as follows; we iterate over edges  $e = (v_i v_j) \in E(T_p)$  and distinguish two cases. First, if  $p \notin e$  then we add e to H, second, if  $p \in e$  (w.l.o.g.  $p = v_i$ ) then we add to H the edge from  $v_i$  to one of the vertices a, b, c, d (we know that at least one such edge exists in G, if there is more than one such edge we arbitrarily chose one).

We have now created a spanning subgraph H of G which is a  $C_4$ , C = (a, b, c, d) together with 4 subtrees, each rooted in a distinct vertex of C. Denote these trees as  $T_a$ ,  $T_b$ ,  $T_c$ ,  $T_d$ . We note that these subtrees are allowed to be formed just by the root. For a vertex  $u \in \{a, b, c, d\}$  we label edges of a tree  $T_u$  by starting at a leaf vertex v in  $T_u$  and travel towards the root u, using the unique path  $P_{v,u}^{l_u}$  between v and u in  $T_u$ , where the first edge of  $P_{v,u}^{l_u}$  (incident to v) receives the label 1, second edge the label 2, etc., up to the last edge (incident to u) that receives the label  $d_v$ , where  $d_v$  is the length of the path  $P_{v,u}^{T_u}$ . We now repeat this procedure for all the leaf vertices in  $T_u$ . At this point, we have assigned at least one label to each edge of  $T_u$ . On edges with more than one label we keep the highest label and discard all others. We end up with a labeling  $\lambda$  of the tree  $T_u$ , where each edge has exactly one label and for each vertex in  $T_u$  there exists a temporal path to the root vertex u. Let us denote with  $d_u$  the value of the highest label we have assigned to any of the edges in  $T_u$ . We repeat this procedure for every  $u \in \{a, b, c, d\}$ . Now, let  $r_H = \max_{u \in \{a, b, c, d\}} \{d_u\}$  be the maximum label we have used on any of the edges of all  $T_u$  (for  $u \in \{a, b, c, d\}$ ) so far. We label the edges of the  $C_4$  as follows:  $\lambda(ab) = \lambda(cd) = r_H + 1$  and  $\lambda(ad) = \lambda(bc) = r_H + 2$ . All of the above results in the existence of a temporal path from each vertex  $v \in V(H)$  to all of the four vertices  $\{a, b, c, d\}$  of the  $C_4$ . Moreover, note that each such temporal path reaches the vertices of the  $C_4$  by the time  $r_h + 2$ . If we now ensure the existence of a temporal path from each vertex  $u \in \{a, b, c, d\}$  of the  $C_4$  to all of the vertices in its corresponding tree  $T_u$ , where the starting time of the temporal path is at least  $r_H + 3$ , then we have successfully constructed the labeling  $\lambda$  that temporally connects all pairs of vertices. To achieve this we do the following: every edge with a label i, that is not a part of a  $C_4$ , gets the second label  $2r_H + 3 - i$ . It is not hard to see that these new labels now ensure the existence of a temporal path from each  $u \in \{a, b, c, d\}$  to every vertex in its corresponding  $T_u$  using a temporal path that starts at time  $r_H + 3$  or later.

Our procedure results in a labeling  $\lambda$  of H that admits a temporal path among all pairs of vertices. The labeling assigns just 1 label to all four edges of the  $C_4$  and exactly 2 labels to all other edges, which achieves the bound of 2n-4 labels in

#### 2.2. A polynomial-time algorithm for directed acyclic graphs

As a second warm-up, we show that the minimization analogues of ML and MAL on directed acyclic graphs (DAGs) are solvable in polynomial time. More specifically, for the minimization analogue of ML we provide an algorithm which, given a DAG G = (V, A) with diameter  $d_G$ , computes a temporal labeling function  $\lambda$  which assigns the smallest possible

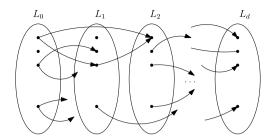


Fig. 2. Example of a canonical layering.

number of time-labels on the arcs of G with the following property: for every two vertices  $u, v \in V$ , there exists a directed temporal path from u to v in  $(G, \lambda)$  if and only if there exists a directed path from u to v in G. Moreover, the age  $\alpha(G, \lambda)$  of the resulting temporal graph is *equal* to  $d_G$ . Therefore, this immediately implies a polynomial-time algorithm for the minimization analogue of MAL on DAGs. We want to point out that these results contrast the APX-hardness for the minimization analogue of MAL on general directed graphs, proven in [33], while the more relaxed version of ML remains still open. For notation uniformity, we call these minimization problems  $\mathrm{ML}_{directed}$  and  $\mathrm{MAL}_{directed}$ , respectively. First we define a *canonical layering* of a DAG, which is useful for our algorithm.

**Definition 3.** Let G = (V, A) be a DAG with n vertices, m arcs, and diameter d. A partition  $L_0, L_1, L_2, \ldots, L_d$  of V into d+1 sets is a *canonical layering* of G if, for every  $0 \le i \le d$ , the set  $L_i$  contains all the source vertices in the induced subgraph  $G_i := G[\{L_i, L_{i+1}, \ldots, L_d\}]$ .

An example of a canonical layering of a DAG G is illustrated in Fig. 2.

**Lemma 6.** Let G = (V, E) be a DAG with n vertices and m arcs. We can produce the canonical layering of G in O(n+m) time.

**Proof.** First we initialize an auxiliary vertex subset  $S = \emptyset$  and a counter  $s_v = 0$  for every vertex v. We start by computing the vertices of  $L_0$  in O(n+m) time by just visiting all vertices and arcs of G;  $L_0$  contains all vertices u such that  $N^-(u) = \emptyset$ . Now, for every  $i \ge 0$  we proceed as follows. For every arc (u, v), where  $u \in L_i$ , we add v to S and we increase the counter  $s_v$  by 1. Then we set  $L_{i+1} = \{v \in S : s_v = |N^-(v)|\}$ . Before we continue to the next iteration i+1, we reset the set S to be  $\emptyset$ , and we iterate until we reach all vertices of S, i.e., until we add every vertex S0 to one of the sets S1.

It is easy to check that the above procedure is correct, as at every iteration i+1 (where  $i \ge 0$ ) we include to  $L_i$  all vertices v which have zero in-degree in the graph induced by the vertices in  $V \setminus \bigcup_{k=1}^{i} L_k$ . Furthermore, the running time is clearly O(n+m) as we visit each vertex and arc a constant number of times.  $\square$ 

We use the canonical layering to prove the following result.

**Theorem 7.** Let G = (V, E) be a DAG with n vertices and m arcs. Then  $\mathsf{ML}_{directed}(G)$  and  $\mathsf{MAL}_{directed}(G)$  can be both computed in O(n(n+m)) time.

**Proof.** For the purposes of simplicity of the proof, we denote by  $\kappa(G)$  the optimum value of  $\mathrm{ML}_{directed}$  with the DAG G as its input. First we calculate the canonical layering  $L_0, L_1, \ldots, L_d$  of G in O(n+m) time by Lemma 6. For simplicity of the presentation, denote by  $G_v$  the induced subgraph of G that contains v and all vertices that are reachable by v in G with a directed path. Let  $d_v$  be the diameter of  $G_v$ ; note that  $d_v$  is the length of the longest shortest directed path in G that starts at v. For every vertex  $u \in V$ , we define the set  $L_u^0 = \{u\}$  and we initialize the set  $S_u = N^+(u)$ . Then, similarly to the proof of Lemma 6, we iterate over all vertices  $v \in S_u = N^+(u)$  and over all vertices  $w \in N^+(v)$ . Whenever we encounter a vertex  $w \in N^+(v) \cap N^+(u)$ , we remove w from  $S_u$ . At the end of this procedure, the set  $S_u$  contains exactly those vertices  $v \in N^+(u)$ , for which there is no directed path of length two or more from u to v in G. The above procedure can be completed in O(n(n+m)) time, as for every vertex u, we iterate at most over all arcs in G a constant number of times.

Now we define the labeling  $\lambda$  of G as follows: Every arc  $(u,v) \in A$ , where  $u \in L_i$ ,  $v \in L_j$ , and  $v \in S_u$ , gets the label  $\lambda((u,v)) = j$ . Note here that  $1 \le \lambda((u,v)) \le d$  for every arc of G, and thus the age  $\alpha(G,\lambda)$  of the resulting temporal graph is equal to the diameter d of G. We will prove that  $|\lambda| = \kappa(G)$ . To prove that  $|\lambda| \le \kappa(G)$ , it suffices to show that every label of  $\lambda$  must participate in every temporal labeling of G which preserves temporal reachability. In fact, this is true as the only arcs of G, which have a label in  $\lambda$ , are those arcs (u,v) such that there is no other directed path from u to v. That is, in order to preserve temporal reachability, we need to assign at least one label to all these arcs.

Conversely, to prove that  $|\lambda| \ge \kappa(G)$ , it suffices to show that  $\lambda$  preserves all temporal reachabilities. For this observe first that every directed path P = (a, ..., b) in G can be transformed to a directed path P' = (a, ..., b) such that, for every arc (u, v) in P', there is no other directed path from u to v in G apart from the arc (u, v) (i.e., there is no "shortcut" from u to

v in G). Therefore, since every arc in P' is assigned a label in  $\lambda$  and these labels are increasing along P', it follows that  $\lambda$  preserves all temporal reachabilities, and thus  $|\lambda| \ge \kappa(G)$ . Summarizing,  $|\lambda| = \kappa(G)$  and the labeling  $\lambda$  can be computed in O(n(n+m)) time.

Finally, since  $\alpha(G, \lambda) = d$ , the obtained optimum labeling for ML is also an optimum labeling for MAL (provided that the upper bound a in the input of MAL is at least d).  $\square$ 

#### 3. MAL is NP-complete

In this section we prove that it is NP-hard to determine the number of labels in an optimal labeling of a static, undirected graph G, where the age, i.e., the maximum label used, is equal to the diameter d of the input graph. It is worth noting here that, for any  $x \ge 1$ , the complexity of MAL remains open in the case where the age is allowed to be at most d + x.

To prove the NP-hardness we provide a reduction from the problem Monotone Max XOR(3) (or MonMaxXOR(3) for short). This is a special case of the classical Boolean satisfiability problem, where the input formula  $\phi$  consists of the conjunction of *monotone* XOR clauses of the form  $(x_i \oplus x_j)$ , i.e., variables  $x_i, x_j$  are non-negated. If each variable appears in exactly r clauses, then  $\phi$  is called a *monotone* Max XOR(r) formula. A clause  $(x_i \oplus x_j)$  is XOR-satisfied (or simply satisfied) if and only if  $x_i \neq x_j$ . In Monotone Max XOR(r) we are trying to compute a truth assignment  $\tau$  of  $\phi$  which satisfies the greatest possible number of clauses.

MAX-CUT on cubic graphs reduces to MonMaxXOR(3) using the following reduction. Given a cubic graph G for each vertex  $v \in V(G)$  create a variable  $x_v$  in the MonMaxXOR(3) formula  $\phi_G$ . For every edge  $uv \in E(G)$ , add the clause  $(x_v \oplus x_u)$  to  $\phi_G$ . It is easy to see that computing a maximum cut in G (i.e., a partition of V(G) into two sets A and  $\overline{A}$  such that the number  $|\{uv \in E(G) : u \in A, v \in \overline{A}\}|$  of edges between A and  $\overline{A}$  is maximized), is equivalent with computing a maximum number of satisfied clauses in  $\phi_G$ . Since Max-Cut is known to be NP-hard even in cubic graphs [5], we conclude the following.

#### **Theorem 8.** MonMaxXOR(3) is NP-hard.

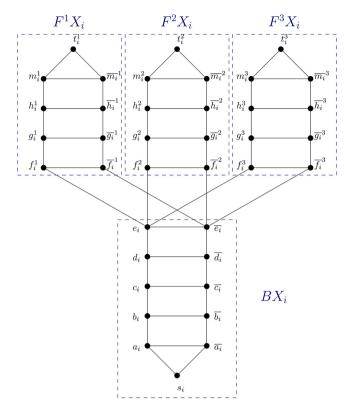
We now describe our reduction from MonMaxXOR(3) to the problem Minimum Aged Labeling (MAL), where the input static graph G is undirected and the desired age of the output temporal graph is the diameter d of G. Let  $\phi$  be a monotone Max XOR(3) formula with n variables  $x_1, x_2, \ldots, x_n$  and m clauses  $C_1, C_2, \ldots, C_m$ . Note that  $m = \frac{3}{2}n$ , since each variable appears in exactly 3 clauses. From  $\phi$  we construct a static undirected graph  $G_{\phi}$  with diameter 10, and prove that there exists a truth assignment  $\tau$  which satisfies at least k clauses in  $\phi$ , if and only if there exists a labeling  $\lambda_{\phi}$  of  $G_{\phi}$ , with  $|\lambda_{\phi}| \leq 7n^2 + 49n - 8k$  labels, where the maximum used label is 10.

High-level construction For each variable  $x_i$ ,  $1 \le i \le n$ , we construct a variable gadget  $X_i$  that consists of a "starting" vertex  $s_i$  and three "ending" vertices  $t_i^\ell$  (for  $\ell \in \{1,2,3\}$ ); these ending vertices correspond to the appearances of  $x_i$  in three clauses of  $\phi$ . In an optimum labeling  $\lambda_{\phi}$ , in each variable gadget there are exactly two labelings that temporally connect starting and ending vertices, which corresponds to the TRUE or FALSE truth assignment of the variable in the input formula  $\phi$ . For every clause  $(x_i \oplus x_j)$  we identify corresponding ending vertices of  $X_i$  and  $X_j$  (as well as some other auxiliary vertices and edges). Whenever  $(x_i \oplus x_j)$  is satisfied by a truth assignment of  $\phi$ , the labels of the common edges of  $X_i$  and  $X_j$  in an optimum labeling coincide (thus using few labels); otherwise we need additional labels for the common edges of  $X_i$  and  $X_i$ .

Detailed construction of  $G_{\phi}$  For each variable  $x_i$  from  $\phi$  we create a variable gadget  $X_i$  (for an illustration see Fig. 3), that consists of a base  $BX_i$  on 11 vertices,  $BX_i = \{s_i, a_i, b_i, c_i, d_i, e_i, \overline{a_i}, \overline{b_i}, \overline{c_i}, \overline{d_i}, \overline{e_i}\}$ , and three forks  $F^1X_i$ ,  $F^2X_i$ ,  $F^3X_i$ , each on 9 vertices,  $F^{\ell}X_i = \{t_i^{\ell}, f_i^{\ell}, g_i^{\ell}, h_i^{\ell}, m_i^{\ell}, \overline{f_i^{\ell}}, \overline{g_i^{\ell}}, \overline{h_i^{\ell}}, \overline{m_i^{\ell}}\}$ , where  $\ell \in \{1, 2, 3\}$ . Vertices in the base  $BX_i$  are connected in the following way: there are two paths of length 5:  $s_i a_i b_i c_i d_i e_i$  and  $s_i \overline{a_i} \overline{b_i} \overline{c_i} \overline{d_i} \overline{e_i}$ , and 5 extra edges of form  $y_i \overline{y_i}$ , where  $y \in \{a, b, c, d, e\}$ . Vertices in each fork  $F^{\ell}X_i$  (where  $\ell \in \{1, 2, 3\}$ ) are connected in the following way: there are two paths of length 4:  $t_i^{\ell} m_i^{\ell} h_i^{\ell} g_i^{\ell} f_i^{\ell}$  and  $t_i^{\ell} \overline{m_i^{\ell}} \overline{h_i^{\ell}} \overline{g_i^{\ell}} \overline{f_i^{\ell}}$ , and 4 extra edges of form  $y_i \overline{y_i^{\ell}}$ , where  $y \in \{m, h, g, f\}$ . The base  $BX_i$  of the variable gadget  $X_i$  is connected to each of the three forks  $F^{\ell}X_i$  via two edges  $e_i f_i^{\ell}$  and  $\overline{e_i} f_i^{\ell}$ , where  $\ell \in \{1, 2, 3\}$ .

For an easier analysis we fix the following notation. Vertex  $s_i \in BX_i$  is called *starting vertex* of  $X_i$ , vertices  $t_i^\ell$  ( $\ell \in \{1, 2, 3\}$ ) are called *ending vertices* of  $X_i$ . Vertices  $a_i, b_i, c_i, d_i, e_i, f_i^\ell, g_i^\ell, h_i^\ell, m_i^\ell$  (resp.  $\overline{a_i}, \overline{b_i}, \dots \overline{m_i}^\ell$ ) are called the left (resp. the right) vertices of  $X_i$ . A path connecting  $s_i, t_i^\ell$  that passes only through the left (resp. the right) vertices is called the *left* (resp. *right*)  $s_i, t_i^\ell$ -path. The left (resp. right)  $s_i, t_i^\ell$ -path is a disjoint union of the left (resp. right) path on vertices of the base  $BX_i$  of  $X_i$ , an edge of form  $e_i f_i^\ell$  (resp.  $\overline{e_i} \overline{f_i}^\ell$ ) called the left (resp. right) *bridge edge* and the left (resp. right) path on vertices of the  $\ell$ -th fork  $\ell$ - $\ell$  (resp.  $\ell$ - $\ell$ ), where  $\ell$ - $\ell$  (resp.  $\ell$ - $\ell$ ),  $\ell$ 0 (resp.  $\ell$ 0), are called *connecting edges*.

Connecting variable gadgets. There are two ways in which we connect two variable gadgets, depending on whether they appear in the same clause in  $\phi$  or not.



**Fig. 3.** An example of a variable gadget  $X_i$  in  $G_{\phi}$ , corresponding to the variable  $x_i$  from  $\phi$ .

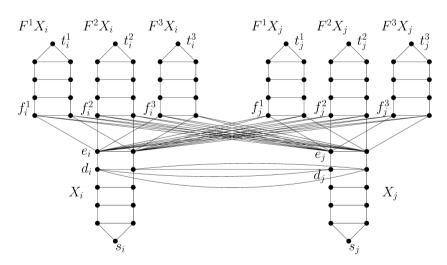


Fig. 4. An example of two non-intersecting variable gadgets and inter-variable edges among them.

- 1. Two variables  $x_i, x_j$  do not appear in any clause together (for an illustration see Fig. 4). In this case we add the following edges between the variable gadgets  $X_i$  and  $X_j$ :
  - from  $e_i$  (resp.  $\overline{e_i}$ ) to  $f_j^{\ell'}$  and  $\overline{f_j}^{\ell'}$ , where  $\ell' \in \{1, 2, 3\}$ , from  $e_j$  (resp.  $\overline{e_j}$ ) to  $f_i^{\ell}$  and  $\overline{f_i}^{\ell}$ , where  $\ell \in \{1, 2, 3\}$ , from  $d_i$  (resp.  $\overline{d_i}$ ) to  $d_j$  and  $\overline{d_j}$ .

We call these edges the inter-variable edges.

2. Two variables appear in a clause together (for an illustration see Fig. 5). Let  $C = (x_i \oplus x_j)$  be a clause of  $\phi$ , that contains the r-th appearance of the variable  $x_i$  and r'-th appearance of the variable  $x_j$ . In this case we identify the r-th fork  $F^{r}X_{i}$  of  $X_{i}$  with the r'-th fork  $F^{r'}X_{j}$  of  $X_{j}$  in the following way:

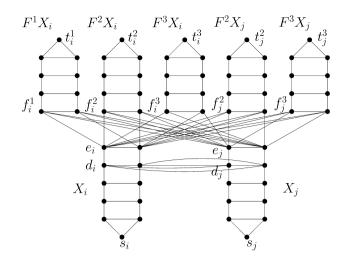


Fig. 5. An example of two intersecting variable gadgets  $X_i, X_j$  corresponding to variables  $x_i, x_j$ , that appear together in some clause in  $\phi$ , where it is the third appearance of  $x_i$  and the first appearance of  $x_i$ .

- $t_i^r = t_i^{r'}$ ,

•  $\{f_i^r, g_i^r, h_i^r, m_i^r\} = \{\overline{f_j}^{r'}, \overline{g_j}^{r'}, \overline{h_j}^{r'}, \overline{m_j}^{r'}\}$  respectively, and •  $\{\overline{f_i}^r, \overline{g_i}^r, \overline{h_i}^r, \overline{m_i}^r\} = \{f_j^{r'}, g_j^{r'}, h_j^{r'}, m_j^{r'}\}$  respectively. Besides that we add the following edges between the variable gadgets  $X_i$  and  $X_j$ :

- from  $e_i$  (resp.  $\overline{e_i}$ ) to  $f_i^{\ell'}$  and  $\overline{f_j}^{\ell'}$ , where  $\ell' \in \{1, 2, 3\} \setminus \{r'\}$ ,
- from  $e_j$  (resp.  $\overline{e_j}$ ) to  $f_i^{\ell}$  and  $\overline{f_i}^{\ell}$ , where  $\ell \in \{1, 2, 3\} \setminus \{r\}$ , from  $d_i$  (resp.  $\overline{d_i}$ ) to  $d_j$  and  $\overline{d_j}$ .

This finishes the construction of  $G_{\phi}$ .

**Remark 1.** In our construction of  $G_{\phi}$ , the three "forks"  $F^1X_i$ ,  $F^2X_i$ ,  $F^3X_i$  of a variable gadget  $X_i$  (see Figs. 3, 4, and 5) can be also interpreted as "clause gadgets", in the following sense. Each fork in the construction corresponds to exactly two variables, say  $x_i$  and  $x_j$ , where the formula  $\phi$  contains the clause  $(x_i \oplus x_j)$ . In the construction, this fork appears both as  $F_i^h$ and as  $F_i^{\ell}$ , for some  $1 \le h, \ell \le 3$ , which is essentially the intersection of the two variable gadgets  $X_i$  and  $X_i$ .

Before continuing with the reduction, we prove the following structural property of  $G_{\phi}$ .

## **Lemma 9.** The diameter of $G_{\phi}$ is 10.

**Proof.** We prove this in two steps. First we show that the diameter of any variable gadget is 10 and then show that there exists a path of length at most 10 between any two vertices from two different variable gadgets, which proves the desired bound.

Let us start with fixing a variable gadget  $X_i$ . A path from the starting vertex  $s_i$  to any ending vertex  $t_i^{\ell}$  ( $\ell \in \{1, 2, 3\}$ ) has to go through at least one of the vertices from each of the following sets  $\{a_i, \overline{a_i}\}, \{b_i, \overline{b_i}\}, \{c_i, \overline{c_i}\}, \{d_i, \overline{d_i}\}, \{e_i, \overline{e_i}\}, \{f_i^{\ell}, \overline{f_i}^{\ell}\}, \{f_i$  $\{g_i^\ell, \overline{g_i}^\ell\}, \{h_i^\ell, \overline{h_i}^\ell\}, \{m_i^\ell, \overline{m_i}^\ell\},$  before reaching the ending vertex. The shortest  $s_i, t_i^\ell$  path will go through exactly one vertex from each of the above sets, therefore it is of length 10. A path between any two ending vertices  $t_i^{\ell_1}, t_i^{\ell_2}$  (where  $\ell_1, \ell_2 \in \{1, 2, 3\}$  and  $\ell_1 \neq \ell_2$ ), has to go through at least one of the vertices from each of the following sets  $\{m_i^{\ell_1}, \overline{m_i}^{\ell_1}\}$ ,  $\{m_i^{\ell_2},\overline{m_i}^{\ell_2}\},\{h_i^{\ell_1},\overline{h_i}^{\ell_1}\},\{h_i^{\ell_2},\overline{h_i}^{\ell_2}\},\{g_i^{\ell_1},\overline{g_i}^{\ell_1}\},\{g_i^{\ell_2},\overline{g_i}^{\ell_2}\},\{f_i^{\ell_1},\overline{f_i}^{\ell_1}\},\{f_i^{\ell_2},\overline{f_i}^{\ell_2}\},\{e_i,\overline{e_i}\}.$  Similarly as before, the shortest path uses exactly one vertex from each set and is of size 10. It is not hard to see that the distance between any other vertex  $v \in X_i \setminus \{s_i, t_i^{\ell}\}$  (where  $\ell \in \{1, 2, 3\}$ ) and the starting vertex or one of the ending vertices is at most 9, as vertex v lies on one of the shortest  $(s_i, t_i^\ell)$  or  $(t_i^{\ell_1}, t_i^{\ell_2})$  paths (where  $\ell_1, \ell_2 \in \{1, 2, 3\}$  and  $\ell_1 \neq \ell_2$ ), but it is not an endpoint of it. By the similar reasoning there exists a path between any two vertices  $u, v \in X_i \setminus \{s_i, t_i^\ell\}$  (where  $\ell \in \{1, 2, 3\}$ ), of distance at most 9. Therefore, the diameter of  $X_i$  is 10.

Now we want to show that the distance between any two vertices from different variable gadgets is at most 10. Let us start with the case where two variable gadgets  $X_i$  and  $X_j$  share no fork (i.e.,  $x_i$  and  $x_j$  do not appear in the same

clause of  $\phi$ ). A path between  $s_i$  and  $t_j^\ell$  (for  $\ell \in \{1,2,3\}$ ) travels through at least one of the vertices from the following sets  $\{a_i,\overline{a_i}\},\{b_i,\overline{b_i}\},\dots,\{e_i,\overline{e_i}\},\{f_j^\ell,\overline{f_j}^\ell\},\{g_j^\ell,\overline{g_j}^\ell\},\dots,\{m_j^\ell,\overline{m_j}^\ell\}$ . The shortest path goes through exactly one vertex in each of the sets, therefore it is of length 10. From this it also follows that there exists a path between any base vertex  $v \in BX_i$  and fork vertex  $u \in FX_j$  of length at most 10. Next, observe a path between  $s_i$  and  $s_j$  that goes through at least one of the vertices from each of the following sets  $\{a_i,\overline{a_i}\},\{b_i,\overline{b_i}\},\{c_i,\overline{c_i}\},\{d_i,\overline{d_i}\},\{d_j,\overline{d_j}\},\{c_j,\overline{c_j}\},\{b_j,\overline{b_j}\},\{a_j,\overline{a_j}\}$ . Again, the shortest path will use exactly one vertex in each set and is of distance 9. Therefore, all of the a,b,c,d vertices from  $X_i$  and  $X_j$  are at distance at most 9 from each other. Since the path  $(e_i,f_j^1,e_j)$  is of length 2 and  $(e_i,d_i,d_j,c_j,b_j,a_j,s_j)$  is of length 6 it follows that  $e_i$  is at distance at most 3 from  $e_j$  and 6 from  $s_j$ . Therefore, all of the vertices from  $BX_i$  and  $BX_j$  are at distance at most 9 from each other. Lastly, a path between  $t_i^{\ell_1}$  and  $t_j^{\ell_2}$  (where  $\ell_1,\ell_2\in\{1,2,3\}$ ) travels through at least one of the vertices from the following sets  $\{m_i^{\ell_1},\overline{m_i^{\ell_1}}\},\{m_i^{\ell_1},\overline{m_i^{\ell_1}}\},\{g_i^{\ell_1},\overline{g_i^{\ell_1}},\overline{f_i^{\ell_1}}\},\{e_i,\overline{e_i}\},\{f_j^{\ell_2},\overline{f_j^{\ell_2}}\},\{g_j^{\ell_2},\overline{g_j^{\ell_2}}\},\{h_j^{\ell_2},\overline{h_j^{\ell_2}}\},\{m_j^{\ell_2},\overline{m_j^{\ell_2}}\}$ . Since the shortest path visits exactly one vertex from each set, it is of length 10. Similarly as before, it follows that there is a path between any two vertices  $u \in F^{\ell_1}X_i$  and  $v \in F^{\ell_2}X_j$  (where  $\ell_1,\ell_2 \in \{1,2,3\}$ ) of distance at most 10. Therefore, we get that the diameter of a subgraph of  $G_{\phi}$  that contains any two variable gadgets that do not share a fork is 10. In the case when two variable gadgets  $X_i$  and  $X_j$  share a fork, it is not hard to see that the shortest path among any two vertices  $u \in X_i$ 

All together it follows that the distance among any two vertices in  $G_{\phi}$  is at most 10.  $\Box$ 

In the following, let  $OPT_{MONMaxXOR(3)}(\phi)$  denote the size of an optimal solution for MonMaxXOR(3) on instance  $\phi$ , and let  $OPT_{MAL}(G_{\phi}, 10)$  denote the size of an optimum solution for MAL on instance  $(G_{\phi}, 10)$ .

**Lemma 10.** If  $OPT_{MONMaxXOR(3)}(\phi) \ge k$  then  $OPT_{MAL}(G_{\phi}, 10) \le 7n^2 + 49n - 8k$ , where n is the number of variables in the formula  $\phi$ .

**Proof.** Let  $\tau$  be an optimum truth assignment of  $\phi$ , i.e., a truth assignment that satisfies at least k clauses of  $\phi$ . We will prove that there exists a temporal labeling  $\lambda_{\phi}$  of  $G_{\phi}$  which uses  $|\lambda_{\phi}| \leq 7n^2 + 49n - 8k$  labels, such that  $(G_{\phi}, \lambda_{\phi})$  is temporally connected and  $\alpha(G_{\phi}, \lambda_{\phi}) = 10$ . Recall that since  $\phi$  is an instance of MonMaxXOR(3) with n variables it has  $m = \frac{3}{2}n$  clauses. We build the labeling  $\lambda_{\phi}$  using the following rules. For an illustration see Fig. 6.

- 1. If a variable  $x_i$  from  $\phi$  is set to TRUE by the truth assignment  $\tau$ , we label the edges in  $X_i$  in the following way:
  - all three left  $(s_i, t_i^{\ell})$ -paths, for all  $\ell \in \{1, 2, 3\}$ , get the labels  $1, 2, 3, \ldots, 10$ , one on each edge,
  - similarly, all left  $(t_i^{\ell}, s_i)$ -paths, get the labels  $1, 2, 3, \ldots, 10$ , one on each edge,
  - all connecting edges (i.e., edges of form  $y_i \overline{y_i}$ , where  $y \in \{a, b, c, d, e, f^{\ell}, g^{\ell}, h^{\ell}, m^{\ell}\}$ ) get the labels 1 and 10. If a variable  $x_i$  from  $\phi$  is set to FALSE by the truth assignment  $\tau$ , we label the edges in  $X_i$  in the following way:
  - all three right  $(s_i, t_i^{\ell})$ -paths, for all  $\ell \in \{1, 2, 3\}$ , get the labels  $1, 2, 3, \ldots, 10$ , one on each edge,
  - similarly, all right  $(t_i^{\ell}, s_i)$ -paths, get the labels  $1, 2, 3, \ldots, 10$ , one on each edge,
  - all connecting edges get the labels 1 and 10.

Labeling  $\lambda_{\phi}$  uses 10 labels on the left (resp. right) path of the base  $BX_i$ , 10 labels on the left (resp. right) path of each fork  $F^{\ell}X_i$ , where  $\ell \in \{1, 2, 3\}$  and  $10 + 3 \cdot 8$  labels on the connecting edges. All in total  $\lambda_{\phi}$  uses 74 labels on the variable gadget  $X_i$ .

We now need to prove that there exists a temporal path among any two vertices in  $X_i$ . Suppose  $x_i$  is set to True in the truth assignment  $\tau$  of  $\phi$  (the case of  $x_i$  being FALSE is analogous). By the construction of  $\lambda_{\phi}$ , there are temporal paths from  $s_i$  to any of the  $t_i^\ell$ , where  $\ell \in \{1,2,3\}$ , and vice versa. Labeling  $\lambda_\phi$  of  $G_\phi$  gives rise to the following temporal paths. There is a temporal path from the starting vertex  $s_i$  to the ending vertex  $t_i^{\ell}$ , where  $\ell \in \{1, 2, 3\}$ , which uses the left path of  $X_i$ , and labels 1, 2, ..., 10. Similarly, it holds for the temporal  $(t_i^{\ell}, s_i)$ -path. The temporal path connecting two ending vertices  $t_i^{\ell_1}, t_i^{\ell_2}$  (where  $\ell_1, \ell_2 \in \{1, 2, 3\}$  and  $\ell_1 \neq \ell_2$ ), uses first the left path of the fork  $F^{\ell_1}X_i$ , with labels 1 to 5, to reach  $e_i$ , and then continues on the left path of the fork  $F^{\ell_2}X_i$  using labels 6 to 10. Since the temporal paths among starting and ending vertices use the left path of the gadget  $X_i$  it follows that all vertices on the left path reach all starting and ending vertices, and consequently, they also reach each other. Any remaining vertex, i.e., a vertex on the right path of the gadget  $X_i$ , can reach the starting vertex using first their corresponding connecting edge at time 1, and then the remaining part of the temporal path from  $t_i^{\ell}$  (for  $\ell \in \{1, 2, 3\}$ ) to  $s_i$ . Similarly, it holds for the temporal paths towards all of the ending vertices. In the case of temporal paths from  $s_i$  (or  $t_i^{\ell}$ ) to the vertices on the right side of  $X_i$ , the temporal paths start with the edges of the left path of  $X_i$  at time 1 and finish using the corresponding connecting edge at time 10. Lastly, temporal paths among two vertices from the right path of  $X_i$  use as a first and last edge the corresponding connecting edge at time 1 and 10 respectively, and a part of the  $(s_i, t_i^{\ell})$  or  $(t_i^{\ell}, s_i)$ -temporal path. This proves that the labeling  $\lambda_{\phi}$  of  $X_i$  admits a temporal path among any two vertices in  $X_i$ .

- 2. If two variable gadgets  $X_i$  and  $X_j$  do not share a fork, i.e., variables  $x_i$  and  $x_j$  are not in the same clause in  $\phi$ , and are both set to TRUE by  $\tau$ , then we label the inter-variable edges as follows:
  - the edge  $d_i d_j$ , connecting the left path of  $BX_i$  with the left path of  $BX_j$ , gets labels 5 and 6,

- three edges of the form  $e_i f_j^{\ell'}$  ( $\ell' \in \{1, 2, 3\}$ ) that connect the left path of  $BX_i$  to the left paths of  $F^{\ell'}X_j$  get labels 5 and 6.
- three edges of the form  $e_j f_i^{\ell}$  ( $\ell \in \{1, 2, 3\}$ ) that connect the left path of  $BX_j$  to the left paths of  $F^{\ell}X_i$  get labels 5 and 6.

We have assigned 14 labels to 7 inter-variable edges that connect both variable gadgets, while the number of labels assigned to each variable gadget remains the same. Note that the other three combinations  $(x_i, x_j)$  are both False, one of  $x_i, x_j$  is True and the other False) give rise to the labeling  $\lambda_{\phi}$  that uses the same number of labels on both variable gadgets and inter-variable edges, where the labeled inter-variable edges are chosen appropriately. For an example see Fig. 6a.

Since labeling inter-variable edges do not change the labeling on each variable gadget, we know that there is still a temporal path among any two vertices from the same variable gadget. We need to prove now that there is a temporal path among any two vertices from  $X_i$  and  $X_j$ . First observe that there is a unique temporal path from  $s_i$  to  $t_i^{\ell}$  (for  $\ell \in \{1, 2, 3\}$ ), that first uses the left path of the base of  $X_i$  with labels 1, 2, 3, 4, 5, the inter-variable edge  $e_i f_i^{\ell}$  with label 6 and continues to  $t_i^{\ell}$  using the left path of the fork  $F_i^{\ell}$  with labels 7, 8, 9, 10. The reverse  $(t_i^{\ell}, s_i)$ -temporal path uses the same edges with labels  $1, 2, \ldots, 10$ , as defined by  $\lambda_{\phi}$ . From the above it follows that there exists a temporal path from any vertex in the base of  $BX_i$  to any vertex in a fork  $F_i^{\ell}$  and vice versa (note, if any of the starting/ending vertices is not on a left path of  $X_i$  or  $X_j$  we use corresponding connecting edges at time 1 or 10). Next, we show that there is a temporal path between two ending vertices  $t_i^{\ell_1} \in X_i$  and  $t_j^{\ell_2} \in X_j$  (where  $\ell_1, \ell_2 \in \{1, 2, 3\}$ ). More specifically, the  $(t_i^{\ell_1}, t_i^{\ell_2})$ -temporal path first uses the left side of the fork  $F_i^{\ell_1}$  with labels 1, 2, 3, 4, 5 to reach the vertex  $e_i \in X_i$  and then uses the inter-variable edge  $e_i f_i^{\ell_2}$  at time 6 and continues on the left side of the fork  $F_i^{\ell_2}$  with labels 7, 8, 9, 10 to reach  $t_i^{\ell_2}$ . Thus it holds that any vertex in any of the forks of  $X_i$  can reach any vertex in any of the forks of  $X_j$ . Note that the last temporal path proves also that  $e_i \in X_i$  reaches all of the vertices in all of the forks of  $X_j$  (and vice versa). Let us now show that  $e_i$  reaches also all the vertices in the base of  $X_i$  (and vice versa). First, the  $(e_i, e_j)$ -temporal path is of length 2, starts with the inter-variable edge  $e_i f_i^{\ell_2}$  at time 5 and finishes with the edge  $f_i^{\ell_2} e_j$  at time 6. Second,  $e_i$ reaches vertex  $s_i$  using the temporal path that travels through vertices  $e_i, d_i, d_j, c_j b_j, a_j, s_j$  with labels 5, 6, 7, 8, 9, 10 on the respective edges. Conversely, the  $(s_i, e_i)$ -temporal path travels through the same vertices  $s_i, a_i, b_i, c_i, d_i, d_i, e_i$ with labels 1, 2, 3, 4, 5, 6 on the respective edges. From the above three temporal paths it follows that  $e_i$  in fact does temporally reach all of the vertices in the base of  $X_i$  and vice versa. Lastly, we want to prove that all of the remaining base vertices of  $X_i$  (i.e. vertices of form a, b, c, d) reach all of the remaining base vertices in  $X_i$ . To do so we just have to provide a temporal path from  $s_i$  to  $s_j$ . This temporal path travels through the vertices  $s_i$ ,  $a_i$ ,  $b_i$ ,  $c_i$ ,  $d_i$ ,  $d_j$ ,  $c_j$ ,  $b_j$ ,  $a_j$ ,  $s_j$ using labels 1, 2, 3, 4, 5, 7, 8, 9, 10 on the respective edges. All of the above proves that there exists a temporal path among any two vertices in  $X_i$  and  $X_j$ , when  $X_i$  and  $X_j$  share no fork.

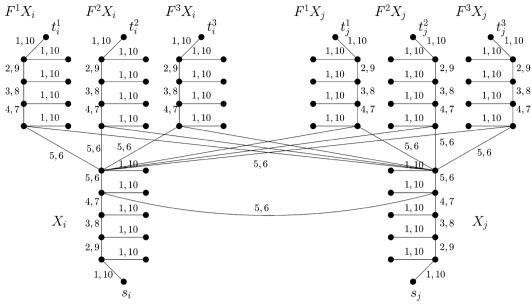
- 3. If two variable gadgets  $X_i$  and  $X_j$  share a fork, i.e., variables  $x_i$  and  $x_j$  are in the same clause, are both set to TRUE and  $F^rX_i = F^{r'}X_j$ , then we label the following inter-variable edges:
  - the edge  $d_id_j$  connecting the left path of  $BX_i$  and  $BX_j$  gets labels 5 and 6,
  - two edges of the form  $e_i f_j^{\ell'}$  ( $\ell' \in \{1, 2, 3\} \setminus \{r'\}$ ) that connect the left path of  $BX_i$  to the left paths of  $F^{\ell'}X_j$  get labels 5 and 6.
  - two edges of the form  $e_j f_i^{\ell}$  ( $\ell \in \{1, 2, 3\} \setminus \{r\}$ ) that connect the left path of  $BX_j$  to the left paths of  $F^{\ell}X_i$  get labels 5

We have assigned 10 labels to 5 inter-variable edges that connect both variable gadgets. Note that the three other combinations  $(x_i, x_j)$  are both FALSE, one of  $x_i, x_j$  is TRUE and the other FALSE) give rise to the labeling  $\lambda_{\phi}$  that uses the same number of labels on inter-variable edges, where the labeled edges are chosen accordingly to the truth values of  $x_i$  and  $x_j$ . The only difference is in the labeling of the shared fork  $F^r X_i = F^{r'} X_j$ . There are two possibilities, one when the truth value of  $x_i$  and  $x_j$  is the same and one when it is different, i.e.,  $x_i = x_j$  or  $x_i \neq x_j$ .

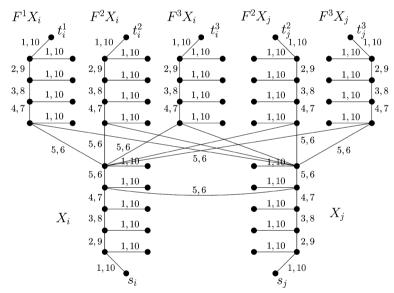
- a) Let us start with the case when  $x_i \neq x_j$ . Then the labeling  $\lambda_{\phi}$  of  $F^r X_i$  coincides with the labeling of  $F^{r'} X_j$ . Therefore  $\lambda_{\phi}$  uses 16 less labels on the shared fork.
- b) In the case when  $x_i = x_j$ . The fork  $F^r X_i = F^{r'} X_j$  gets labeled from both sides, i.e., all edges in the fork get 2 labels. Therefore  $\lambda_{\phi}$  uses 8 less labels on the shared fork.

Identifying two forks  $F^rX_i = F^{r'}X_j$  and labeling them using the union of both labelings on each fork, clearly preserves temporal paths among all the vertices from  $X_i$  (resp.  $X_j$ ). What remains to check is that all vertices in  $X_i$  reach all the vertices in  $X_j$ . This follows from the same proof as in the previous case, where the paths between the two variable gadgets use the appropriate inter-variable edges. Note, since the fork  $F^rX_i = F^{r'}X_j$  is in the intersection, the intervariable edges from  $X_i$  (resp.  $X_j$ ) to  $F^rX_i = F^{r'}X_j$  do not exist. Therefore, the labeling  $\lambda_{\phi}$  admits a temporal path among any two vertices from the variable gadgets  $X_i$ ,  $X_j$ , that have a fork in the intersection.

Summarizing all of the above we get that the labeling  $\lambda_{\phi}$  uses 74 labels on each variable gadget and 14 labels on inter-variable edges among any two variables, from which we have to subtract the following:



(a)  $x_i$  and  $x_j$  do not appear together in any clause.



(b)  $x_i$  and  $x_j$  appear together in a clause, where  $x_i$  appears with its third and  $x_j$  with its first appearance. Here  $F^3X_i = F^1X_j$  and  $t_i^3 = t_j^1$ .

**Fig. 6.** Example of the labeling  $\lambda$  on variable gadgets  $X_i, X_j$  and inter-variable edges between them, where  $x_i$  is TRUE and  $x_j$  FALSE in  $\phi$ . Note that edges that are not labeled are omitted.

- 4 labels for each pair of inter-variable edges between two variables that appear in the same clause,
- 16 labels for the shared fork between two variables, that appear in a satisfied clause,
- 8 labels for the shared fork between two variables, that appear in a non-satisfied clause.

Altogether this sums up to  $74n + 14\frac{n(n-1)}{2} - 4m - 16k - 8(m-k)$ . As a result, given that  $\tau$  satisfies a minimum of k clauses of  $\phi$ , the labeling  $\lambda_{\phi}$  admits at most  $7n^2 + 49n - 8k$  labels.  $\square$ 

Before proving the statement in the other direction, we have to show some structural properties. Let us fix the following notation. Every temporal path from  $s_i$  to  $t_i^\ell$  (resp. from  $t_i^\ell$  to  $s_i$ ) of length 10 in  $X_i$  is called an *upward path* (resp. a *downward path*) in  $X_i$ . Any part of an upward (resp. downward) path is called a *partial* upward (resp. downward) path. Note that, for any  $\ell$ ,  $\ell' \in \{1, 2, 3\}$ ,  $\ell \neq \ell'$ , a temporal path from  $t_i^\ell$  to  $t_i^{\ell'}$  of length 10 is the union of a partial downward path on the fork

 $F_i^\ell$  and a partial upward path on  $F_i^{\ell'}$ . If a labeling  $\lambda_\phi$  labels all left (resp. right) paths of the variable gadget  $X_i$  (i.e., both bottom-up from  $s_i$  to  $t_i^1, t_i^2, t_i^3$  and top-down from  $t_i^1, t_i^2, t_i^3$  to  $s_i$  with labels  $1, 2, \ldots, 10$  in this order), then we say that the variable gadget  $X_i$  is left-aligned (resp. right-aligned) in the labeling  $\lambda_\phi$ . Note that if at least one edge on any of these left (resp. right) paths of  $X_i$  is not labeled with the appropriate label between 1 and 10, then the variable gadget is *not* left-aligned (resp. not right-aligned). The following technical lemma will allow us to prove the correctness of our reduction.

**Lemma 11.** Let  $\lambda_{\phi}$  be a minimum labeling of  $G_{\phi}$ . Then  $\lambda_{\phi}$  can be modified in polynomial time to a minimum labeling of  $G_{\phi}$  in which each variable gadget  $X_i$  is either left-aligned or right-aligned.

**Proof.** Let  $\lambda_{\phi}$  be a minimum labeling of  $G_{\phi}$  that admits at least one variable gadget  $X_i$  that is neither left-aligned nor right-aligned (i.e.  $X_i$  does not admit all left upward and downward paths, or all right upward and downward paths).

First, we prove that there exists a fork  $F^\ell X_i$  of  $X_i$  that admits at least three partial upward or downward paths, i.e., it either has two partial upward paths (one on each side of the fork) and at least one partial downward path, or vice versa. For the sake of contradiction, suppose that each of the forks  $F^1 X_i$ ,  $F^2 X_i$ ,  $F^3 X_i$  contains at most two partial paths. Then, since  $\lambda_\phi$  must have in  $X_i$  at least one upward and at least one downward path between  $s_i$  and  $t_i^\ell$ ,  $\ell \in \{1, 2, 3\}$ , it follows that each fork  $F^\ell X_i$  has *exactly* one partial upward and *exactly* one partial downward path.

Assume that each of the forks  $F^1X_i$ ,  $F^2X_i$ ,  $F^3X_i$  has both its partial upward and downward paths on the same side of  $X_i$  (i.e., either both on the left or both on the right side of  $X_i$ ). If all of them have their partial upward and downward paths on the left (resp. right) side of  $X_i$ , then  $X_i$  is left-aligned (resp. right-aligned), which is a contradiction. Therefore, at least one fork (say  $F^1X_i$ ) has its partial upward and downward paths on the left side of  $X_i$  and at least one other fork (say  $F^2X_i$ ) has its partial upward and downward paths on the right side of  $X_i$ . But then there is no temporal path from  $t_i^1$  to  $t_i^2$  of length 10 in  $\lambda_{\phi}$ , which is a contradiction. Therefore there exists at least one fork  $F^{\ell}X_i$  (say,  $F^1X_i$  w.l.o.g.), in which (w.l.o.g.) the partial upward path is on the right side and the partial downward path is on the left side of  $X_i$ .

Since the partial downward path of  $F^1X_i$  is on the left side of  $X_i$ , it follows that the partial upward path of each of  $F^2X_i$  and  $F^3X_i$  is on the left side of  $X_i$ . Indeed, otherwise, there is no temporal path of length 10 from  $t_i^1$  to  $t_i^2$  or  $t_i^3$  in  $\lambda_{\phi}$ , a contradiction. Similarly, since the partial upward path of  $F^1X_i$  is on the right side of  $X_i$ , it follows that the partial downward path of each of  $F^2X_i$  and  $F^2X_i$  is on the right side of  $X_i$ . But then, there is no temporal path of length 10 from  $t_i^2$  to  $t_i^3$ , or from  $t_i^3$  to  $t_i^2$  in  $\lambda_{\phi}$ , which is also a contradiction. Therefore at least one fork  $F^\ell X_i$  (say  $F^3X_i$ ) of  $X_i$  admits at least three partial upward or downward paths.

W.l.o.g. we can assume that the fork  $F^3X_i$  has two partial downward paths and at least one partial upward path which is on the left side of  $X_i$ . We distinguish now the following cases.

**Case A.** The fork  $F^3X_i$  has no partial upward path on the right side of  $X_i$ . Then the base  $BX_i$  has a partial upward path on the left side of  $X_i$ . Furthermore, each of the forks  $F^1X_i$ ,  $F^2X_i$  has a partial downward path on the left side of  $X_i$ . Indeed, if otherwise  $F^1X_i$  (resp.  $F^2X_i$ ) has no partial downward path on the left side of  $X_i$ , then there is no path with at most 10 edges from  $t_i^1$  (resp.  $t_i^2$ ) to  $t_i^3$ , a contradiction.

**Case A-1.** The base  $BX_i$  of  $X_i$  has no partial downward path on the left side of  $X_i$ ; that is, there is no temporal path from vertex  $e_i$  to vertex  $s_i$  with labels "6,7,8,9,10". Then the base  $BX_i$  of  $X_i$  has a partial downward path on the right side of  $X_i$ , as otherwise there would be no temporal path of length 10 from any of  $t_i^1, t_i^2, t_i^3$  to  $s_i$ . For the same reason, each of the forks  $F^1X_i$ ,  $F^2X_i$  has a partial downward path on the right side of  $X_i$ .

**Case A-1-i.** None of the forks  $F^1X_i$ ,  $F^2X_i$  has a partial upward path on the left side of  $X_i$ . Then each of the forks  $F^1X_i$ ,  $F^2X_i$  has a partial upward path on the right side of  $X_i$ , as otherwise there would be no temporal path of length 10 from  $s_i$  to  $t_i^1$  or  $t_i^2$ . For the same reason, the base  $BX_i$  has a partial upward path on the right side of  $X_i$ . Therefore we can remove the label "5" from the left bridge edge  $e_i f_i^3$  of the fork  $F^3X_i$ , thus obtaining a labeling with fewer labels than  $\lambda_{\phi}$ , a contradiction.

**Case A-1-ii.** Exactly one of the forks  $F^1X_i$ ,  $F^2X_i$  (say  $F^1X_i$ ) has a partial upward path on the left side of  $X_i$ . Then the fork  $F^2X_i$  has a partial upward path on the right side of  $X_i$ . Furthermore, the base  $BX_i$  has a partial upward path on the right side of  $X_i$ , since otherwise there would be no temporal path of length 10 from  $s_i$  to  $t_i^2$ . In this case, we can modify the solution as follows: remove the labels "1,2,3,4,5" from the partial right-upward path of  $BX_i$  and add the labels "6,7,8,9,10" to the partial left-upward path of the fork  $F^2X_i$ . Finally, we can remove the label "5" from the right bridge edge  $\overline{e_i} \, \overline{f_i}^3$  of the fork  $F^3X_i$ , thus obtaining a labeling with fewer labels than  $\lambda_{\phi}$ , a contradiction.

Case A-1-iii. Each of the forks  $F^1X_i$ ,  $F^2X_i$  has a partial upward path on the left side of  $X_i$ . In this case, we can modify the solution as follows: remove the labels "10,9,8,7,6" from the partial right-downward path of  $BX_i$  and add the same labels "10,9,8,7,6" to the partial left-downward path of the base  $BX_i$ . Finally, we can remove the label "5" from the right bridge edge  $\overline{e_i}$  of the fork  $F^3X_i$ , thus obtaining a labeling with fewer labels than  $\lambda_{\phi}$ , a contradiction.

**Case A-2.** The base  $BX_i$  of  $X_i$  has a partial downward path on the left side of  $X_i$ ; that is, there is a temporal path from vertex  $e_i$  to vertex  $s_i$  with labels "6,7,8,9,10".

**Case A-2-i.** None of the forks  $F^1X_i$ ,  $F^2X_i$  has a partial upward path on the left side of  $X_i$ . Then the base  $BX_i$  and each of the forks  $F^1X_i$ ,  $F^2X_i$  have a partial upward path on the right side of  $X_i$ , as otherwise there would be no temporal paths of length 10 from  $s_i$  to  $t_i^1$ ,  $t_i^2$ . Moreover, as none of  $F^1X_i$ ,  $F^2X_i$  has a partial left-upward path, it follows that each

of  $F^1X_i$ ,  $F^2X_i$  has a partial downward path on the right side of  $X_i$ . Indeed, otherwise, there would be no temporal paths of length 10 between  $t_i^1$  and  $t_i^2$ . In this case, we can modify the solution as follows: remove the labels "1,2,3,4,5" from the partial left-upward path of  $BX_i$  and add the labels "6,7,8,9,10" to the partial right-upward path of the fork  $F^3X_i$ . Finally, we can remove the label "6" from the left bridge edge  $e_i f_i^3$  of the fork  $F^3X_i$ , thus obtaining a labeling with fewer labels than  $\lambda_{\phi}$ , a contradiction.

Case A-2-ii. Exactly one of the forks  $F^1X_i$ ,  $F^2X_i$  (say  $F^1X_i$ ) has a partial upward path on the right side of  $X_i$ . Then the fork  $F^2X_i$  has a partial upward path on the left side of  $X_i$ . Furthermore, the base  $BX_i$  must have a partial right-upward path, as otherwise there would be no temporal path from  $s_i$  to  $t_i^2$ . In this case, we can modify the solution as follows: remove the labels "1,2,3,4,5" from the partial right-upward path of  $BX_i$  and add the labels "6,7,8,9,10" to the partial left-upward path of the fork  $F^2X_i$ . Finally, we can remove the label "5" from the right bridge edge  $\overline{e_i}\,\overline{f_i}^3$  of the fork  $F^3X_i$ , thus obtaining a labeling with fewer labels than  $\lambda_\phi$ , a contradiction.

Case A-2-iii. Each of the forks  $F^1X_i$ ,  $F^2X_i$  has a partial upward path on the right side of  $X_i$ . Then we can simply remove

**Case A-2-iii.** Each of the forks  $F^1X_i$ ,  $F^2X_i$  has a partial upward path on the right side of  $X_i$ . Then we can simply remove the label "5" from the right bridge edge  $\overline{e_i} \overline{f_i}^3$  of the fork  $F^3X_i$ , thus obtaining a labeling with fewer labels than  $\lambda_{\phi}$ , a contradiction.

**Case B.** The fork  $F^3X_i$  has also a partial upward path on the right side of  $X_i$ . That is,  $F^3X_i$  has partial upward-left, upward-right, downward-left, and downward-right paths.

**Case B-1.** The base  $BX_i$  of  $X_i$  has no partial downward path on the left side of  $X_i$ . Then the base  $BX_i$  of  $X_i$  has a partial downward path on the right side of  $X_i$ , as otherwise there would be no temporal path of length 10 from any of  $t_i^1, t_i^2, t_i^3$  to  $s_i$ . For the same reason, each of the forks  $F^1X_i, F^2X_i$  has a partial downward path on the right side of  $X_i$ .

Note that Case B-1 is symmetric to the case where the base  $BX_i$  of  $X_i$  has no partial right-downward (resp. left-upward, right upward) path.

**Case B-1-i.** None of the forks  $F^1X_i$ ,  $F^2X_i$  has a partial upward path on the left side of  $X_i$ . This case is the same as Case A-1-i.

**Case B-1-ii.** Exactly one of the forks  $F^1X_i$ ,  $F^2X_i$  (say  $F^1X_i$ ) has a partial upward path on the left side of  $X_i$ . Then both the base  $BX_i$  and the fork  $F^2X_i$  has a partial right-upward path, as otherwise there would be no temporal path of length 10 from  $s_i$  to  $t_i^2$ . In this case, we can always remove the label "6" from the left bridge edge  $e_i f_i^3$  of the fork  $F^3X_i$  (without compromising the temporal connectivity), thus obtaining a labeling with fewer labels than  $\lambda_{\phi}$ , a contradiction.

**Case B-1-iii.** Each of the forks  $F^1X_i$ ,  $F^2X_i$  has a partial upward path on the left side of  $X_i$ . That is, each of  $F^1X_i$ ,  $F^2X_i$  has a partial left-upward and a partial right-downward path. The following subcases can occur:

**Case B-1-iii(a).** None of the forks  $F^1X_i$ ,  $F^2X_i$  has a partial right-upward path. Then each of the forks  $F^1X_i$ ,  $F^2X_i$  has a partial left-downward path since otherwise there would not exist temporal paths of length 10 between  $t_i^1$  and  $t_i^2$ . Furthermore, the base  $BX_i$  has a partial left-upward path, since otherwise there would not exist a temporal path of length 10 from  $s_i$  to  $t_i^1$  and  $t_i^2$ . In this case, we can remove the label "6" from the right bridge edge  $\overline{e_i} \, \overline{f_i}^3$  of the fork  $F^3X_i$ , thus obtaining a labeling with fewer labels than  $\lambda_{\phi}$ , a contradiction.

Case B-1-iii(b). Exactly one of the forks  $F^1X_i$ ,  $F^2X_i$  (say  $F^1X_i$ ) has a partial right-upward path. Then the base  $BX_i$  has a partial left-upward path since otherwise there would not exist a temporal path of length 10 from  $s_i$  to  $t_i^2$ . Similarly, the fork  $F^1X_i$  has a partial left-downward path since otherwise there would not exist a temporal path of length 10 from  $t_i^1$  to  $t_i^2$ . In this case, we can modify the solution as follows: First, remove the labels "10,9,8,7,6" from the partial right-downward path of  $BX_i$  and add the labels "10,9,8,7,6" to the partial left-downward path of  $BX_i$ . Second, remove the labels "5,6" from each of t two right bridge edges  $\overline{e_i} \overline{f_i}^1$  and  $\overline{e_i} \overline{f_i}^3$  of the forks  $F^1X_i$  and  $F^3X_i$ , respectively. Third, remove the label "5" from the right bridge edge  $\overline{e_i} \overline{f_i}^1$  of the fork  $F^2X_i$ . Finally, add the five labels "5,4,3,2,1" to the partial left-downward path of the fork  $F^2X_i$ . The resulting labeling  $\lambda_{\phi}^*$  still preserves the temporal reachabilities and has the same number of labels as  $\lambda_{\phi}$ , while the variable gadget  $X_i$  is aligned.

**Case B-1-iii(c).** Each of the forks  $F^1X_i$ ,  $F^2X_i$  has a partial right-upward path. In this case, we can always remove the label "5" from the left bridge edge  $e_i f_i^3$  of the fork  $F^3X_i$ , thus obtaining a labeling with fewer labels than  $\lambda_{\phi}$ , a contradiction.

Case B-2. The base  $BX_i$  of  $X_i^i$  has partial left-downward, right-downward, left-upward, and right-upward paths. Then, due to symmetry, we may assume w.l.o.g. that the fork  $F^1X_i$  has a left-upward path. Suppose that  $F^1X_i$  has also a left-downward path. In this case, we can modify the solution as follows: remove the labels "1,2,3,4,5" and "10,9,8,7,6" from the partial right-upward and right-downward paths of  $BX_i$  and add the labels "6,7,8,9,10" and "5,4,3,2,1" to the partial left-upward and left-downward paths of the fork  $F^2X_i$ . Finally, we can remove the label "6" from the right bridge edge  $\overline{e_i}$   $\overline{f_i}^3$  of the fork  $F^3X_i$ , thus obtaining a labeling with fewer labels than  $\lambda_\phi$ , a contradiction.

Finally, suppose that  $F^1X_i$  has no partial left-downward path. Then  $F^1X_i$  has a partial right-down path since otherwise there would not exist any temporal path of length 10 from  $t_i^1$  to  $s_i$ . Similarly, the fork  $F^2X_i$  has a partial right-upward path since otherwise there would not exist any temporal path of length 10 from  $t_i^1$  to  $t_i^2$ . In this case, we can modify the solution as follows: First, remove the labels "1,2,3,4,5" and "10,9,8,7,6" from the partial left-upward and left-downward paths of  $BX_i$ . Second, add the labels "6,7,8,9,10" to the partial right-upward path of the fork  $F^1X_i$  and add the labels "5,4,3,2,1" to the partial right-downward path of the fork  $F^2X_i$ . Finally remove the label "6" from the left bridge edge  $e_if_i^3$  of the fork  $F^3X_i$ , thus obtaining a labeling with fewer labels than  $\lambda_{\phi}$ , a contradiction.

Summarizing, starting from an optimum  $\lambda_{\phi}$  of  $G_{\phi}$ , in which at least one variable gadget is neither left-aligned nor right-aligned, we can modify  $\lambda_{\phi}$  to another labeling  $\lambda_{\phi}^*$ , such that  $\lambda_{\phi}^*$  has one more variable-gadget that is aligned and  $|\lambda_{\phi}| = |\lambda_{\phi}^*|$ . Note that this modification can only happen in Case B-1-iii(b); in all other cases, our case analysis arrived at a contradiction. Note here that, by making the above modifications of  $\lambda_{\phi}$ , we need to also appropriately modify the bridge edges (within the variable gadgets) and the inter-variable edges (between different variable gadgets), without changing the total number of labels in each of these edges. Finally, it is straightforward that all modifications of  $\lambda_{\phi}$  can be done in polynomial time. This concludes the proof.  $\square$ 

**Lemma 12.** If  $OPT_{MAL}(G_{\phi}, 10) \le 7n^2 + 49n - 8k$  then  $OPT_{MONMAXXOR(3)}(\phi) \ge k$ , where n is the number of variables in the formula  $\phi$ .

**Proof.** Let  $\lambda_{\phi}$  be an optimum solution to MAL( $G_{\phi}$ , 10), which uses at most  $7n^2 + 49n - 8k$  labels. We will prove that there exists a truth assignment  $\tau$  that satisfies at least k clauses of  $\phi$ . Lemma 11 implies that every variable gadget of  $G_{\phi}$  is either left-aligned or right-aligned in  $\lambda_{\phi}$ . Throughout the proof, we consider an arbitrary variable gadget  $X_i$ , and we assume w.l.o.g. that  $X_i$  is left-aligned.

First, we count the minimum number of labels needed in  $\lambda_{\phi}$ , so that all temporal paths among vertices of  $X_i$  exist. Recall that  $s_i$  is at distance 10 from any  $t_i^{\ell}$ , where  $\ell \in \{1, 2, 3\}$ , and  $t_i^{\ell}$  is at distance 10 from any  $t_i^{\ell'}$ , where  $\ell' \in \{1, 2, 3\}$ ,  $\{\ell\}$ . Therefore, any temporal path connecting any two of the vertices in  $\{s_i, t_i^1, t_i^2, t_i^3\}$  is of length 10 and must use labels  $1, 2, 3, \ldots, 10$  along its edges (in this order). Which implies that the k-th edge on the path  $(s_i, a_i, b_i, c_i, \ldots, m_i^{\ell}, t_i^{\ell})$  admits at least the labels k, 11 - k. In total, there must exist at least  $5 \cdot 2 = 10$  labels on the base  $BX_i$ , at least  $4 \cdot 2 = 8$  labels on each fork  $F^{\ell}X_i$ , and at least 2 labels on each left-bridge edge  $e_i f_i^{\ell}$ . That is, we have at least  $10 + 3 \cdot (8 + 2) = 40$  labels to temporally connect the vertices  $\{s_i, t_i^1, t_i^2, t_i^3\}$  (and also all vertices within the paths among them at the left side of the variable gadget  $X_i$ ). Furthermore, we need at least two labels for each vertex  $\overline{y}$  at the right side of  $X_i$  such that there is a temporal path to and from  $\overline{y}$  in  $X_i$ , i.e., we need at least  $17 \cdot 2 = 34$  more labels. That is, within the whole variable gadget  $X_i$  we need in total at least 40 + 34 = 74 labels in  $\lambda_{\phi}$ .

Let  $X_i$  be a variable gadget in  $G_{\phi}$  that does not share a fork with  $X_i$ . W.l.o.g. we can assume that  $X_i$  is right-aligned (all other cases are symmetric). Using the arguing from above we know that the k-th edge of the path  $(s_j, \overline{a_j}, \overline{b_j}, \ldots, \overline{m_i}^{\ell'}, \overline{t_i}^{\ell'})$ , where  $\ell' \in \{1, 2, 3\}$ , admits at least the labels k, 11 - k. Observe that the shortest path between the starting vertex  $s_i$  of  $X_i$  and any of the ending vertices  $t_i^{\ell'}$  ( $\ell' \in \{1, 2, 3\}$ ) of  $X_j$  is of length 10 and is of the form  $(s_i, a_i, \dots, e_i, \overline{f_j}^{\ell'}, \dots, \overline{t_j}^{\ell'})$ . Therefore, the inter-variable edge  $e_i \overline{f_j}^{\ell'}$  must admit at least the labels 5, 6. This proves that all of the fork vertices in  $F^{\ell'} X_j$ are reachable by the vertices of the base  $BX_i$ , and vice versa. Next, we have to make sure that there are temporal paths among vertices from  $BX_i$  and  $BX_j$ . The temporal path from  $s_i$  to  $s_j$  through vertices  $s_i, a_i, \ldots, d_i, \overline{d_j}, \ldots, s_j$  is of length 9. Except for the edge  $d_i \overline{d_j}$ , all other edges are labeled, therefore  $d_i \overline{d_j}$  has to admit either the label 5 or 6. Since these temporal paths do not pass through any of the e vertices of  $BX_i$  and  $BX_j$ , we still need to ensure that there is a temporal path from  $e_i$  to  $\overline{e_j}$  and  $s_j$ , and vice versa (because of the symmetry this is enough to argue that all of the base vertices of  $BX_i$  and  $BX_i$  reach each other). First, to temporally connect  $e_i$  to  $\overline{e_i}$  we do not require any new labels as  $e_i$  reaches  $\overline{e_i}$  using edges  $e_i \overline{f_j}^{\ell'}$  and  $\overline{f_j}^{\ell'} \overline{e_j}$  at times 5 and 6, respectively. The  $(\overline{e_j}, e_i)$ -temporal path uses the same edges, but in the reverse order, first  $\overline{e_j}\overline{f_j}^{\ell'}$  at time 5 and then  $\overline{f_j}^{\ell'}e_i$  at time 6. The  $(e_i,s_j)$  temporal path that requires the least amount of extra added labels to  $X_i$  and  $X_j$  is the path on vertices  $e_i,d_i,\overline{d_j},\ldots,s_j$ . This implies that the edge  $d_i\overline{d_j}$  has to admit the label 6. Using the same path in the reverse direction, we get the temporal path from  $s_i$  to  $e_i$  that requires the edge  $d_i \overline{d_i}$  to admit the label 5. Therefore, the edges  $d_i \overline{d_j}$ ,  $e_i \overline{f_j}^{\ell}$  must all admit at least the labels 5, 6. To sum up, to ensure the existence of a temporal path among two vertices from two variable gadgets that do not share a fork, a labeling must use at least  $2 \cdot (3+3) + 2 = 14$ extra labels on the inter-variable edges.

Lastly, let  $X_j$  be a variable gadget in  $G_{\phi}$  that shares a fork with  $X_i$ . W.l.o.g. we can suppose that  $F^1X_i = F^1X_j$ . By the construction of  $G_{\phi}$ , there exists a temporal path between all vertices in the fork  $F^1X_i = F^1X_j$  and all vertices in  $X_i$  and  $X_j$ . As observed, these paths do not use the inter-variable edges. Using the same arguments as in the case when  $X_i$  and  $X_j$  do not share a fork, we get that a minimum labeling must use at least  $2 \cdot (2+2) + 2 = 10$  labels on the inter-variable edges.

The only thing left to inspect is the labeling in the intersecting fork. We distinguish the following two cases.

- The variable gadget  $X_j$  is right-aligned. Then, by the construction of  $G_{\phi}$ , the fork  $F^1X_i = F^1X_j$  is labeled using the same labeling as in the variable gadget  $X_i$ . This "saves" 16 labels from the total number of labels used on variable gadgets  $X_i$  and  $X_j$ .
- The variable gadget  $X_j$  is left-aligned. In this case, each edge in the fork  $F^1X_i = F^1X_j$  admits two labels. This "saves" only 8 labels from the total number of labels used on variable gadgets  $X_i$  and  $X_j$ .

From the labeling  $\lambda_{\phi}$  of  $G_{\phi}$  we construct a truth assignment  $\tau$  of  $\phi$  as follows. If a variable gadget  $X_i$  is left-aligned, we set  $x_i$  to True and if it is right-aligned, we set  $x_i$  to False.

Suppose that the labeling  $\lambda_{\phi}$  satisfies exactly  $k^*$  clauses. As previously noted,  $\lambda_{\phi}$  uses at least 74 labels on each variable gadget. Whenever two variable gadgets  $X_i, X_j$  do not appear in the same clause we need at least 14 extra labels on the inter-variable edges, and whenever  $X_i, X_j$  appear in the same clause we need at least 10 labels on the inter-variable gadgets. In the case where  $X_i, X_j$  appear in the same clause and both  $X_i$  and  $X_j$  are left-aligned (i.e. clause of  $\phi$  is not satisfied) the common fork results in 8 less labels, while in the case where  $X_i$  is left-aligned and  $X_j$  is right-aligned (i.e. clause of  $\phi$  is satisfied), the common fork results in 16 less labels. Consequently,

$$|\lambda_{\phi}| \ge 74n + 14\binom{n}{2} - 14m + 10m - 8(m - k^*) - 16k^*$$

$$= 67n + 7n^2 - 12m - 8k^*$$

$$= 7n^2 + 49n - 8k^*$$

In the above derived equation, we used the fact that  $\phi$  has  $m=\frac{3}{2}n$  clauses. Since  $|\lambda_{\phi}|=\text{OPT}_{\text{MAL}}(G_{\phi},10)\leq 7n^2+49n-8k$  by the statement of the lemma, it follows that  $k^*\geq k$ , i.e.,  $\lambda_{\phi}$  satisfies at least k clauses of  $\phi$ .  $\square$ 

MAL is clearly in NP, since temporal connectivity can be checked in polynomial time [27]. Hence, the next theorem follows directly from Theorem 8 and Lemmas 10 and 12.

**Theorem 13.** MAL is NP-complete on undirected graphs, when the required maximum age is equal to the diameter of the input graph.

#### 4. The Steiner-Tree variations of the problem

In this section, we investigate the computational complexity of the Steiner-Tree variations of the problem, namely MSL and MASL. First, we prove in Section 4.1 that the age-unrestricted problem MSL remains NP-hard, using a reduction from Vertex Cover. In Section 4.2 we prove that this problem is in FPT, when parameterized by the number |R| of terminals. Finally, using a parameterized reduction from Multicolored Clique, we prove in Section 4.3 that the age-restricted version MASL is W[1]-hard with respect to the number k of labels (which is a larger parameter than |R|), even if the maximum allowed age is a constant.

#### 4.1. Computational hardness of MSL

In this section, we prove that MSL is NP-complete.

#### **Theorem 14.** MSL is NP-complete.

**Proof.** MSL is contained in NP, since temporal connectivity can be checked in polynomial time [27]. To prove that the MSL is NP-hard we provide a polynomial-time reduction from the NP-complete VERTEX COVER problem [26].

**VERTEX COVER** 

**Input:** A static graph G = (V, E), a positive integer k.

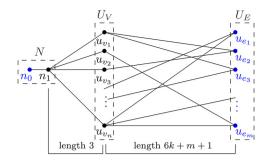
**Question:** Does there exist a subset of vertices  $S \subseteq V$  such that |S| = k and  $\forall e \in E$  there exists a vertex  $u \in S$  such that u is an endpoint of e?

In the paper [26], the NP-hardness reductions for VERTEX COVER produce an instance (G, k) such that (G, k - 1) is a NO-instance of Vertex Cover independently of whether the original instance of the problem that was reduced from is a YES- or a NO-instance. Hence, we can make the following assumption. Let (G, k) be an input of the VERTEX COVER problem, then G does not admit a vertex cover of size k - 1. We denote |V(G)| = n, |E(G)| = m and construct  $(G^*, R^*, k^*)$ , the input of MSL using the following procedure (for an illustration see Fig. 7). The vertex set  $V(G^*)$  consists of the following vertices:

- two starting vertices  $N = \{n_0, n_1\}$ ,
- a "vertex-vertex" corresponding to every vertex of G:  $U_V = \{u_v \mid v \in V(G)\}\$ ,
- an "edge-vertex" corresponding to every edge of G:  $U_E = \{u_e \mid e \in E(G)\}\$ ,
- 2n + 2m(6k + m) "dummy" vertices.

The edge set  $E(G^*)$  consists of the following edges:

- an edge between starting vertices, i.e.,  $n_0n_1$ ,
- a path of length 3 between a starting vertex  $n_1$  and every vertex-vertex  $u_v \in U_V$  using 2 dummy vertices, and
- for every edge  $e = vw \in E(G)$  we connect the corresponding edge-vertex  $u_e$  with the vertex-vertices  $u_v$  and  $u_w$ , each with a path of length 6k + m + 1 using 6k + m dummy vertices.



**Fig. 7.** Illustration of the MSL instance produced by the reduction presented in the proof of Theorem 14, where the blue vertices represent set  $R^*$ . (For interpretation of the colors in the figure(s), the reader is referred to the web version of this article.)

We set  $R^* = \{n_0\} \cup U_E$  and  $k^* = 6k + 2m(6k + m + 1) + 1$ . This finishes the construction. Note that  $G^*$  is a graph with 3n + m + 2m(6k + m) + 2 vertices and 1 + 3n + 2m(6k + m + 1) edges. It is not hard to see that the described construction can be performed in polynomial time.

We claim that (G, k) is a YES instance of the Vertex Cover if and only if  $(G^*, R^*, k^*)$  is a YES instance of the MSL.

(⇒): Assume (G, k) is a YES instance of the VERTEX COVER and let  $S \subseteq V(G)$  be a vertex cover for G of size k. We construct a labeling  $\lambda$  for  $G^*$  that uses  $k^*$  labels and admits a temporal path between all vertices from  $R^*$  as follows.

For the sake of easier explanation, we use the following terminology. A temporal path starting at  $n_0$  and finishing at some  $u_e$  is called a *returning path*. Contrarily, a temporal path from some  $u_e$  to  $n_0$  is called a *forwarding path*.

Let  $U_S$  be the set of corresponding vertices to S in  $G^*$ . From each edge-vertex  $u_\ell$  there exists a path of length 6k+m+1 to at least one vertex  $u_\nu \in U_S$ , since S is a vertex cover in G. We label exactly one of these paths, using labels  $1, 2, \ldots, 6k+m+1$ . Doing this for all vertices  $u_\ell \in U_E$  we use m(6k+m+1) labels. Now we label a path from each  $\nu \in U_S$  to  $n_1$  using labels 6k+m+2, 6k+m+3, 6k+m+4. Each path uses 3 labels, and since S is of size k we used 3k labels for all of them. At the end we label the edge  $n_0n_1$  with the label  $\ell^* = 6k+m+5$ . Using this procedure we have created a forwarding path from each edge-vertex  $u_\ell$  to the start vertex  $n_0$  and we used 3k+m(6k+m+1)+1 labels.

To create the returning paths, we label paths from  $n_1$  to each vertex in  $U_S$  with labels  $\ell^* + 1$ ,  $\ell^* + 2$ ,  $\ell^* + 3$ . Now again, we label exactly one path from vertices in  $U_S$  to each edge-vertex  $u_e$ , using labels  $\ell^* + 4$ ,  $\ell^* + 5$ , ...,  $\ell^* + 4 + 6k + m$ . We used extra 3k + m(6k + m + 1) labels and created a returning path from  $n_0$  to each vertex in  $U_E$ .

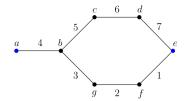
Altogether, the constructed labeling uses  $k^* = 6k + 2m(6k + m + 1) + 1$  labels. What remains to show is that there exists a temporal path between any pair of edge-vertices  $u_e$ ,  $u_f \in U_E$ . We can construct a temporal walk W (possibly visiting the same vertex multiple times) from  $u_e$  to  $u_f$  as follows. Starting at  $u_e$ , we go along the forwarding path from  $u_e$  to  $n_0$  until we reach  $n_1$ . By construction, we arrive at  $n_1$  at time  $\ell^* - 1$ . Now consider the returning path from  $n_0$  to  $u_f$ . This path goes through  $n_1$  and, by construction, arrives at  $n_1$  at time  $\ell^*$ . Hence, we can extend the temporal walk W from  $n_1$  to  $u_f$  by following the returning path from  $u_1$  onward.

 $(\Leftarrow)$ : Assume that  $(G^*, R^*, k^*)$  is a YES instance of the MSL. We construct a vertex cover of size at most k for G as follows.

Consider the temporal paths connecting  $n_0$  to the vertices in  $U_E$ . By the construction of  $G^*$  each temporal path from  $n_0$  to a vertex in  $U_E$  passes through the set  $U_V$ . Hence, for each vertex  $u_e \in U_E$  there is some vertex  $u_v \in U_V$  such that  $u_v$  is temporally connected to  $u_e$ . Now consider the temporal paths connecting the vertices in  $U_E$  to  $n_0$ . Similarly to the argument above, by the construction of  $G^*$  each temporal path from a vertex in  $U_E$  to  $n_0$  passes through the set  $U_V$ . Hence, each vertex  $u_e \in U_E$  needs to be temporally connected to some vertex in  $u_v \in U_V$ . Fix some  $u_e \in U_E$ . We can conclude that there is a  $u_v \in U_V$  such that  $u_e$  is temporally connected to  $u_v$  by a temporal path of length 6k + m + 1. Furthermore, there is an  $u_{v'} \in U_V$  such that  $u_{v'}$  is temporally connected to  $u_e$  by a temporal path of length 6k + m + 1. If  $u_v \neq u_{v'}$ , then we attribute 12k + m + 2 labels to vertex  $u_e$ . However, if  $u_v = u_{v'}$ , then the temporal path of length 6k + m + 1 from  $u_e$  to  $u_v$  and the temporal path of length 6k + m + 1 from  $u_v$  to  $u_e$  may share one time edge: Let  $v_v$  be the unique path in  $v_v$  of length  $v_v$  from  $v_v$  (resp.  $v_v$ ) and  $v_v$ . Then the  $v_v$  from  $v_v$  (resp.  $v_v$ ) temporal path) traverses the edges of  $v_v$  from  $v_v$  (resp.  $v_v$ ) to  $v_v$  (resp.  $v_v$ ), where the edges of  $v_v$  are labeled strictly increasingly. Hence the two temporal paths may share at most one time edge. Therefore, in this case, we attribute at least  $v_v$  labels to  $v_v$ . Overall, we attribute at least  $v_v$  labels to the vertices in  $v_v$ .

For a vertex  $u_e \in U_E$ , we call a temporal path from  $u_e$  to some  $u_v \in U_V$  of length 6k + m + 1 a forwarding path  $F_e$  for  $u_e$ . Similarly, we call a temporal path from some  $u_{v'}$  to  $u_e$  of length 6k + m + 1 a returning path  $R_e$  for  $u_e$ . For every  $u_e$  we have exactly one forwarding path and one returning path. This is true since every additional path would require at least an additional 6k + m labels on the edges between  $U_V$  and  $U_E$ , and then at most 1 label could be placed on the remaining edges, which would result in no temporal paths between  $\{n_0, n_1\}$  and  $U_V$ .

This allows us to make the following observation. We define a partial order  $<_{\text{label}}$  on the set  $\mathcal{P} = \{F_e, R_e \mid e \in E\}$  of forwarding and returning paths as follows. For two paths  $P, Q \in \mathcal{P}$ , we say that  $P <_{\text{label}} Q$  if all labels used in P are strictly smaller than the smallest label used in Q. We can observe that for any two  $e, e' \in E$  with  $e \neq e'$  we have that  $F_e <_{\text{label}} R_{e'}$  since in order for  $u_e$  to reach  $u_{e'}$ , the path  $F_e$  needs to be used before the path  $R_{e'}$ . It follows that there is at most one edge



**Fig. 8.** An example of an optimal labeling of an MSL instance, where the temporal (sub)-graph connecting terminal vertices  $R = \{a, e\}$  is neither a tree nor a tree with a  $C_4$ . Note that this is not a solution to ML, as for example there is no temporal path from c to a or to a. Now, we can remove the labels from the edges bg, gf, fe and add them (in the same order) to the edges bc, cd, de, respectively. This way, we obtain an optimal solution, where the subgraph which has labeled edges is a tree (in this case even a path).

 $e \in E$  such that  $R_e <_{label} F_e$  or  $R_e$  and  $F_e$  are incomparable with respect to  $<_{label}$ , otherwise we would reach a contradiction to the above observation. From this we can deduce that we attribute 12k + 2m + 2 labels to each of the edges  $e \in E$  with  $F_e <_{label} R_e$ , since  $F_e$  and  $F_e$  cannot share any label. Furthermore, there is at most one edge to which we can attribute 12k + 2m + 1 labels, since, as argued earlier, if  $F_e$  and  $F_e$  are incomparable with respect to  $F_e <_{label}$ , they can share at most one time edge. It follows now that we attribute at least  $F_e <_{label} R_e <_{label} R_e$ 

We now conclude that there are at most 6k+2 labels used on the edges connecting the sets N and  $U_V$ . Next, we identify two (potentially intersecting) subsets of  $U_V$ . We specify  $U_V^+ \subseteq U_V$  such that  $u_V \in U_V^+$  if and only if there exists a returning path  $R_e$  for some  $e \in E$  that starts in  $u_V$ . Similarly, we specify  $U_V^- \subseteq U_V$  such that  $u_V \in U_V^-$  if and only if there exists a forwarding path  $F_e$  for some  $e \in E$  that ends in  $u_V$ . First, observe that it cannot happen that  $|U_V^+| > k$  and  $|U_V^-| > k$ . If this was true then we would use at least 2(k+1)3 labels on the edges connecting the sets N and  $N_V^-$ , which would imply we have to attribute strictly less than M(12k+2m+2)-1 labels to the vertices in  $N_E$ , which is not possible. Therefore, at least one of the sets  $N_V^+$  or  $N_V^-$  is of size at most  $N_V^+$  and  $N_V^+$  (the case where  $N_V^+$  is symmetric). We claim that  $N_V^+$  is a vertex cover of size at most  $N_V^+$  for every  $N_V^+$  is a vertex cover of size at most  $N_V^+$  for every  $N_V^+$  is a vertex cover of its endpoints of  $N_V^+$  for every edge  $N_V^+$  for every edge  $N_V^+$  one of its endpoints is contained in  $N_V^+$ . In the remainder, we show that  $N_V^+$  is a vertex cover of its endpoints is contained in  $N_V^+$ .

To this end, consider the temporal connections from  $n_1$  to the vertices in  $U_E$ . Every edge-vertex  $u_e \in U_E$  is temporally reachable from exactly one vertex-vertex  $u_v \in U_V$  through the returning path  $R_e$ . Hence, there needs to be a temporal path from  $n_1$  to  $u_v$  that arrives in  $u_v$  sufficiently early, such that it can be extended to  $u_e$  via the returning path  $R_e$ . We call this path from  $n_1$  to  $u_v$  the short returning path  $R_e'$  of e. Similarly, consider the temporal connections from the vertices in  $U_E$  to  $n_1$ . Every edge-vertex  $u_e \in U_E$  can reach exactly one vertex  $u_v \in U_V$  via a forwarding path  $F_e$ . In order to reach  $n_0$ , there needs to be a temporal path from  $u_v$  to  $n_1$  that starts sufficiently late, such that it can extend the forwarding path from  $u_e$ . We call this path from  $u_v$  to  $n_1$  the short forwarding path  $F_e'$  of e.

Analogous as before, we define a partial order  $<_{\text{label}}$  on the set  $\mathcal{P}' = \{F'_e, R'_e \mid e \in E\} \cup \mathcal{P}$  of (short) forwarding and (short) returning paths. For two paths P,  $Q \in \mathcal{P}'$ , we say that  $P <_{\text{label}} Q$  if all labels used in P are strictly smaller than the smallest label used in Q. Now consider two edges e,  $f \in E$  such that the forwarding path  $F_e$  ends in  $u_v$  and the returning path  $R_f$  starts in  $u_{v'}$  with  $v \neq v'$ . Then, by the construction of  $G^*$ , there must be a temporal path P from  $u_v$  to  $n_1$  and a temporal path P' from  $n_1$  to  $u_{v'}$ , such that  $F_e$ , P, P', and  $R_f$  can be concatenated to a temporal path from  $u_e$  to  $u_f$ . We can assume w.l.o.g. that  $P = F'_e$  and  $P' = R'_f$ . It follows that we must have  $F_e <_{\text{label}} F'_e <_{\text{label}} R_f <_{\text{label}} R_f$  whenever the end vertex  $u_v$  of  $F_e$  is different from the start vertex  $u_{v'}$  of  $F_e$ . Next, we categorize the short forwarding and short returning paths by their start and end vertices, respectively. Define  $\mathcal{F}'_v = \{F'_e \mid F'_e \text{ starts at } u_v\}$  and  $\mathcal{R}'_v = \{R'_e \mid R'_e \text{ ends at } u_v\}$ . From what we proved above it follows that for any  $P \in \mathcal{F}'_v$  and  $Q \in \mathcal{R}'_{v'}$ , where  $v \neq v'$ , we must have  $P <_{\text{label}} Q$ .

Assume now for contradiction that |S| > k which means that  $|U_V^+| > k$  and  $|U_V^-| > k$ . We analyze the case where for all  $u_v \in U_V^-$  we have  $|\mathcal{F}_v'| = 1$  and for all  $u_v \in U_V^+$  we have  $|\mathcal{R}_v'| = 1$  and show that already this case yields a contradiction. From here on we denote  $\mathcal{F}_v' = \{F_v'\}$  and  $\mathcal{R}_v' = \{R_v'\}$ . Similarly, as in arguments we made before, we have that for at most one  $v \in V$  we can have that  $R_v' <_{\text{label}} F_v'$  or  $R_v'$  and  $F_v'$  are incomparable with respect to  $<_{\text{label}}$ . Hence, at most one pair of paths,  $R_v'$  and  $F_v'$  can share a time edge. Since  $|U_V^+| > k$  and  $|U_V^-| > k$  implies that there are at least 2k + 2 paths, we have that 2k paths need three labels each and at most one pair of paths needs five labels in total. However, this yields a number of at least 6k + 5 labels, which is more than the 6k + 2 labels available for these paths. Hence, the assumption that |S| > k leads to a contradiction, which proves that S really is a vertex cover of size at most k.  $\square$ 

#### 4.2. An FPT-algorithm for MSL with respect to the number of terminals

In this section we provide an FPT-algorithm for MSL, parameterized by the number |R| of terminals. The algorithm is based on a crucial structural property of minimum solutions for MSL: there always exists a minimum labeling  $\lambda$  that labels the edges of a subtree T of the input graph G (where every leaf is a terminal vertex), and potentially one further edge that forms a  $C_4$  with three edges of the subtree T. Here, recall a subtree T of G is a subgraph of G that is also a tree.

**Remark 2.** Recall that in the case of ML (Theorem 5 and Bumby [9]), we also have that there exist optimal solutions that label a spanning tree, and potentially one further edge that forms a  $C_4$  with the edges of the spanning tree. Note however that, in the case of MSL, we have a weaker requirement on labelings, namely that *only terminal* vertices need to be temporally connected, instead of *all vertices* as in the case of ML. Therefore, in MSL we have an additional difficulty: can the abundance of non-terminal vertices (i.e., of vertices that do not need to be temporally connected) lead to a solution for an MSL instance that is neither a tree nor a tree with a  $C_4$ , but still has fewer labels than any solution that is either a tree or a tree with a  $C_4$ ? As we prove in Lemma 15, this cannot happen, i.e., also in the case of MSL it suffices to search for solutions that have this special topological structure. To do so, we specify how an arbitrary optimal solution for MSL (see the example of Fig. 8 for an illustration) can be transformed into another optimal solution that is a tree or a tree with a  $C_4$ .

Intuitively speaking, this insight allows us to use an FPT-algorithm for STEINER TREE parameterized by the number of terminals [14] to reveal a subgraph of the MSL instance that we can optimally label using Theorem 5. Since the number of terminals in the created STEINER TREE instance is larger than the number of terminals in the MSL instance by at most a constant, we obtain an FPT-algorithm for MSL parameterized by the number of terminals.

**Lemma 15.** Let G = (V, E) be a graph,  $R \subseteq V$  a set of terminals, and k be an integer such that (G, R, k) is a YES instance of MSL and (G, R, k - 1) is a NO instance of MSL.

- If k is odd, then there is a labeling λ of size k for G such that the edges labeled by λ form a tree, and every leaf of this tree is a vertex
  in R.
- If k is even, then there is a labeling  $\lambda$  of size k for G such that the edges labeled by  $\lambda$  form a graph that is a tree with one additional edge that forms a  $C_4$ , and every leaf of the tree is a vertex in R.

The main idea for the proof of Lemma 15 is as follows. Given a solution labeling  $\lambda$ , we fix one terminal  $r^*$  and then (i) we consider the minimum subtree in which  $r^*$  can reach all other terminal vertices and (ii) we consider the minimum subtree in which all other terminal vertices can reach  $r^*$ . Intuitively speaking, we want to label the smaller one of those subtrees using Theorem 5 and potentially adding an extra edge to form a  $C_4$ ; we then argue that the obtained labeling does not use more labels than  $\lambda$ . To do that, and to detect whether it is possible to add an edge to create a  $C_4$ , we make a number of modifications to the trees until we reach a point where we can show that our solution is correct.

**Proof of Lemma 15.** Assume there is a labeling  $\lambda$  for G that labels all edges in the subgraph H of G with k labels such that all vertices in R are pairwise temporally connected. We describe a procedure to transform H into a tree T by removing edges from H such that T can be labeled with K labels such that all vertices in K are pairwise temporally connected.

Consider a terminal vertex  $r^* \in R$ . Let  $H_{r^*}^+$  be a minimum subgraph of H and  $\lambda_{r^*}^+$  a minimum sublabeling of  $\lambda$  for  $H_{r^*}^+$  such that  $r^*$  can temporally reach all vertices in  $R \setminus \{r^*\}$  in  $(H_{r^*}^+, \lambda_{r^*}^+)$ . Let us first observe that  $H_{r^*}^+$  is a tree where all leaves are vertices from R and  $\lambda_{r^*}^+$  assigns exactly one label to every edge in  $H_{r^*}^+$ .

First note that all vertices in  $(H_{r^*}^+, \lambda_{r^*}^+)$  are temporally reachable from  $r^*$ . If a vertex is not reachable, we can remove it, a contradiction to the minimality of  $H_r^+$ . Now assume that  $H_{r^*}^+$  is not a tree. Then there is a vertex  $v \in V(H_{r^*}^+)$  such that v is temporally reachable from  $r^*$  in  $(H_{r^*}^+, \lambda_{r^*}^+)$  via two temporal paths P, P' that visit different vertex sets, i.e.  $V(P) \neq V(P')$ . Assume w.l.o.g. that both P and P' are foremost among all temporal paths that visit the vertices in V(P) and V(P'), respectively, in the same order. Let the arrival time of P be at most the arrival time of P'. Then we can remove the last edge traversed by P' with all its labels from  $(H_{r^*}^+, \lambda_{r^*}^+)$  such that afterwards  $r^*$  can still temporally reach all vertices in  $R \setminus \{r^*\}$ , a contradiction to the minimality of  $H_{r^*}^+$ . From now on, assume that  $H_{r^*}^+$  is a tree. Assume that  $H_{r^*}^+$  contains a leaf vertex v that is not contained in R. Then we can remove v from  $(H_{r^*}^+, \lambda_{r^*}^+)$  such that afterwards  $r^*$  can still temporally reach all vertices in  $R \setminus \{r^*\}$ , a contradiction to the minimality of  $H_{r^*}^+$ . Lastly, assume that there is an edge e = uv in  $H_{r^*}^+$  such that  $H_{r^*}^+$  assigns more than one label to e. Let v be further away from v than v in an afterwards v in the properties v in the properties v in the properties v in the properties v in v i

Let  $H_{r^*}^-$  be a minimum subgraph of H and  $\lambda_{r^*}^-$  a minimum sublabeling of  $\lambda$  for  $H_{r^*}^-$  such that each vertex in  $R \setminus \{r^*\}$  can temporally reach  $r^*$  in  $(H_{r^*}^-, \lambda_{r^*}^-)$ . We can observe by analogous arguments as above that  $H_{r^*}^-$  is a tree where all leaves are vertices from R and  $\lambda_{r^*}^-$  assigns exactly one label to every edge in  $H_{r^*}^-$ .

We define the following sets of edges:

- The set of edges only appearing in  $H_{r^*}^+$ :  $E_{r^*}^+ = E(H_{r^*}^+) \setminus E(H_{r^*}^-)$ .
- The set of edges only appearing in  $H_{r^*}^-$ :  $E_{r^*}^- = E(H_{r^*}^-) \setminus E(H_{r^*}^+)$ .
- The set of edges appearing in both  $H_{r^*}^+$  and  $H_{r^*}^-$ :  $E_{r^*}^{+-} = E(H_{r^*}^+) \cap E(H_{r^*}^-)$ .
- The set of edges appearing in both  $H_{r^*}^+$  and  $H_{r^*}^-$  that receive the same label from  $\lambda_{r^*}^+$  and  $\lambda_{r^*}^-$ :  $E_{r^*}^* = \{e \in E_{r^*}^{+-} \mid \lambda_{r^*}^+(e) = \lambda_{r^*}^-(e)\}$ .

We claim that there exists a labeling  $\lambda'$  of size k for G such that there are two trees  $H_{r^*}^+, H_{r^*}^-$  such that  $H_{r^*}^+$  is a minimum subgraph of H and  $\lambda_{r^*}^+$  a minimum sublabeling of  $\lambda'$  for  $H_{r^*}^+$  such that  $r^*$  can temporally reach all vertices in  $R \setminus \{r^*\}$  in  $(H_{r^*}^+,\lambda_{r^*}^+)$  and  $H_{r^*}^-$  is a minimum subgraph of H and  $\lambda_{r^*}^-$  a minimum sublabeling of  $\lambda'$  for  $H_{r^*}^-$  such that each vertex in  $R \setminus \{r^*\}$  can temporally reach  $r^*$  in  $(H_{r^*}^-, \lambda_{r^*}^-)$ , and  $|E(H_{r^*}^+)| + |E(H_{r^*}^-)| - |E_{r^*}^*| = k - x$  for some  $x \ge 0$  and

- $|E_{r^*}^*| \le x + 1$  if k is odd, and
- if k is even, then  $|E_{r^*}^*| \le x + 2$  and there exist two edges  $e^+, e^-$  in H that each of them, when added to  $H_{r^*}^+, H_{r^*}^-$ , respectively, creates a  $C_4$  in  $H_{r*}^+$ ,  $H_{r*}^-$ , respectively.

We first argue that the statement of the lemma follows from this claim. Afterwards, we prove the claim. Assume that  $|E_{r*}^+| \le |E_{r*}^-|$  (the case where  $|E_{r*}^+| > |E_{r*}^-|$  is analogous).

Assume that  $|E_{r^*}^*| \le x + 1$ . Then we clearly have

$$2|E(H_{r*}^+)| - 1 = 2|E_{r*}^+| + 2|E_{r*}^{+-}| - 1 \le |E(H_{r*}^+)| + |E(H_{r*}^-)| - 1 = k - x + |E_{r*}^*| - 1 \le k.$$

It follows that we can temporally label  $H_{r^*}^+$  with at most k labels such that all vertices in  $H_{r^*}^+$  can pairwise temporally reach each other, using the result that trees with m edges can be temporally labeled with 2m-1 labels (see Theorem 5). Since we assume (G, R, k-1) is a NO instance of MSL it follows that k=2m-1 and hence this can only happen if k is odd.

Assume that  $|E_{r^*}^*| \le x + 2$  and there exist two edges  $e^+, e^-$  in H that each of them, when added to  $H_{r^*}^+, H_{r^*}^-$ , respectively, creates a  $C_4$  in  $H_{r^*}^+$ ,  $H_{r^*}^-$ , respectively. Then we clearly have

$$2|E(H_{r^*}^+) \cup \{e^+\}| - 4 = 2|E_{r^*}^+| + 2|E_{r^*}^{+-}| - 2 \le |E(H_{r^*}^+)| + |E(H_{r^*}^-)| - 2 = k - x + |E_{r^*}^*| - 2 \le k.$$

It follows that we can temporally label  $H_{r^*}^+$  together with edge  $e^+$  with at most k labels such that all vertices in  $H_{r^*}^+$  with edge  $e^+$  can pairwise temporally reach each other, using the result that graphs containing a  $C_4$  with n vertices can be temporally labeled with 2n-4 labels (see Theorem 5). Since we assume (G, R, k-1) is a NO instance of MSL it follows that k = 2n - 4 and hence this can only happen if k is even.

Now we prove that there exists a labeling  $\lambda'$  of size k for G such that there are two trees  $H_{r^*}^+, H_{r^*}^-$  such that  $H_{r^*}^+$  is a minimum subgraph of H and  $\lambda_{r^*}^+$  a minimum sublabeling of  $\lambda'$  for  $H_{r^*}^+$  such that  $r^*$  can temporally reach all vertices in  $R \setminus \{r^*\}$  in  $(H_{r^*}^+, \lambda_{r^*}^+)$  and  $H_{r^*}^-$  is a minimum subgraph of H and  $\lambda_{r^*}^-$  a minimum sublabeling of  $\lambda'$  for  $H_{r^*}^-$  such that each vertex in  $R \setminus \{r^*\}$  can temporally reach  $r^*$  in  $(H_{r^*}^-, \lambda_{r^*}^-)$ , and  $|E(H_{r^*}^+)| + |E(H_{r^*}^-)| - |E_{r^*}^*| = k - x$  for some  $x \ge 0$  and  $|E_{r^*}^*| \le x + 1.$ 

Let  $H_{r^*}^+, H_{r^*}^-$  be two trees such that  $H_{r^*}^+$  be a minimum subgraph of H and  $\lambda_{r^*}^+$  a minimum sublabeling of  $\lambda'$  for  $H_{r^*}^+$ such that  $r^*$  can temporally reach all vertices in  $R \setminus \{r^*\}$  in  $(H_{r^*}^+, \lambda_{r^*}^+)$  and  $H_{r^*}^-$  be a minimum subgraph of H and  $\lambda_{r^*}^-$  a minimum sublabeling of  $\lambda'$  for  $H_{r^*}^-$  such that each vertex in  $R \setminus \{r^*\}$  can temporally reach  $r^*$  in  $(H_{r^*}^-, \lambda_{r^*}^-)$ . Furthermore, let  $|E(H_{r^*}^+)| + |E(H_{r^*}^-)| - |E_{r^*}^*| = k - x$  for some  $x \ge 0$ . We will argue that by slightly modifying the labeling  $\lambda$  (and with that  $\lambda_{r^*}^+$ and  $\lambda_{r^*}^-$ , that way ultimately obtaining  $\lambda'$ ) and  $H_{r^*}^+$ ,  $H_{r^*}^-$ , we achieve that  $|E(H_{r^*}^+)| + |E(H_{r^*}^-)| - |E_{r^*}^*| = k - x'$  for some  $x' \ge 0$ and either  $|E_{r^*}^*| \le x' + 1$  or  $|E_{r^*}^*| \le x' + 2$ . We will argue that in the former case, we must have that k is odd, and in the latter case we must have that k is even. Note that if  $|E_{r^*}^*| = 1$  we are done, hence assume from now on that  $|E_{r^*}^*| \ge 2$ .

We consider several cases. For the sake of presentation of the next cases, define the head of a temporal path as the last vertex visited by the path and the extended head of a temporal path as the last two vertices visited by the path. Furthermore, define the tail of a temporal path as the first vertex visited by the path and the extended tail of a temporal path as the first two vertices visited by the path.

**Case A.** Assume there is a temporal path P from  $r^*$  to some  $r \in R \setminus \{r^*\}$  in  $H_{r^*}^+$  that traverses two edges in  $E_{r^*}^*$ . Let  $e, e' \in E_{r^*}^*$  with  $e \neq e'$  such that there is a temporal path P from  $r^*$  to some  $r \in R \setminus \{r^*\}$  in  $H_{r^*}^+$  that traverses w.l.o.g. first eand then e' and a maximum number  $\alpha$  of edges lies between them in P and the distance  $\beta$  between  $r^*$  and e is minimum. Note that this implies that  $\lambda_{r*}^+(e) < \lambda_{r*}^+(e')$ .

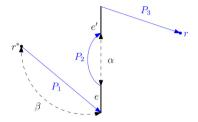
In the following we analyse several cases. In some of them we can deduce that the labeling  $\lambda$  must use labels that are not present in  $\lambda_{r^*}^+$  or  $\lambda_{r^*}^-$  that are unique to that case. This implies that for each of these cases we can attribute one label outside of  $\lambda_{r*}^+$  and  $\lambda_{r*}^-$  to edge e or e'.

In some other cases we describe modifications that do not increase  $|E(H_{r^*}^+) \cup E(H_{r^*}^-)|$  and either

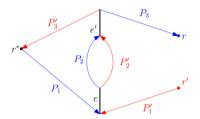
- strictly decrease  $\beta$ , or
- strictly decrease  $\alpha$  and not increase  $\beta$ , or
- strictly decrease  $|E_{r^*}^*|$  and not increase  $\alpha$  and  $\beta$ ,

while preserving that

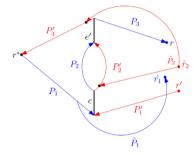
- $H_{r^*}^+$  and  $H_{r^*}^+$  are trees with leaves in R, and  $\lambda_{r^*}^+$  and  $\lambda_{r^*}^-$  assign at most one label per edge.



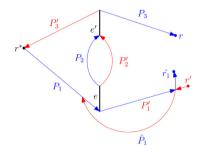
(a) Case A: an example of a path P from  $r^*$  in  $H_{r^*}^+,$  that traverses  $e,e'\in E_{r^*}^*.$ 



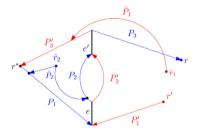
(b) Case A-1: an example of P in  $H_{r^*}^+$  and P' in  $H_{r^*},$  that share  $e,e'\in E_{r^*}^*.$ 



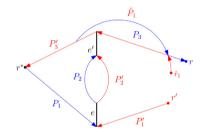
(c) Case A-1-i:  $P^*$  from  $\hat{r}_2$  to  $\hat{r}_1$  either uses no labels from  $\lambda_{r^*}^+$  or no from  $\lambda_{r^*}^-$ .



(d) Modification of Case A-1-i.



(e) Case A-1-ii:  $P^*$  from  $\hat{r}_1$  to  $\hat{r}_2$  either uses no labels from  $\lambda_{r^*}^+$  or no from  $\lambda_{r^*}^-$ .



(f) Modification of Case A-1-ii.

**Fig. 9.** Cases A-1 – A-1-ii, where *blue* color corresponds to the labeling  $\lambda_{r*}^+$  and *red* to  $\lambda_{r*}^-$ .

Whenever a modification satisfies the above requirements it is clear that it can only be applied a finite number of times. Whenever we describe a case that requires modifications that do not satisfy the above requirements, we explicitly show that these modifications can only be applied a finite number of times as well. Overall this then shows that after a finite number of modifications, none of the described cases will apply.

We partition the temporal path P into the part  $P_1$  from  $r^*$  to e, the part consisting of e itself, the part  $P_2$  between e and e', the part consisting of e' itself, and the part  $P_3$  from e' to e. Now in  $H_{r^*}^-$  we can have two different scenarios. For illustrations of all variations of Case A see Figs. 9 to 13.

**Case A-1.** There is a temporal path P' from some  $r' \in R \setminus \{r^*\}$  to  $r^*$  in  $H_{r^*}^-$  that traverses both e and e'. Note that this implies that e is traversed before e'.

We partition the temporal path P' into the part  $P'_1$  from r' to e, the part consisting of e itself, the part  $P'_2$  between e and e', the part consisting of e' itself, and the part  $P'_3$  from e' to  $r^*$ .

The analysis of each one follows from the observation that the labels in  $P_3'$  are larger than the ones in  $P_1$ .

Case A-1-i. Assume there is a path  $\hat{P}_1$  in  $H_{r^*}^+$  starting at a vertex that is visited by  $P_1$  and ending at  $\hat{r}_1 \in R \setminus \{r^*\}$  such that  $\hat{r}_1 = r'$  or  $\hat{P}_1$  and  $P'_1$  intersect in a vertex. For our analysis, we treat these two cases the same since in both cases we can assume that r' can reach  $\hat{r}_1$ , in the latter through the intersection point. If there is a path  $\hat{P}_2$  in  $H_{r^*}^-$  starting at some  $\hat{r}_2 \in R \setminus \{r^*, r'\}$  and ending at the extended tail of  $P'_2$  or  $P'_3$ , then the temporal path  $P^*$  in  $(G, \lambda)$  from  $\hat{r}_2$  to  $\hat{r}_1$  either uses no labels from  $\lambda_{r^*}^+$  or no from  $\lambda_{r^*}^-$ .

**Case A-1-ii.** Assume there is a path  $\hat{P}_1$  in  $H_{r^*}^-$  starting at  $\hat{r}_1 \in R \setminus \{r^*\}$  and ending at a vertex that is visited by  $P_3'$ , such that  $\hat{r}_1 = r$  or  $\hat{P}_1$  and  $P_3$  intersect in a vertex. Again for our analysis, we treat these two cases the same since in both cases

we can assume that  $\hat{r}_1$  can reach r, in the latter through the intersection point. If there is a path  $\hat{P}_2$  in  $H_{r^*}^+$  starting at the extended tail of  $P_1$  or  $P_2$  and ending at some  $\hat{r}_2 \in R \setminus \{r^*, r\}$ , then the temporal path  $P^*$  in  $(G, \lambda)$  from  $\hat{r}_1$  to  $\hat{r}_2$  either uses no labels from  $\lambda_{r^*}^+$  or no from  $\lambda_{r^*}^-$ .

Assume that one of the above two applies. We assume that there is no path  $\hat{P}_2$  in  $H_{r^*}^-$  starting at some  $\hat{r}_2 \in R \setminus \{r^*, r'\}$  and ending at the extended tail of  $P_2'$  or  $P_3'$  in Case A-1-i and that there is no path  $\hat{P}_2$  in  $H_{r^*}^+$  starting at the extended tail of  $P_1$  or  $P_2$  and ending at some  $\hat{r}_2 \in R \setminus \{r^*, r\}$ , since in both cases we can directly deduce that we need labels outside of  $\lambda_{r^*}^+$  and  $\lambda_{r^*}^-$ . Then we modify  $\lambda$  in the following way without changing its connectivity properties. First, we scale all labels in  $\lambda$  by a factor of |V|.

The idea is first to essentially switch the roles of  $P'_1$  and  $\hat{P}_1$  in Case A-1-i and switch the roles of  $P_3$  and  $\hat{P}_1$  in Case A-1-ii. Assume Case A-1-i applies.

- We remove  $\hat{P}_1$ 's edges and labels from  $H_{r^*}^+$  and  $\lambda_{r^*}^+$ , respectively, add  $\hat{P}_1$ 's edges to  $H_{r^*}^-$ . Add the edges between the (original) tail of  $\hat{P}_1$  to e to  $H_{r^*}^-$  and add the respective labels for those edges from  $\lambda_{r^*}^+$  also to  $\lambda_{r^*}^-$ . Add new labels for the edges of  $\hat{P}_1$  to  $\lambda_{r^*}^-$  such that there are temporal paths from r' to  $r^*$  that does use edges from  $P_1'$ .
- We remove  $P'_1$ 's edges and labels from  $H^-_{r^*}$  and  $\lambda^-_{r^*}$ , respectively, add  $P'_1$ 's edges to  $H^+_{r^*}$ , and add new labels for the edges of  $P'_1$  to  $\lambda^+_{r^*}$  such that there is a temporal path from  $r^*$  to r'.

Now assume Case A-1-ii applies. We make analogous modifications.

- We remove  $\hat{P}_1$ 's edges and labels from  $H_{r^*}^-$  and  $\lambda_{r^*}^-$ , respectively, add  $\hat{P}_1$ 's edges to  $H_{r^*}^+$ . Add the edges from the head of  $\hat{P}_1$  to e' to  $H_{r^*}^+$  and add the respective labels for those edges from  $\lambda_{r^*}^-$  also to  $\lambda_{r^*}^+$ . Add new labels for the edges of  $\hat{P}_1$  to  $\lambda_{r^*}^+$  such that there are temporal paths from  $r^*$  to r that does use edges from  $P_3$ .
- We remove  $P_3$ 's edges and labels from  $H_{r^*}^+$  and  $\lambda_{r^*}^+$ , respectively, add  $P_3$ 's edges to  $H_{r^*}^-$ , and add new labels for the edges of  $P_3$  to  $\lambda_{r^*}^-$  such that there are temporal paths from r to  $r^*$ .

Note that after the modifications  $H_{r^*}^+$  and  $H_{r^*}^-$  are still trees, and  $\lambda_{r^*}^+$  and  $\lambda_{r^*}^-$  still assign at most one label per edge. Furthermore, we have that the modification do not increase the sum of edges in both trees  $|E(H_{r^*}^+) \cup E(H_{r^*}^-)|$ . Note that these modifications potentially increase  $|E_{r^*}^*|$  and  $\alpha$ . However, note that in both cases we strictly decrease  $\beta$ . From now on assume that Cases A-1-i and A-1-ii do not apply.

We start with three further subcases. The analysis of each one follows from the observation that the labels in  $P'_3$  are larger than the ones in  $P_1$ .

**Case A-1-iii.** Assume there is a path  $\hat{P}$  in  $H_{r^*}^+$  starting at a vertex that is visited by  $P_1$  but is different from its tail and extended head and ending at some  $\hat{r} \in R \setminus \{r^*, r\}$ . Then the temporal path  $P^*$  in  $(G, \lambda)$  from r' to  $\hat{r}$  needs at least one label that is not contained in  $\lambda_{r^*}^+$  or  $\lambda_{r^*}^-$ . More specifically,  $P^*$  either uses no labels from  $\lambda_{r^*}^+$  or no from  $\lambda_{r^*}^-$ .

**Case A-1-iv.** Assume there is a path  $\hat{P}$  in  $H_{r^*}^-$  starting at some  $\hat{r} \in R \setminus \{r^*, r'\}$  and ending at a vertex that is visited by  $P_3'$  but is different from its extended tail and head. Then the temporal path  $P^*$  in  $(G, \lambda)$  from  $\hat{r}$  to r needs at least one label that is not contained in  $\lambda_{r^*}^+$  or  $\lambda_{r^*}^-$ . More specifically,  $P^*$  either uses no labels from  $\lambda_{r^*}^+$  or no from  $\lambda_{r^*}^-$ .

Case A-1-v. Assume there is a path  $\hat{P}_1$  in  $H_{r^*}^+$  starting at a vertex that is visited by  $P_2$  but is different from its tail and extended head and ending at some  $\hat{r}_1 \in R \setminus \{r^*, r\}$ . Furthermore, assume there is a path  $\hat{P}_2$  in  $H_{r^*}^-$  starting at some  $\hat{r}_2 \in R \setminus \{r^*, r'\}$  and ending at a vertex that is visited by  $P_2'$  but is different from its extended tail and head. Then, if  $\hat{r}_2 \neq \hat{r}_1$  and  $P_2 \neq P_2'$ , or the starting vertex of  $\hat{P}_1$  is by at least two edges closer to e than the starting vertex of  $\hat{P}_2$ , the temporal path  $P^*$  in  $(G, \lambda)$  from  $\hat{r}_2$  to  $\hat{r}_1$  needs at least one label that is not contained in  $\lambda_{r^*}^+$  or  $\lambda_{r^*}^-$ . More specifically,  $P^*$  either uses no labels from  $\lambda_{r^*}^+$  or no from  $\lambda_{r^*}^-$ .

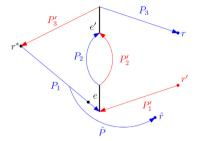
In the above three Cases A-1-iii to A-1-v we do not make any modifications, since we can directly deduce that we need labels outside of  $\lambda_{r^*}^+$  and  $\lambda_{r^*}^-$ . For the remainder of this case distinction, we assume that Cases A-1-iii to A-1-v do not apply. We can further observe the following using analogous arguments as above.

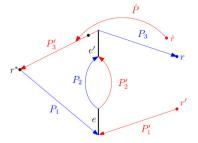
**Case A-1-vi.** Assume there is a path  $\hat{P}_1$  in  $H_{r^*}^+$  starting at the extended head of  $P_1$  and ending at some  $\hat{r}_1 \in R \setminus \{r^*, r, r'\}$ . If there is a path  $\hat{P}_2$  in  $H_{r^*}^-$  starting at some  $\hat{r}_2 \in R \setminus \{r^*, r'\}$  and ending at a vertex from  $P_2'$  that is not its tail or a vertex from  $P_3'$ , then, if  $\hat{r}_2 \neq \hat{r}_1$ , the temporal path  $P^*$  in  $(G, \lambda)$  from  $\hat{r}_2$  to  $\hat{r}_1$  either uses no labels from  $\lambda_{r^*}^+$  or no from  $\lambda_{r^*}^-$ .

**Case A-1-vii.** Assume there is a path  $\hat{P}_1$  in  $H_{r^*}^-$  starting at some  $\hat{r}_1 \in R \setminus \{r^*, r, r'\}$  and ending at the extended tail of  $P_3'$ . If there is a  $\hat{P}_2$  in  $H_{r^*}^+$  starting at a vertex from  $P_1$  or a vertex from  $P_2$  that is not its head and ending at some  $\hat{r}_2 \in R \setminus \{r^*, r\}$ , then, if  $\hat{r}_1 \neq \hat{r}_2$ , the temporal path  $P^*$  in  $(G, \lambda)$  from  $\hat{r}_1$  to  $\hat{r}_2$  either uses no labels from  $\lambda_{r^*}^+$  or no from  $\lambda_{r^*}^-$ .

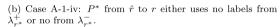
First, assume that Case A-1-vi or Case A-1-vii or none of them apply. Then we modify  $\lambda$  in the following way without changing its connectivity properties. First, we scale all labels in  $\lambda$  by a factor of |V|.

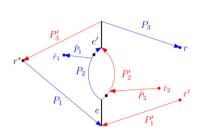
The idea is first to essentially switch the roles of  $P_1$  and  $P'_3$ .





(a) Case A-1-iii:  $P^*$  from r' to  $\hat{r}$  either uses no labels from  $\lambda_{r^*}^+$  or no from  $\lambda_{r^*}^-$ 

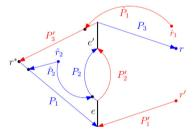




 $P_3$   $P_4$   $P_2$   $P_2$   $P_2$   $P_1$   $\hat{P}_2$   $\hat{P}_2$   $\hat{P}_2$   $\hat{P}_2$   $\hat{P}_1$ 

(c) Case A-1-v:  $P^*$  from  $\hat{r}_2$  to  $\hat{r}_1$  either uses no labels from  $\lambda_{r^*}^+$  or no from  $\lambda_{r^*}^-.$ 

(d) Case A-1-vi:  $P^*$  from  $\hat{r}_2$  to  $\hat{r}_1$  either uses no labels from  $\lambda_{r^*}^+$  or no from  $\lambda_{r^*}^-$ .



(e) Case A-1-vii:  $P^*$  from  $\hat{r}_1$  to  $\hat{r}_2$  either uses no labels from  $\lambda_{r^*}^+$  or no from  $\lambda_{r^*}^-$ .

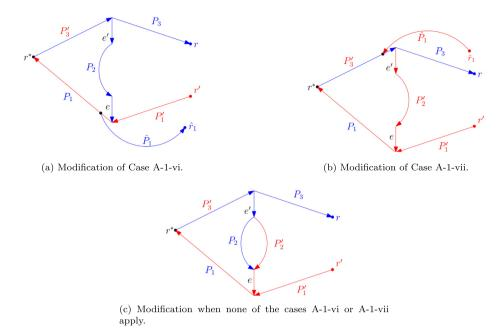
**Fig. 10.** Cases A-1-iii – A-1-vii, where *blue* color corresponds to the labeling  $\lambda_{r*}^+$  and *red* to  $\lambda_{r*}^-$ .

- We remove  $P_1$ 's edges and labels from  $H_{r^*}^+$  and  $\lambda_{r^*}^+$ , respectively, add  $P_1$ 's edges to  $H_{r^*}^-$ , and add new labels for the edges of  $P_1$  to  $\lambda_{r^*}^-$  such that there are temporal paths from both endpoints of e to  $r^*$  that only use the new labels.
- We remove  $P_3$ 's edges and labels from  $H_{r^*}^-$  and  $\lambda_{r^*}^-$ , respectively, add  $P_3$ 's edges to  $H_{r^*}^+$ , and add new labels for the edges of  $P_3$  to  $\lambda_{r^*}^+$  such that there are temporal paths from  $r^*$  to both endpoints of e that only use the new labels.

In both modification above, we assume w.l.o.g. that the smallest and the largest label assigned to an edge of  $P_1$  by  $\lambda_{r^*}^+$  after the modification are equal the smallest and the largest label, respectively, assigned to an edge of  $P_3'$  by  $\lambda_{r^*}^+$  after the modification. Symmetrically, we assume w.l.o.g. that the smallest and the largest label assigned to an edge of  $P_3'$  by  $\lambda_{r^*}^-$  before the modification are equal the smallest and the largest label, respectively, assigned to an edge of  $P_1$  by  $\lambda_{r^*}^-$  after the modification. Note that now there is a path from  $r^*$  to r in  $(H_{r^*}^+, \lambda_{r^*}^+)$  that does not use edges e and e'. Furthermore, there is a path from r' to  $r^*$  in  $(H_{r^*}^-, \lambda_{r^*}^-)$  that does not use edges e and e'.

Now we have to adjust labels on e, e',  $P_2$ , and  $P'_2$ , depending on whether Case A-1-vi, Case A-1-vii or none of them apply.

• If Case A-1-vi applies, then we remove e, e', and the edges of  $P_2'$  and their labels from  $H_{r^*}^-$  and  $\lambda_{r^*}^-$ , respectively. Furthermore, we exchange the labels of e and e' and the edges of  $P_2$  assigned by  $\lambda_{r^*}^+$  in a way that there is a temporal path from  $r^*$  to  $\hat{r}_1$  (see Case A-1-vi) in  $(H_{r^*}^+, \lambda_{r^*}^+)$ .



**Fig. 11.** Modifications for cases A-1-vi – A-1-vii, where *blue* color corresponds to the labeling  $\lambda_r^+$  and red to  $\lambda_r^-$ .

- If Case A-1-vii applies, then we remove e, e', and the edges of  $P_2$  and their labels from  $H_{r^*}^+$  and  $\lambda_{r^*}^+$ , respectively. Furthermore, we exchange the labels of e and e' and the edges of  $P_2'$  assigned by  $\lambda_{r^*}^-$  in a way that there is a temporal path from  $\hat{r}_1$  (see Case A-1-vii) to  $r^*$  in  $(H_{r^*}^-, \lambda_{r^*}^-)$ .
- If none of the Cases A-1-vi and A-1-vii apply, then we remove e its labels from  $H_{r^*}^+$  and  $\lambda_{r^*}^+$ , respectively, and we remove e' its labels from  $H_{r^*}^-$  and  $\lambda_{r^*}^-$ , respectively. We modify the labels of  $P_2$  assigned by  $\lambda_{r^*}^+$  is a way that all terminals that were reachable from  $r^*$  before the modifications can now be reached via e'. We modify the labels of  $P_2'$  assigned by  $\lambda_{r^*}^-$  is a way that all terminals that could reach  $r^*$  before the modifications can now reach  $r^*$  via e.

Note that after the modifications  $H_{r^*}^+$  and  $H_{r^*}^-$  are still trees, and  $\lambda_{r^*}^+$  and  $\lambda_{r^*}^-$  still assign at most one label per edge. Furthermore, we have that the modification do not increase the sum of edges in both trees  $|E(H_{r^*}^+) \cup E(H_{r^*}^-)|$ . Lastly, and most importantly, we have that at least one of  $H_{r^*}^+$  and  $H_{r^*}^-$  does contain both edges e and e'. It follows that we strictly decrease  $|E_{r^*}^+|$  without increasing  $\alpha$ .

It follows that after exhaustively performing the above modifications we have that if Case A-1 applies, then one of the Cases A-1-iii to A-1-v has to apply.

**Case A-2.** There are two temporal paths P', P'' from some r',  $r'' \in R \setminus \{r^*\}$ , respectively, to  $r^*$  in  $H^-_{r^*}$  such that P' traverses e and P'' traverses e'. We consider several different subcases. Let e = uv and let u be the vertex that is closer to  $r^*$  in  $H^+_{r^*}$ . Partition P' into  $P'_1$  from  $P'_2$  fr

**Case A-2-i.** Assume the head of  $P'_1$  is v.

We remove e and its labels from  $H_{r^*}^-$  and  $\lambda_{r^*}^-$ , respectively. To obtain a new path in  $(H_{r^*}^-, \lambda_{r^*}^-)$ , we traverse  $P_1'$ , then traverse  $P_2$  (by modifying  $\lambda_{r^*}^-$  on  $P_1'$  accordingly) which lets us reach P'' and then we traverse P'' to reach  $r^*$ .

Note that after the modifications  $H_{r^*}^-$  is still a tree and  $\lambda_{r^*}^-$  still assign at most one label per edge. However, the size of  $E_{r^*}^*$  changes, in particular it can increase, but the maximal number  $\alpha$  of edges between two edges from  $E_{r^*}^*$  in P decreases by one.

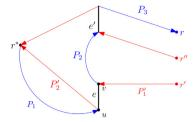
**Case A-2-ii.** Assume the head of  $P_1'$  is u. Assume there is a path  $\hat{P}$  in  $H_{r^*}^+$  starting at a vertex that is visited by  $P_1$  but is different from its tail and extended head and ending at some  $\hat{r} \in R \setminus \{r^*, r\}$ , such that  $\hat{r} = r'$  or  $\hat{P}$  and  $P_1'$  intersect in a vertex. For our analysis, we treat these two cases the same since in both cases we can assume that r' can reach  $\hat{r}$ , in the latter through the intersection point.

**Case A-2-ii(a).** Furthermore, assume there is a path  $\hat{P}'$  in  $H_{r^*}^-$  starting at some  $\hat{r}' \in R \setminus \{r^*, r'\}$  and ending at a vertex that is visited by  $P_2'$ . Then the temporal path  $P^*$  in  $(G, \lambda)$  from  $\hat{r}'$  to r' either uses no labels from  $\lambda_{r^*}^+$  or no from  $\lambda_{r^*}^-$ .

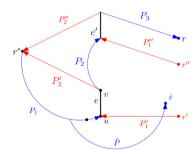
**Case A-2-ii(b).** Furthermore, assume there is a path  $\hat{P}''$  in  $H_{r^*}^-$  starting at some  $\hat{r}'' \in R \setminus \{r^*, r'\}$  and ending at a vertex that is visited by  $P_2''$ . Then the temporal path  $P^*$  in  $(G, \lambda)$  from  $\hat{r}''$  to r' either uses no labels from  $\lambda_{r^*}^+$  or no from  $\lambda_{r^*}^-$ .

Assume that Cases A-2-ii(a) and (b) do not apply. Then we modify  $\lambda$  in the following way without changing its connectivity properties. First, we scale all labels in  $\lambda$  by a factor of |V|.

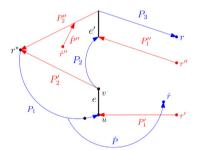
The idea is to essentially switch the roles of  $\hat{P}$  and  $P'_2$ .



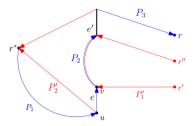
(a) Example of Case A-2-i.



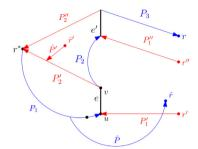
(c) Example of Case A-2-ii.



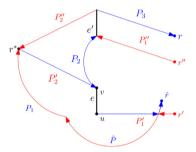
(e) Case A-2-ii(b);  $P^*$  from  $\hat{r}''$  to r' either uses no labels from  $\lambda_{r^*}^+$  or no from  $\lambda_{r^*}^-$  .



(b) Modification of Case A-2-i.

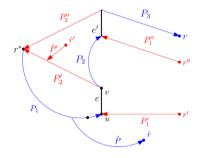


(d) Case A-2-ii(a):  $P^*$  from r' to r' either uses no labels from  $\lambda_{r^*}^+$  or no from  $\lambda_{r^*}^-$ .

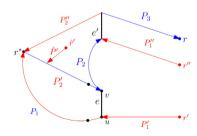


(f) Modification of Case A-2-ii when A-2-ii(a) and A-2-ii(b) do not apply.

**Fig. 12.** Cases A-2-i – A-2-ii, where *blue* color corresponds to the labeling  $\lambda_{r^*}^+$  and *red* to  $\lambda_{r^*}^-$ .



(a) Case A-2-iii:  $P^*$  from  $\hat{r}'$  to r either uses no labels from  $\lambda_{r^*}^+$  or no from  $\lambda_{r^*}^-$  .



(b) Modification of Case A-2-iii.

**Fig. 13.** Case A-2-iii, where *blue* color corresponds to the labeling  $\lambda_{r^*}^+$  and *red* to  $\lambda_{r^*}^-$ .

• We remove  $P_1$ 's and  $\hat{P}$ 's edges and labels from  $H_{r^*}^+$  and  $\lambda_{r^*}^+$ , respectively, add  $\hat{P}$ 's edges to  $H_{r^*}^-$ . Add the edges from the tail of  $\hat{P}$  to  $r^*$  to  $H_{r^*}^-$  and add labels for those edges to  $H_{r^*}^+$  such that there is a path from T' to T' in  $H_{r^*}^-$  that uses the newly added labels.

• We remove  $P_1'$ 's and  $P_2'$ 's edges and labels from  $H_{r^*}^-$  and  $\lambda_{r^*}^-$ , respectively, add  $P_1'$ 's and  $P_2'$ 's edges to  $H_{r^*}^+$ , and add new labels for the edges of  $P_1'$  and  $P_2'$  to  $\lambda_{r^*}^+$  such that there is temporal path from  $r^*$  to  $\hat{r}$  in  $(H_{r^*}^+, \lambda_{r^*}^+)$ .

Note that after the modifications  $H_{r^*}^+$  and  $H_{r^*}^-$  are still trees, and  $\lambda_{r^*}^+$  and  $\lambda_{r^*}^-$  still assign at most one label per edge. Furthermore, we have that the modification do not increase the sum of edges in both trees  $|E(H_{r^*}^+) \cup E(H_{r^*}^-)|$ . Lastly, and most importantly, we have that the path from  $r^*$  to r in  $H_{r^*}^+$  does not contain both edges e and e'. It follows that we decreased  $\alpha$ .

Case A-2-iii. Assume the head of  $P'_1$  is u. Assume there is a path  $\hat{P}$  in  $H^+_{r^*}$  starting at a vertex that is visited by  $P_1$  but is different from its tail and extended head and ending at some  $\hat{r} \in R \setminus \{r^*, r, r'\}$ . Then the temporal path  $P^*$  in  $(G, \lambda)$  from r' to  $\hat{r}$  either uses no labels from  $\lambda^+_{r^*}$  or no from  $\lambda^-_{r^*}$ . Furthermore, assume there is a path  $\hat{P}'$  in  $H^-_{r^*}$  starting at some  $\hat{r}' \in R \setminus \{r^*, r'\}$  and ending at a vertex that is visited by  $P'_2$  but is different from its extended tail and head. Then the temporal path  $P^*$  in  $(G, \lambda)$  from  $\hat{r}'$  to r either uses no labels from  $\lambda^+_{r^*}$  or no from  $\lambda^-_{r^*}$ .

We again modify  $\lambda$  in a way that does not change its connectivity properties. First, we scale all labels in  $\lambda$  by a factor of |V|. We essentially switch the roles of  $P_1$  and  $P_2'$ .

We remove  $P_1$ 's edges and labels from  $H_{r^*}^+$  and  $\lambda_{r^*}^+$ , respectively, add  $P_1$ 's edges to  $H_{r^*}^-$ , and add new labels for the edges of  $P_1$  to  $\lambda_{r^*}^-$  such that there are temporal paths from both endpoints of e to  $r^*$  that only use the new labels. We remove  $P_2'$ 's edges and labels from  $H_{r^*}^-$  and  $\lambda_{r^*}^-$ , respectively, add  $P_2'$ 's edges to  $H_{r^*}^+$ , and add new labels for the edges of  $P_2'$  to  $\lambda_{r^*}^+$  such that there are temporal paths from  $r^*$  to both endpoints of e that only use the new labels.

Note that now there is a path from  $\hat{r}'$  to  $r^*$  in  $(H^-_{r^*}, \lambda^-_{r^*})$  that does not use edge e. Further note that after the modifications  $H^+_{r^*}$  and  $H^-_{r^*}$  are still trees, and  $\lambda^+_{r^*}$  and  $\lambda^-_{r^*}$  still assign at most one label per edge. Furthermore, we have that the modification do not increase the sum of edges in both trees  $|E(H^+_{r^*}) \cup E(H^-_{r^*})|$ . It follows that we strictly decrease  $|E^*_{r^*}|$  without increasing  $\alpha$ .

Now consider the case where we have a temporal path P from some  $r \in R \setminus \{r^*\}$  to  $r^*$  in  $H_{r^*}^-$  that traverses both e and e' and two temporal paths  $P_1, P_2$  from  $r^*$  to some  $r_1, r_2 \in R \setminus \{r^*\}$ , respectively, in  $H_{r^*}^+$  such that  $P_1$  traverses e and  $P_2$  traverses e'. This case is analogous to the previously discussed case.

From now on we assume that Case A-2 does not apply.

**Case B.** From now on we assume that none of the above described cases apply. This means that there is no path from  $r^*$  to some  $r \in R \setminus \{r^*\}$  in  $H_{r^*}^+$  that traverses both e and e' and there is no path from some  $r' \in R \setminus \{r^*\}$  to  $r^*$  in  $H_{r^*}^-$  that traverses both e and e'. It follows that for every  $e \in E_{r^*}^*$  we have a path in  $H_{r^*}^+$  from  $r^*$  to some  $r \in R \setminus \{r^*\}$  that only traverses e from the edges in  $E_{r^*}^*$  and we have a path in  $H_{r^*}^-$  from some  $r' \in R \setminus \{r^*\}$  to  $r^*$  that only traverses e from the edges in  $E_{r^*}^*$ . All the following cases are illustrated in Fig. 14.

**Case B-1.** Let  $e, e' \in E_{r^*}^*$  and let  $P_1$  be a path in  $H_{r^*}^+$  from  $r^*$  to some  $r_1 \in R \setminus \{r^*\}$  that only traverses e from the edges in  $E_{r^*}^*$  and let  $P_2$  be a path in  $H_{r^*}^-$  from some  $r_2 \in R \setminus \{r^*\}$  to  $r^*$  that only traverses e from the edges in  $E_{r^*}^*$ . Let  $P_1'$  be a path in  $H_{r^*}^+$  from  $r^*$  to some  $r_1' \in R \setminus \{r^*\}$  that only traverses e' from the edges in  $E_{r^*}^*$  and let  $P_2'$  be a path in  $H_{r^*}^-$  from some  $r_2' \in R \setminus \{r^*\}$  to  $r^*$  that only traverses e' from the edges in  $E_{r^*}^*$ .

Consider the case where all choices of  $P_1$ ,  $P_2$ ,  $P_1'$ ,  $P_2'$  with the above properties we have  $r_1 = r_2'$  or  $P_1$  and  $P_2'$  intersect in a vertex after they traversed e and e', respectively. Again for our analysis, we treat these two cases the same since in both cases we can assume that  $r_2'$  can reach  $r_1$ , in the latter through the intersection point. The case where all choices of  $P_1$ ,  $P_2$ ,  $P_1'$ ,  $P_2'$  with the above properties we have  $r_1' = r_2$  or  $P_1'$  and  $P_2$  intersect in a vertex after they traversed e' and e, respectively, is symmetric.

Fix temporal paths  $P_1$ ,  $P_2$ ,  $P'_1$ ,  $P'_2$  with the above properties and  $r_1 = r'_2$  or  $P_1$  and  $P'_2$  intersect in a vertex after they traversed e and e', respectively. Let  $\hat{P}_1$  be the path segment from e to the first vertex included in  $P'_2$  (excluding e) and let  $\hat{P}'_2$  be the path segment from the last vertex included in  $P_1$  to e' (excluding e').

**Case B-1-i.** Assume  $|\hat{P}_1| \leq |\hat{P}_2'|$  (the opposite case is symmetric) and  $|\hat{P}_1| + |\hat{P}_2'| \geq 3$  (not both paths are only a single edge). We remove  $\hat{P}_2'$ 's edges and e and the corresponding labels from  $H_{r^*}^-$  and  $\lambda_{r^*}^-$ , respectively, such that there is a temporal path from  $r_2'$  to e that uses the new labels.

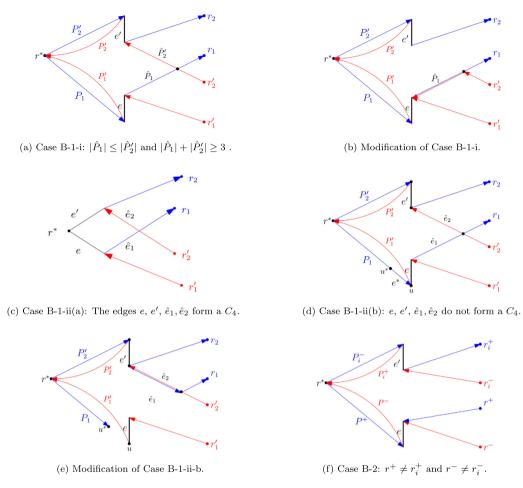
Note that after the modifications  $H_{r^*}^+$  and  $H_{r^*}^-$  are still trees, and  $\lambda_{r^*}^+$  and  $\lambda_{r^*}^-$  still assign at most one label per edge. Furthermore, we have that the modification do not increase the sum of edges in both trees  $|E(H_{r^*}^+) \cup E(H_{r^*}^-)|$ . Lastly, and most importantly, we have that at least one of  $H_{r^*}^+$  and  $H_{r^*}^-$  does contain both edges e and e'.

**Case B-1-ii.** Assume  $|\hat{P}_1| = |\hat{P}_2'| = 1$ , that is, both paths are only a single edge  $\hat{e}_1$  and  $\hat{e}_2$ , respectively.

**Case B-1-ii(a).** The edges e, e',  $\hat{e}_1$ , and  $\hat{e}_2$  form a  $C_4$ . Then we are in the case that k is even. In this case we set  $\hat{e}_1$  to be  $e^+$  and we set  $\hat{e}_2$  to be  $e^-$ . One of these two edges will be used to close the  $C_4$ , depending on whether which of  $H_{r^*}^+$  and  $H_{r^*}^-$  has fewer edges. The edges e and e' stay in  $E_{r^*}^*$  and will be the only two edges for which we cannot account a label in  $\lambda$  that is not present in  $\lambda_{r^*}^+$  or  $\lambda_{r^*}^-$ . In this case we have that  $|E_{r^*}^*| \le x' + 2$  is fulfilled.

If Case B-1-ii(a) never applies, then we are in the case that k is odd and we have to be able to account a label in  $\lambda$  that is not present in  $\lambda_{r^*}^+$  or  $\lambda_{r^*}^-$  for all but one edge in  $E_{r^*}^*$ .

**Case B-1-ii(b).** The edges e, e',  $\hat{e}_1$ , and  $\hat{e}_2$  do not form a  $C_4$ . Let e = uv and e' = u'v' and let u and u' be the vertices closer to  $r^*$  in  $P_1$  and  $P_2'$ , respectively. Then this means there is either at least one edge  $e^*$  between  $r^*$  and u or between



**Fig. 14.** Cases B-1 – B-2, where blue color corresponds to the labeling  $\lambda_{r*}^+$  and red to  $\lambda_{r*}^-$ .

 $r^*$  and u'. Consider the case where  $e^*$  is between  $r^*$  and u and let  $e^* = uu^*$  for some vertex  $u^*$ . In this case  $e^*$  is contained

in  $H_{r^*}^+$ . The other case is symmetric. Let  $e^{**}$  be the edge between  $r^*$  and u in  $H_{r^*}^-$ , that is incident with u. Note that  $\lambda_{r^*}^+(e^*) < \lambda_{r^*}^+(e) < \lambda_{r^*}^-(e^{**})$ . We now make the following modification. We remove label  $\lambda_{r^*}^+(e^*)$  and add a new label to  $\hat{e}_2$  in  $\lambda_{r^*}^+$  that is chosen in a way that allows for a temporal path from  $r^*$  to  $r_1$  via e' and then  $\hat{e}_2$ .

Case B-2. Fix some  $e \in E_{r^*}^*$  and let  $P^+$  be a path in  $H_{r^*}^+$  from  $r^*$  to some  $r^+ \in R \setminus \{r^*\}$  that only traverses e from the edges in  $E_{r^*}^*$  and let  $P^-$  be a path in  $H_{r^*}^-$  from some  $r^- \in R \setminus \{r^*\}$  to  $r^*$  that only traverses e from the edges in  $E_{r^*}^*$ . For all  $e_i \in E_{r^*}^* \setminus \{e\}$  let  $P_i^+$  be a path in  $H_{r^*}^+$  from  $r^*$  to some  $r_i^+ \in R \setminus \{r^*\}$  that only traverses  $e_i$  from the edges in  $E_{r^*}^*$  and let  $P_i^-$  be a path in  $H_{r^*}^-$  from some  $r_i^- \in R \setminus \{r^*\}$  to  $r^*$  that only traverses  $e_i$  from the edges in  $E_{r^*}^*$ . Note that for all  $i \neq i'$  we have that  $r_i^+ \neq r_{i'}^+$  and  $r_i^- \neq r_{i'}^-$ . Now consider edge  $e_i$ . If  $\lambda_{r*}^+(e) \leq \lambda_{r*}^+(e_i)$ , then the temporal path in  $(G, \lambda)$  from  $r_i^-$  to  $r^+$  needs at least one label that is not contained in  $\lambda_{r*}^+$  or  $\lambda_{r*}^-$ . If  $\lambda_{r*}^+(e) > \lambda_{r*}^+(e_i)$ , then the temporal path in  $(G, \lambda)$  from  $r^-$  to  $r_i^+$  needs at least one label that is not contained in  $\lambda_{r*}^+$  or  $\lambda_{r*}^-$ . This implies, if Case B-1-ii(a) does not apply, that  $\lambda$  contains at least  $|E_{r^*}^*| - 1$  labels that are not contained in  $\lambda_{r^*}^+$  or  $\lambda_{r^*}^-$  and hence  $|E_{r^*}^*| \le x' + 1$ . If Case B-1-ii(a) applies, then  $\lambda$  contains at least  $|E_{r^*}^*| - 2$  labels that are not contained in  $\lambda_{r^*}^+$  or  $\lambda_{r^*}^-$  and hence  $|E_{r^*}^*| \le x' + 2$ .

This finishes the proof.  $\Box$ 

Having Lemma 15, we can now give our algorithm for MSL. As mentioned before, it uses an FPT-algorithm for STEINER Tree parameterized by the number of terminals [14] as a subroutine. Recall the definition of STEINER TREE.

## STEINER TREE

A static graph G = (V, E), a subset of vertices  $R \subseteq V$  and a positive integer k. **Input:** Is there a subtree of G that includes all the vertices of R and that contains at most k edges.

Let (G, R, k) be an instance of MSL. Note that if G is  $C_4$ -free, then Lemma 15 immediately implies that we can use an algorithm for STEINER TREE on the same input graph G with the same terminal vertices R and check whether the resulting solution subtree has at most  $k^* = \lceil (k+1)/2 \rceil$  edges. In the case where G contains  $C_4$ s, we have to determine first whether there is a  $C_4$  in G that can be labeled in an optimal labeling. Formally, we show the following.

**Theorem 16.** MSL is in FPT when parameterized by the number |R| of terminals.

**Proof.** Assume we have access to an algorithm  $\mathcal{A}$  for Steiner Tree that on input (G,R) outputs the size of a minimum solution, that is, an integer k such that (G,R,k) is a YES instance of Steiner Tree and (G,R,k-1) is a NO instance of Steiner Tree.

Let (G, R, k) be an instance of MSL and let  $k^* = \mathcal{A}(G, R)$ . For all  $C_4$ 's in G let  $k_{C_4} = \mathcal{A}(G, R \cup V(C_4))$ . If there exist a  $C_4$  in G such that  $k_{C_4} = k^*$ , then (G, R, k) is a YES instance of MSL if and only if  $k \ge 2k^* - 2$ . Otherwise (G, R, k) is a YES instance of MSL if and only if  $k > 2k^* - 1$ .

We first show correctness, then we analyse the running time.

 $(\Leftarrow)$ : Assume that our algorithm claims that (G, R, k) is a YES instance of MSL. We prove that in this case (G, R, k) is indeed a YES instance of MSL.

First, consider the case where there exists a  $C_4$  in G such that  $k_{C_4} = k^*$ . Then there exists a subtree of G (a not necessarily induced subgraph of G that is a tree) connecting all terminal vertices and containing three edges of the  $C_4$ . We add the missing edge of the  $C_4$  and label the subgraph using Theorem 5. This requires  $2k^* - 2$  labels and clearly afterwards all terminals can pairwise reach each other. Hence, we have that if  $k \ge 2k^* - 2$ , and then (G, R, k) is a YES instance of MSL.

Next, consider the case where there is no  $C_4$  in G such that  $k_{C_4} = k^*$ . Then there exist a subtree of G connecting all terminal vertices and containing  $k^*$  edges. We label this tree using Theorem 5. This requires  $2k^* - 1$  labels and clearly afterwards all terminals can pairwise reach each other. Hence, we have that if  $k \ge 2k^* - 1$ , and then (G, R, k) is a YES instance of MSL.

 $(\Rightarrow)$ : Assume that (G, R, k) is a YES instance of MSL. We prove that our algorithm correctly determines that (G, R, k) is a YES instance of MSL.

Let  $k_{\mathrm{opt}} \leq k$  such that  $(G, R, k_{\mathrm{opt}})$  is a YES instance of MSL and  $(G, R, k_{\mathrm{opt}} - 1)$  is a NO instance of MSL. By Lemma 15, we have that if  $k_{\mathrm{opt}}$  is odd, then there is a labeling  $\lambda$  of size  $k_{\mathrm{opt}}$  for G such that the edges labeled by  $\lambda$  form a tree H, and every leaf of H is a vertex in R. It is easy to see that H is a solution for the STEINER TREE instance (G, R). Hence,  $\mathcal{A}(G, R)$  outputs a lower bound  $k^*$  for the number of edges in H. Furthermore, since all leaves of H are terminals, we have that every vertex in  $(H, \lambda)$  can temporally reach every other vertex. By Theorem 5 we know that then  $\lambda$  needs  $2k^* - 1$  labels. This implies that  $k \geq k_{\mathrm{opt}} \geq 2k^* - 1$  and the algorithm correctly determines that (G, R, k) is a YES instance.

Now assume that  $k_{\text{opt}}$  is even. Then by Lemma 15 we have that there is a labeling  $\lambda$  of size  $k^*$  for G such that the edges labeled by  $\lambda$  form a graph H that is a tree H' with one additional edge that forms a  $C_4$ , and every leaf of H' is a vertex in R. For the  $C_4$  that is formed we have that  $\mathcal{A}(G,R\cup V(C_4))$  outputs a lower bound  $k^*$  for the number of edges in H'. Note that we have  $k^* \leq \mathcal{A}(G,R)$ , since otherwise  $2k^*-2>2\mathcal{A}(G,R)-1$ , which means by Theorem 5 that  $k_{\text{opt}}<2k^*-2$ . However, since all leaves of H' are terminals, we have that every vertex in  $(H,\lambda)$  can temporally reach every other vertex. Hence, Theorem 5 implies that  $k_{\text{opt}} \geq 2k^*-2$ . It follows that  $k_{\text{opt}} < 2k^*-2$  leads to a contradiction and we have  $k \geq k_{\text{opt}} \geq 2k^*-2$  and the algorithm correctly determines that (G,R,k) is a YES instance.

Running time: We can use the FPT-algorithm for Steiner Tree parameterized by the number of terminals by Dreyfus and Wagner [14] for algorithm  $\mathcal{A}$ , by trying out values for  $k^*$  from 1 until we find that  $(G,R,k^*)$  is a YES-instance of Steiner Tree or  $k < 2k^* - 1$ . Note that this increases the running time of the algorithm by Dreyfus and Wagner [14] only by a linear factor. Furthermore, we need to iterate over all  $C_4$ s in G (there are at most  $n^4$  of them). Each time we invoke  $\mathcal{A}(G,R\cup V(C_4))$ , we increase the number of terminals by at most four. It follows that overall we obtain an FPT running time for the number of terminals as a parameter.  $\square$ 

#### 4.3. Parameterized hardness of MASL

Note that, since MASL generalizes both MSL and MAL, NP-hardness of MASL is already implied by both Theorems 13 and 14. In this section, we prove that MASL is W[1]-hard when parameterized by the number k of labels, even if the restriction a on the age is a constant. Note that the number of terminals can be upper-bounded by a function of the number of labels, since by Theorem 5 we know that to temporally connect |R| at least 2|R| - 4 labels are necessary. Hence, our results also imply that MASL is W[1]-hard when parameterized by the number |R| of terminals, even if the restriction a on the age is a constant.

To show our parameterized hardness result, we provide a parameterized reduction from MULTICOLORED CLIQUE. This, together with Theorem 16, implies that MASL is strictly harder than MSL (parameterized by the number |R| of terminals), unless FPT = W[1].

**Theorem 17.** MASL is W[1]-hard when parameterized by the number k of labels, even if the restriction a on the age is a constant.

**Proof.** To prove that the MASL is W[1]-hard when parameterized by the number of labels, even if the restriction on the age is a constant, we provide a parameterized polynomial-time reduction from MULTICOLORED CLIQUE parameterized by the number of colors, which is W[1]-hard [20].

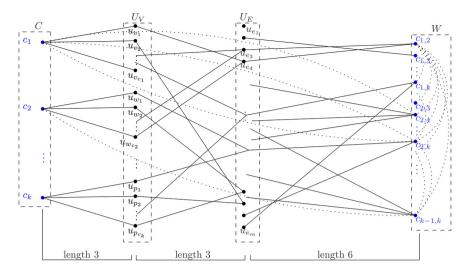


Fig. 15. Illustration of the MASL instance produced by the reduction presented in the proof of Theorem 17. For better readability, some paths among the vertices in W and paths among  $c_i \in C$  and  $c_{j,k} \in W$   $(i \neq j \neq k)$ , are not depicted.

## MULTICOLORED CLIQUE

Input: A static graph G = (V, E), a positive integer k, a vertex-coloring  $c : V(G) \to \{1, 2, \dots, k\}$ . **Question:** Does G have a clique of size k including vertices of all k colors?

Let (G, k, c) be an input of the MULTICOLORED CLIQUE problem and denote |V(G)| = n, |E(G)| = m. We construct  $(G^*, R^*, a^*, k^*)$ , the input of MASL using the following procedure (for an illustration see Fig. 15). The vertex set  $V(G^*)$ consists of the following vertices:

- a "color-vertex" corresponding to every color of V(G):  $C = \{c_i \mid i \in \{1, 2, \dots, k\}\}$
- a "vertex-vertex" corresponding to every vertex of  $G: U_V = \{u_v \mid v \in V(G)\}\$ ,
- an "edge-vertex" corresponding to every edge of  $G: U_E = \{u_e \mid e \in E(G)\},\$
- a "color-combination-vertex" corresponding to a pair of two colors of V(G):  $W = \{c_{i,j} \mid i, j \in \{1, 2, ..., k\}, i < j\}$ , and  $2n + 4m + 5m + \frac{11}{8}(k^4 2k^3 k^2 + 2k) + \frac{11}{2}(k^3 3k^2 + 2k)$  "dummy" vertices.

The edge set  $E(G^*)$  consists of the following edges:

- a path of length 3 (using 2 dummy vertices) between a color-vertex  $c_i$ , corresponding to the color i, and every vertexvertex  $u_v \in U_V$ , where v is of color i in V(G), i.e., c(v) = i,
- for every edge  $e = vw \in E(G)$ , where c(v) = i and c(w) = j, we connect the corresponding edge-vertex  $u_e$  with
  - the vertex-vertices  $u_v$  and  $u_w$ , each with a path of length 3 (using 2 dummy vertices),
  - the color-combination-vertex  $c_{i,j}$ , with a path of length 6 (using 5 dummy vertices),
- a path of length 12 (using 11 dummy vertices), between each pair of color-combination-vertices, and
- a path of length 12 (using 11 dummy vertices), between all pairs of color-vertices  $c_i$  and color-combination-vertices  $c_{i,k}$ , where  $i \notin \{j,k\}$ , i.e., we connect the color-vertex of color i with all color-combination vertices of pairs of color that do not include i.

We set  $R^* = C \cup W$ ,  $a^* = 12$  and  $k^* = 6k + 6(k^2 - k) + 6(k^2 - k) + 3(k^4 - 2k^3 - k^2 + 2k) + 12(k^3 - 3k^2 + 2k)$ . Note that  $k^* \in O(k^4)$ , hence the parameter number of labels of the MASL instance is upper-bounded by a function of k. Furthermore, observe that the restriction on the age is a constant. This finishes the construction. It is not hard to see that this construction can be performed in polynomial time. At the end  $G^*$  is a graph with  $3n + 10m + \frac{1}{2}(k^2 + k) + \frac{11}{8}(k^4 - 2k^3 - k^2 + 2k) + \frac{11}{2}(k^3 - 3k^2 + 2k)$ vertices and  $3n + 12m + \frac{3}{2}(k^4 - 2k^3 - k^2 + 2k) + 6(k^3 - 3k^2 + 2k)$  edges.

We claim that (G,k,c) is a YES instance of the MULTICOLORED CLIQUE if and only if  $(G^*,R^*,a^*,k^*)$  is a YES instance of the MASL.

(⇒): Assume (G, k, c) is a YES instance of the MULTICOLORED CLIQUE. Let  $S \subseteq V(G)$  be the set of vertices that form a multicolored clique in G. We construct a labeling  $\lambda$  for  $G^*$  that uses  $k^*$  labels, which are not larger than  $a^* = 12$ , and admits a temporal path between all vertices from  $R^*$  as follows.

Let  $U_S$  be the set of corresponding vertices to S in  $G^*$ . For each  $v \in S$  of color i we label the three edges connecting  $c_i$ to  $u_v$  with labels 1, 2, 3, one per each edge, in order to create temporal paths starting in  $c_i$  and with labels 12, 11, 10, one per each edge, in order to create temporal paths that finish in  $c_i$ . For every edge  $vw = e \in E$  with endpoints in S we label the path from both of its endpoint vertex-vertices  $u_v$ ,  $u_w$  to the edge-vertex  $u_e$  with labels 4, 5, 6, one per each edge, and with labels 9, 8, 7, one per each edge. This ensures the existence of both temporal paths between  $c_i$  and  $c_j$ . More precisely,  $(c_i, c_j)$ -temporal path (resp.  $(c_j, c_i)$ -temporal path) uses labels 1, 2, 3 to reach  $u_v$  (resp.  $u_w$ ), from where it continues with 4, 5, 6 to  $u_e$ , then with 7, 8, 9 reaches  $u_w$  (resp.  $u_v$ ) and finally with 10, 11, 12 it finishes in  $c_j$  (resp.  $c_i$ ). Note that since S is a multicolored clique then each vertex  $v' \in S$  is of a unique color i' and all vertices in S are connected. Therefore, using the above construction for all vertices in S, vertex  $c_i$  reaches and is reached by every other color vertex  $c_j$  through the vertex-vertex  $u_v$ . Even more, since there is an edge e connecting any two vertices  $v, w \in S$ , there is a unique edge-vertex  $u_e$  (and consequently a unique path), that is used for both temporal paths between vertex-vertices  $u_v, u_w$  and their corresponding color-vertices. The above construction clearly produces a temporal path (of length 12) between any two color-vertices. This construction uses  $2 \cdot 3$  labels between every color-vertex  $c_i$  and its unique vertex-vertex  $u_v$ , where  $v \in S$  and c(v) = i, and c(v) = i, and c(v) = i and c(v) = i

Now, let  $c_{i,j}$  and  $c_{i',j'}$  be two arbitrary color-combination-vertices. By the construction of  $G^*$  there is a unique path of length 12 connecting them, which we label with labels  $1, 2, \ldots, 12$  in both directions. This labeling uses  $2 \cdot 12$  labels for each pair of color-combination-vertices, hence all together we use  $24 \frac{|W|(|W|-1)}{2}$  labels, since  $|W| = {k \choose 2}$  this is equal to  $3(k^4 - 2k^3 - k^2 + 2k)$ .

Finally, let  $c_{i'}$  and  $c_{i,j}$  be two arbitrary color and color-combination-vertices, respectively. In the case when  $i' \notin \{i, j\}$  there is a unique path of length 12 in  $G^*$  between them (that uses only the dummy vertices). We label this path with labels  $1, 2, \ldots, 12$  in both directions. This procedure uses  $2 \cdot 12$  labels for each pair of such vertices, hence all together we use  $24k\binom{k-1}{2}$  labels, which equals  $12(k^3-3k^2+2k)$ . In the case when  $i' \in \{i, j\}$  (w.l.o.g. i'=i) we connect the vertices using the following path. In S there exists a unique vertex of color i, denote it v. By the definition of S there is also vertex  $w \in S$  of color j, which is connected to v with some edge, denote it e. Therefore, to obtain a  $(c_i, c_{i,j})$ -temporal path, we first reach  $u_v$  from  $c_i$  with labels 1, 2, 3, then continue to  $u_e$ , using labels 4, 5, 6, from where we continue to  $c_{i,j}$  using the labels  $7, 8, \ldots, 12$ . The  $(c_{i,j}, c_i)$ -temporal path uses the same edges, with labels in reversed order. This construction introduced  $2 \cdot 6$  new labels on the path of length 6 between the edge-vertex  $u_e$  and the color-combination-vertex  $c_{ij}$  and reused all labels on the  $(c_i, u_e)$ -temporal paths. Repeating this for every color-combination-vertex we use  $2 \cdot 6|W|$  new labels, since  $|W| = \binom{k}{2}$  this is equal to  $6(k^2 - k)$ .

All together  $\lambda$  uses  $6k + 6(k^2 - k) + 6(k^2 - k) + 3(k^4 - 2k^3 - k^2 + 2k) + 12(k^3 - 3k^2 + 2k)$  labels.

 $(\Leftarrow)$ : Assume that  $(G^*, R^*, a^*, k^*)$  is a YES instance of the MASL and let  $\lambda$  be the corresponding labeling of  $G^*$ . Before we construct a multicolored clique for G, we prove that the distance between any two terminal vertices from  $R^*$  in  $G^*$  is

**Case A.** Let  $c_i, c_j \in C$  be two arbitrary color-vertices and let e be an edge in G with endpoints of color i and j, i.e.,  $e = v w \in E(G)$  and c(v) = i, c(w) = j. There are two options on how to reach  $c_j$  from  $c_i$ . One when the path connecting them passes through the set  $U_E$  and the other, when it passes through the set W.

**Case A-1.** If the path passes through the set E, we must first go through a vertex-vertex  $u_v$ , then we go to the edge-vertex  $u_e$ , continue to the vertex-vertex  $u_w$  and finish in  $c_j$ . Since all these vertices are connected with a path of length 3, we get that the distance of the whole  $(c_i, c_j)$ -path is 12.

**Case A-2.** If the path passes through the set W, then we must go through the color-combination-vertex  $c_{i,j}$ . Since the path between any color-vertex and color-combination-vertex is of length 12 (we prove this in the following paragraph), the whole  $(c_i, c_j)$ -path is of length 24.

Therefore, the shortest path connecting two color-vertices is of length 12 and must go through the appropriate edge-vertex.

**Case B.** Let  $c_{i,j}$  and  $c_{i'}$  be two arbitrary vertices from the color-combination-vertices and color-vertices. We distinguish two cases

**Case B-1.** First, when  $i' \notin \{i, j\}$ . Then, by the construction of  $G^*$ , there exists a direct path of length 12, connecting them. Any other  $(c_{i'}, c_{i,j})$ -path must either go from  $c_{i'}$  to some color-combination-vertex  $c_{i',j'}$ , which is then connected with a path of length 12 to the  $c_{i,j}$ , or go to one of the color-vertices and then continue to the  $c_{i,j}$ . In both cases the constructed path is strictly longer than 12.

**Case B-2.** Second, when  $i' \in \{i, j\}$ . Let c(v) = i and  $vw = e \in E(G)$  be such that c(w) = j. Then there is a path from  $c_i$  to  $c_{i,j}$  that goes through the vertex-vertex  $u_v$  (using a path of length 3), continues to the edge-vertex  $u_e$  (using a path of length 3), which is connected to the color-combination-vertex  $c_{i,j}$  (using a path of length 6). Hence the constructed  $(c_i, c_{i,j})$ -path is of length 12. There exists also another  $(c_i, c_{i,j})$ -path, that goes through some other  $c_{i,j'}$  color-combination-vertex, but it is longer than 12.

**Case C.** Let  $c_{i,j}$  and  $c_{i',j'}$  be two arbitrary color-combination-vertices. By construction of  $G^*$ , there is a path of length 12 connecting them. Any other  $(c_{i,j}, c_{i',j'})$ -path, must use at least one vertex-vertex, which is at distance 9 from the color-combination-vertices (therefore the path through it would be of length at least 18), or a color-vertex, which is at distance 12 from the color-combination-vertices. In both cases the constructed path is strictly longer than 12.

It follows that the distance between any two terminal vertices in  $R^*$  is 12, hence a temporal path connecting them must use all labels from 1 to 12. Using this property we know that any labeling that admits a temporal path among each pair of terminal vertices must use all labels 1, 2, ..., 12 on the temporal paths between any two color-combination-vertices  $c_{i,j}$ 

and  $c_{i',j'}$ , and between a color-vertex  $c_{i'}$  and a color-combination-vertex  $c_{i,j}$ , where  $i' \notin \{i,j\}$ . This is true as by construction there are unique paths of length 12 connecting each pair of them. For these temporal paths we must use  $2 \cdot 12 \frac{|W|(|W|-1)}{2}$  labels (since  $|W| = \binom{k}{2}$ ) this is equal to  $3(k^4 - 2k^3 - k^2 + 2k)$ ) and  $2 \cdot 12k\binom{k-1}{2}$  labels (which equals  $12(k^3 - 3k^2 + 2k)$ ). Therefore, the labeling  $\lambda$  can use only  $6k + 6(k^2 - k) + 6(k^2 - k)$  labels to connect all other terminals.

Let us now observe what happens with the temporal paths connecting remaining temporal vertices. To create a temporal path starting in a color-vertex  $c_i$  and ending in some other color-vertex (or color-combination-vertex),  $\lambda$  must label at least 3 edges to allow  $c_i$  to reach one of its corresponding vertex-vertices  $u_v$ . Similarly it holds for a temporal path ending in  $c_i$ . Since the path connecting  $c_i$  to some other terminal is of length 12, the labels used on the temporal paths starting and ending in  $c_i$  cannot be the same. In fact the labels must be 1, 2, 3 for one direction and 12, 11, 10 for the other. Therefore,  $\lambda$  uses at least 6k labels on edges between vertices of C and  $U_V$ . Extending the arguing from above, for  $c_i$  to reach some (suitable) edge-vertex  $u_e$  (where v is one of the endpoints of e) the path needs to continue from  $u_v$  to  $u_e$  and must use the labels 4, 5, 6 (or 9, 8, 7 in case of the path in the opposite direction). From  $u_e$  the path can continue to the corresponding color-combination-vertex  $c_{i,j}$  where it must use the labels 7, 8, ..., 12, or to the vertex-vertex  $u_{v'}$  corresponding to the other endpoint of edge e (the edge e is between v and v'). This finishes the construction of the temporal path from a color-vertex to the color-combination-vertex and the temporal paths among color-vertices. It remains to connect a colorcombination-vertex with its corresponding color-vertices. The temporal path must go through some edge-vertex  $u_e$ , that is at distance 6 from it, therefore the labeling must use the labels  $1, 2, \dots, 6$ . From  $u_e$  the path continues to the suitable vertex-vertex and then to the color-vertex. Using the above labeling we see that  $\lambda$  must use at least  $2 \cdot 6|W|$  labels (which equals  $6(k^2-k)$  labels) on the edges between the color-combination-vertices in W and the edge-vertices in  $U_E$  and at least  $2 \cdot 6\binom{k}{2}$  labels (which equals  $6(k^2 - k)$  labels) on the edges between the edge-vertices in  $U_E$  and vertex-vertices in  $U_V$ . Since all this together equals  $k^*$ , all of the bounds are tight, i.e., labeling cannot use more labels.

We still need to show that for every color-vertex  $c_i$  there exists a unique vertex-vertex  $u_v$  connected to it such that all temporal paths to and from  $c_i$  travel only through  $u_v$ . By the argument on the number of labels used, we know that there can be at most two vertex-vertices that lie on temporal paths to or from  $c_i$ . More precisely, one that lies on every temporal path starting in  $c_i$  and the other (possibly the same) that lies on every temporal path that finishes in  $c_i$ . Let now  $u_v$ ,  $u_{v'}$ be two such vertex-vertices. Suppose that  $u_v$  lies on all temporal paths that start in  $c_i$  and  $u_{v'}$  on all temporal paths that end in  $c_i$ . Now let  $u_e$  be the edge-vertex on a temporal path from  $c_i$  to  $c_j$ , and let  $u_w$  be the vertex-vertex connected to  $c_j$ and  $u_e$ . Therefore the  $(c_i, c_j)$ -temporal path has the following form: it starts in  $c_i$ , uses the labels 1, 2, 3 to reach  $u_v$ , then continues to  $u_e$  with 4, 5, 6, then with 7, 8, 9 reaches  $u_w$  and with 10, 11, 12 ends in  $c_i$ . To obtain the  $(c_i, c_{i,j})$ -temporal path we must label the edges from  $u_e$  to  $c_{i,i}$  with the labels  $6,7,\ldots,12$ , since the edge-vertex  $u_e$  is the only edge-vertex connected to the color-combination-vertex  $c_{i,j}$  that can be reached from  $c_i$  (if there would be another such edge-vertex, then the labeling  $\lambda$  would use too many labels on the edges between  $U_V$  and  $U_E$ ). Now, for the color-vertex  $c_i$  to be able to reach the color-combination-vertex  $c_{i,j}$ , it must use the same labels between  $u_e$  and  $c_{i,j}$  (using the same reasoning as before). Therefore the path from  $c_i$  to  $u_e$  (through)  $u_w$  uses also the labels 1, 2, ..., 6. But then for  $c_i$  to reach  $c_i$  the temporal path must use the vertex-vertex  $u_w$ , even more it must use the edge-vertex  $u_e$  and consequently the vertex-vertex  $u_{v}$ , from where it would reach  $c_{i}$ . This implies that we must have that  $u_{v} = u_{v'}$ . Therefore, every color-vertex  $c_{i}$  admits a unique vertex-vertex  $u_v$  that lies on all  $(c_i, c_j)$  and  $(c_j, c_i)$ -temporal paths. For the conclusion of the proof we claim that all vertices v corresponding to these unique vertex-vertices  $u_v$  of color-vertices  $c_i$ , form a multicolored clique in G. This is true as, by construction, a temporal path between two vertex-vertices  $u_v$ ,  $u_w$  corresponds to the edge  $vw = e \in E(G)$ . Since every vertex-vertex is connected to exactly one color-vertex, this corresponds to the vertex coloring of V(G). In  $G^*$  there is a temporal path among any two color vertices, therefore the vertex-vertices used in these temporal paths can be reached among each other, which means that they really do form a multicolored clique.

## 5. Concluding remarks

In this paper we studied four natural temporal labeling problems. We distinguished the settings where we have an age restriction on the labeling or not. Furthermore, we investigated settings where the labeling has to temporally connect *every* vertex pair and settings where only a given set of *terminal* vertices have to be pairwise temporally connected. One variant (ML) is polynomial-time solvable, whereas the tree other variants (MAL, MSL, and MASL) turn out the be NP-hard. For the latter two we also give parameterized complexity results with respect to the number of labels and to the number of terminals as parameters. Our work spawns several future research directions.

Recall that a labeling  $\lambda$  satisfying MAL with the age restriction being the diameter of the graph, is of the size  $O(n^2)$  (see Observation 1). In Lemma 2, we show that on cycles, the labeling uses  $\Theta(n^2)$  labels. Therefore, it would be interesting to study, for which graph classes the optimal labeling uses  $o(n^2)$  or O(n) labels. We show that MAL is NP-complete when the upper age bound is equal to the diameter d of the input graph G. On the other hand, if the upper age bound is 2r, where r is the radius of G, MAL can be computed in polynomial time. Indeed, using the results of Section 2.1, it easily follows that if G contains (or does not contain) a  $C_4$ , then the labeling consists of 2n-4 (or 2n-3) labels. An interesting question that arises now is: For which values of an upper age bound a, where  $d \le a \le 2r$ , can MAL be solved efficiently? Furthermore, it would be interesting to analyse the parameterized complexity of MAL. A canonical starting point would be to consider the number of time labels as a parameter.

Our results for MSL and MASL also leave some open questions and several natural future research directions. Recall that the number k of labels is a larger parameter than the number of terminals. Hence, the parameterized complexity with respect to those two parameters of MSL is resolved. For MASL it remains open whether we can obtain an XP algorithm for those parameters.

More generally, it would be interesting to investigate structural parameterizations for all NP-hard problem variants of this paper. We conjecture that all problem variants are polynomial-time solvable if the input graph G is a tree. Consequently, parameters that measure tree-likeness, such as treewidth, are promising candidates for obtaining FPT results.

#### **CRediT authorship contribution statement**

**Nina Klobas:** Writing – original draft, Writing – review & editing. **George B. Mertzios:** Writing – original draft, Writing – review & editing. **Hendrik Molter:** Writing – original draft, Writing – review & editing. **Paul G. Spirakis:** Writing – original draft, Writing – review & editing.

## **Declaration of competing interest**

The authors declare the following financial interests/personal relationships which may be considered as potential competing interests: George B. Mertzios reports financial support was provided by Engineering and Physical Sciences Research Council, grant no. EP/P020372/1. Paul G. Spirakis reports financial support was provided by Engineering and Physical Sciences Research Council, grant no. EP/P02002X/1. Hendrik Molter reports financial support was provided by Israel Science Foundation, grant no. 1070/20. Hendrik Molter reports financial support was provided by European Research Council. If there are other authors, they declare that they have no known competing financial interests or personal relationships that could have appeared to influence the work reported in this paper.

## Data availability

No data was used for the research described in the article.

#### References

- [1] E.C. Akrida, L. Gasieniec, G.B. Mertzios, P.G. Spirakis, Ephemeral networks with random availability of links: the case of fast networks, J. Parallel Distrib. Comput. 87 (2016) 109–120.
- [2] E.C. Akrida, L. Gasieniec, G.B. Mertzios, P.G. Spirakis, The complexity of optimal design of temporally connected graphs, Theory Comput. Syst. 61 (3) (2017) 907–944.
- [3] E.C. Akrida, G.B. Mertzios, S.E. Nikoletseas, C.L. Raptopoulos, P.G. Spirakis, V. Zamaraev, How fast can we reach a target vertex in stochastic temporal graphs?, J. Comput. Syst. Sci. 114 (2020) 65–83.
- [4] E.C. Akrida, G.B. Mertzios, P.G. Spirakis, V. Zamaraev, Temporal vertex cover with a sliding time window, J. Comput. Syst. Sci. 107 (2020) 108-123.
- [5] P. Alimonti, V. Kann, Hardness of approximating problems on cubic graphs, in: Proceedings of the 3rd Italian Conference on Algorithms and Complexity (CIAC), 1997, pp. 288–298.
- [6] K. Axiotis, D. Fotakis, On the size and the approximability of minimum temporally connected subgraphs, in: Proceedings of the 43rd International Colloquium on Automata, Languages, and Programming, (ICALP), 2016, pp. 149:1–149:14.
- [7] M. Bentert, A.-S. Himmel, H. Molter, M. Morik, R. Niedermeier, R. Saitenmacher, Listing all maximal k-plexes in temporal graphs, ACM J. Exp. Algorithmics 24 (1) (2019) 13:1–13:27.
- [8] B. Bui-Xuan, A. Ferreira, A. Jarry, Computing shortest, fastest, and foremost journeys in dynamic networks, Int. J. Found. Comput. Sci. 14 (2) (2003) 267–285
- [9] R.T. Bumby, A problem with telephones, SIAM J. Algebraic Discrete Methods 2 (1) (1981) 13-18.
- [10] S. Buß, H. Molter, R. Niedermeier, M. Rymar, Algorithmic aspects of temporal betweenness, in: Proceedings of the 26th ACM SIGKDD Conference on Knowledge Discovery and Data Mining (KDD), 2020, pp. 2084–2092.
- [11] A. Casteigts, J.G. Peters, J. Schoeters, Temporal cliques admit sparse spanners, J. Comput. Syst. Sci. 121 (2021) 1–17.
- [12] A. Deligkas, E. Eiben, G. Skretas, Minimizing reachability times on temporal graphs via shifting labels, CoRR, arXiv:2112.08797 [abs], 2021.
- [13] A. Deligkas, I. Potapov, Optimizing reachability sets in temporal graphs by delaying, Inf. Comput. 285 (Part B) (2022) 104890.
- [14] S. Dreyfus, R. Wagner, The Steiner problem in graphs, Networks 1 (1971) 195–207.
- [15] J. Enright, K. Meeks, G.B. Mertzios, V. Zamaraev, Deleting edges to restrict the size of an epidemic in temporal networks, J. Comput. Syst. Sci. 119 (2021) 60–77.
- [16] J. Enright, K. Meeks, F. Skerman, Assigning times to minimise reachability in temporal graphs, J. Comput. Syst. Sci. 115 (2021) 169-186.
- [17] J.A. Enright, K. Meeks, H. Molter, Counting temporal paths, in: Proceedings of the 40th International Symposium on Theoretical Aspects of Computer Science (STACS '23), in: LIPIcs, vol. 254, Schloss Dagstuhl Leibniz-Zentrum für Informatik, 2023, pp. 30:1–30:19.
- [18] T. Erlebach, M. Hoffmann, F. Kammer, On temporal graph exploration, J. Comput. Syst. Sci. 119 (2021) 1-18.
- [19] T. Erlebach, J.T. Spooner, Faster exploration of degree-bounded temporal graphs, in: Proceedings of the 43rd International Symposium on Mathematical Foundations of Computer Science (MFCS), 2018, pp. 36:1–36:13.
- [20] M.R. Fellows, D. Hermelin, F. Rosamond, S. Vialette, On the parameterized complexity of multiple-interval graph problems, Theor. Comput. Sci. 410 (1) (2009) 53–61.
- [21] F. Göbel, J. Cerdeira, H. Veldman, Label-connected graphs and the gossip problem, Discrete Math. 87 (1) (1991) 29-40.
- [22] R. Haag, H. Molter, R. Niedermeier, M. Renken, Feedback edge sets in temporal graphs, Discrete Appl. Math. 307 (2022) 65-78.
- [23] T. Hamm, N. Klobas, G.B. Mertzios, P.G. Spirakis, The complexity of temporal vertex cover in small-degree graphs, in: Proceedings of the 36th Conference on Artificial Intelligence (AAAI), 2022, pp. 10193–10201.
- [24] S.M. Hedetniemi, S.T. Hedetniemi, A.L. Liestman, A survey of gossiping and broadcasting in communication networks, Networks 18 (4) (1988) 319-349.
- [25] P. Holme, J. Saramäki, Temporal Network Theory, vol. 2, Springer, 2019.

- [26] R.M. Karp, Reducibility among combinatorial problems, in: Complexity of Computer Computations, Springer, 1972, pp. 85-103.
- [27] D. Kempe, J.M. Kleinberg, A. Kumar, Connectivity and inference problems for temporal networks, J. Comput. Syst. Sci. 64 (4) (2002) 820–842.
- [28] N. Klobas, G.B. Mertzios, H. Molter, R. Niedermeier, P. Zschoche, Interference-free walks in time: temporally disjoint paths, Auton. Agents Multi-Agent Syst. 37 (1) (2023) 1.
- [29] N. Klobas, G.B. Mertzios, H. Molter, P.G. Spirakis, The complexity of computing optimum labelings for temporal connectivity, in: Proceedings of the 47th International Symposium on Mathematical Foundations of Computer Science (MFCS), 2022, pp. 62:1–62:15.
- [30] N. Klobas, G.B. Mertzios, H. Molter, P.G. Spirakis, Realizing temporal graphs from fastest travel times, CoRR, arXiv:2302.08860 [abs], 2023.
- [31] P. Kunz, H. Molter, M. Zehavi, In which graph structures can we efficiently find temporally disjoint paths and walks?, in: Proceedings of the 32nd International Joint Conference on Artificial Intelligence (IJCAI), 2023, pp. 180–188.
- [32] A. Marino, A. Silva, Coloring temporal graphs, J. Comput. Syst. Sci. 123 (2022) 171–185.
- [33] G.B. Mertzios, O. Michail, P.G. Spirakis, Temporal network optimization subject to connectivity constraints, Algorithmica 81 (4) (2019) 1416-1449.
- [34] G.B. Mertzios, H. Molter, R. Niedermeier, V. Zamaraev, P. Zschoche, Computing maximum matchings in temporal graphs, J. Comput. Syst. Sci. 137 (2023) 1–19.
- [35] G.B. Mertzios, H. Molter, M. Renken, P.G. Spirakis, P. Zschoche, The complexity of transitively orienting temporal graphs, in: Proceedings of the 46th International Symposium on Mathematical Foundations of Computer Science (MFCS), vol. 202, 2021, pp. 75:1–75:18.
- [36] G.B. Mertzios, H. Molter, V. Zamaraev, Sliding window temporal graph coloring, J. Comput. Syst. Sci. 120 (2021) 97-115.
- [37] O. Michail, P.G. Spirakis, Traveling salesman problems in temporal graphs, Theor. Comput. Sci. 634 (2016) 1-23.
- [38] O. Michail, P.G. Spirakis, Elements of the theory of dynamic networks, Commun. ACM 61 (2) (Jan. 2018) 72.
- [39] H. Molter, M. Renken, P. Zschoche, Temporal reachability minimization: delaying vs. deleting, in: Proceedings of the 46th International Symposium on Mathematical Foundations of Computer Science (MFCS), 2021, pp. 76:1–76:15.
- [40] V. Nicosia, J. Tang, C. Mascolo, M. Musolesi, G. Russo, V. Latora, Graph metrics for temporal networks, in: Temporal Networks, Springer, 2013.
- [41] S. Thejaswi, J. Lauri, A. Gionis, Restless reachability in temporal graphs, CoRR, arXiv:2010.08423 [abs], 2021.
- [42] T. Viard, M. Latapy, C. Magnien, Computing maximal cliques in link streams, Theor. Comput. Sci. 609 (2016) 245-252.