A Systematic Search for Near-Infrared Counterparts of Nearby Ultraluminous X-ray sources (II)

K. M. López 1,2* , M. Heida 3 , P. G. Jonker 1,2 , M. A. P. Torres 1,2 T. P. Roberts 4 , D. J. Walton 3 , D.-S. Moon 5 , F. A. Harrison 3

- ¹SRON Netherlands Institute for Space Research, 3584 CA Utrecht, The Netherlands
- ²Department of Astrophysics/IMAPP, Radboud University, P.O. Box 9010, 6500 GL Nijmegen, The Netherlands
- 3 Space Radiation Laboratory, California Institute of Technology, Pasadena, CA 91125, USA
- ⁴Centre for Extragalactic Astronomy, Department of Physics, University of Durham, South Road, Durham DH1 3LE, United Kingdom
- ⁵ Department of Astronomy and Astrophysics, University of Toronto, Toronto, ON M5S 3H4, Canada

Accepted 2017 April 3. Received 2017 April 3; in original form 2017 February 1

ABSTRACT

We present the results of our continued systematic search for near-infrared (NIR) candidate counterparts to ultraluminous X-ray sources (ULXs) within 10 Mpc. We observed 42 ULXs in 24 nearby galaxies and detected NIR candidate counterparts to 15 ULXs. Fourteen of these ULXs appear to have a single candidate counterpart in our images and the remaining ULX has 2 candidate counterparts. Seven ULXs have candidate counterparts with absolute magnitudes in the range between -9.26 and -11.18 mag, consistent with them being red supergiants (RSGs). The other eight ULXs have candidate counterparts with absolute magnitudes too bright to be a single stellar source. Some of these NIR sources show extended morphology or colours expected for Active Galactic Nuclei (AGN), strongly suggesting that they are likely stellar clusters or background galaxies. The red supergiant candidate counterparts form a valuable sample for follow-up spectroscopic observations to confirm their nature, with the ultimate goal of directly measuring the mass of the compact accretor that powers the ULX using binary Doppler shifts.

Key words: stars: black holes – infrared: stars

1 INTRODUCTION

Ultraluminous X-ray sources (ULXs) are defined as pointlike, off-nuclear sources with an X-ray luminosity that exceeds 10³⁹ erg/s (Feng & Soria 2011), the Eddington luminosity of a 10 M_{\odot} black hole (Colbert & Miller 2006). These high luminosities have been explained in different ways. In a first scenario, a ULX could be a stellar mass black hole emitting anisotropically (King et al. 2001), or alternatively, at super-Eddington luminosity (Begelman 2002; Moon et al. 2003; Gladstone et al. 2009). Examples of these are the neutron star ULXs (Bachetti et al. 2014; Israel et al. 2016, 2017). Another possibility is that the black hole is more massive than the typical 10 ${\rm M}_{\odot}$ stellar remnants seen in our own Galaxy, resulting in a higher Eddington luminosity. A different hypothesis is that some ULXs could be recoiling supermassive black holes (SMBHs) whereas some could instead be remnant black holes from a smaller galaxy that underwent a merger with a larger galaxy (Jonker et al. 2010).

The latter scenarios assume that ULXs host massive $(10^2-10^5~{\rm M}_\odot)$ black holes. We call these intermediate mass black holes (IMBHs). The recent detection of gravitational waves from a binary black hole merger, where the estimated mass of the final black hole is $62~{\rm M}_\odot$ (Abbott et al. 2016), proves the existence of more massive black holes than stellar mass black holes previously observed (Orosz et al. 2007; Casares & Jonker 2014). IMBHs could be the building blocks of SMBHs (Ebisuzaki et al. 2001) and if they exist they could help explain the puzzling observation that even at z>6, SMBHs with masses $>10^9~{\rm M}_\odot$ exist (Fan et al. 2000; Wu et al. 2015; Bañados et al. 2016). In some sources, the IMBH interpretation of ULX is supported by luminosities $\gtrsim 10^{41}~{\rm erg/s}$, as such are difficult to achieve with current models of highly super-Eddington accretion (Sutton et al. 2012).

However, there exists no definitive evidence for an IMBH yet. The most reliable way to determine the true nature of ULXs is to determine the mass of their accretors via a dynamical mass measurement. To date, the most reliable mass constraint is that of the neutron star ULX M82-X2 (Bachetti et al. 2014), estimated through the detection of

^{*} Contact e-mail: K.M.Lopez@sron.nl

pulsations in this source and the inference that the upper limit to the mass of a neutron star is 3 M_{\odot} (Kalogera & Baym 1996).

Several studies have focused on detecting optical counterparts to ULXs (e.g. Ptak et al. 2006; Gutiérrez & López-Corredoira 2006; Roberts et al. 2011; Gladstone et al. 2013; Fabrika et al. 2015) and on radio counterparts (e.g. Pérez-Ramírez et al. 2011). Since the optical counterparts are often faint (V > 24 mag), radial velocity studies have made use of emission lines. However, these attempts have encountered difficulties, as the emission lines originate in the accretion disk and/or the surrounding nebulae, not the companion star itself.

Others have focused on absorption lines from the donor stars on the blue part of the spectrum (e.g. Motch et al. 2014), as the observed colours are consistent with that of blue mass donors. In addition, several ULXs are located in or near young star clusters (e.g. Fabbiano et al. 2001; Roberts et al. 2002; Gao et al. 2003; Poutanen et al. 2013), and thus, a blue early-type donor star might be expected certainly for those ULXs (e.g. Jonker et al. 2012).

The association with young star clusters implies that some of the donor stars can be red supergiants (RSGs, Copperwheat et al. 2005, 2007; Patruno & Zampieri 2008; Heida et al. 2014), which are very bright in the near-infrared (NIR) band. Therefore, Heida et al. (2014) (hereafter H14) performed the first systematic search for NIR counterparts to nearby (D < 10 Mpc) ULXs. Observing 62 ULXs, they discovered 17 candidate NIR counterparts, 11 of which had an absolute magnitude consistent with that of a RSG (see Table A1). During initial spectroscopic follow-up, they discovered RSG counterparts to ULX RX J004722.4-252051 (in NGC 253, Heida et al. 2015), ULX J022721+333500 (in NGC 925) and ULX J120922+295559 (in NGC 4136, Heida et al. 2016).

In this paper we present the results of our continued systematic search for candidate RSG counterparts to ULXs within 10 Mpc from our Galaxy. We describe the sample in Section 2, the NIR observations and data reduction/photometry in Section 3. The X-ray astrometric correction is explained in Section 4 and our results are presented and discussed in detail in Section 5. We end with the conclusions of our work in Section 6.

2 SAMPLE

Our sample consists of 45¹ ULXs located in 24 galaxies within 10 Mpc from our own Galaxy (see Table 1), since this is the maximum distance at which it is possible to take NIR spectra of a RSG with existing telescopes (H14). This imaging campaign almost completes the ULX sample within 10 Mpc taken from the catalogues of Liu & Bregman (2005); Liu & Mirabel (2005); Winter et al. (2006); Swartz et al. (2004, 2011); Liu (2011); Walton et al. (2011) and Earnshaw et al. (in prep.). Six ULXs were observed before by H14, but we

observed them again under better sky conditions and in the H-band instead of the K-band in 5 of the 6 cases.

3 NIR OBSERVATIONS

H-band imaging of regions of galaxies containing ULXs were obtained with the Long-slit Intermediate Resolution Infrared Spectrograph (LIRIS) mounted on the William Herschel Telescope. LIRIS has a field of view of $4.27' \times 4.27'$ and a pixel scale of 0.25'' /pixel. The observations were performed using 7 or 8 repetitions of a 5-point dither pattern where 5 images (20 seconds exposure per image) were taken at each point. Of the 24 galaxies, 8 were observed in April 2015, 9 in January 2016 and 9^2 in March 2016 (see Table 1 where the average seeing is provided, as a measure of the image quality during the observations).

3.1 Data reduction

The data reduction was performed using the THELI pipeline (Schirmer 2013). With THELI we produced a master flat to flat-field correct the data and we generate a sky background model which is subsequently subtracted from the individual data frames. In order to detect sources in the images and to obtain astrometric solutions THELI uses SEXTRACTOR (Bertin & Arnouts 1996) and SCAMP (Bertin 2006), respectively. The astrometric solution is obtained by matching the detected positions to sources from the 2 Micron All Sky Survey (2MASS; Skrutskie et al. 2006) or PPXML (Position and Proper Motion Extended-L; Roeser et al. 2010). The global astrometric solution is subsequently used for the coaddition of all the images using SWARP (Bertin et al. 2002).

In order to obtain accurate astrometric positions, we improved the accuracy of the global astrometric solution of the coadded images using the STARLINK tool GAIA, fitting at least 5 star positions from the fourth US Naval Observatory CCD Astrograph Catalog (UCAC4, Zacharias et al. 2013) or 2MASS (if the field of view did not have 5 sources in UCAC4) to build a local astrometric solution around the position of the ULX. The rms errors of the fits are listed in Table 1, indicated as WCS (World Coordinate System) uncertainties, where the intrinsic error of the catalog with respect to the International Celestial Reference System (ICRS) is also indicated: 15 mas (systematic) for 2MASS and 20 mas (systematic) for UCAC4. We were not able to improve the astrometry for one galaxy, NGC 4258 (observed on March 26, 2016), since there were not enough reference stars in the vicinity (1') of the ULX. For this galaxy, we indicate the uncertainty for the global astrometric solution that THELI provides.

3.2 Photometry

We used SEXTRACTOR for the source detection and photometry in every NIR image, making sure that each detection was more than 3- σ above the local background. We performed aperture photometry to determine instrumental magnitudes. As aperture size, we use the average full-width

¹ We took 45 ULXs from the catalogues below, but we revise the number to 42 as in two cases 2 entries are likely from the same source (see subsection 4.3), and one source is likely not a ULX (see subsection 5.3.1).

² Two galaxies from April 2015 were re-observed in January 2016.

| Table 1. Galaxies observed in the H-band with the LIRIS instrume |
|---|
|---|

| Galaxy | Date observed | Exposure $time^a$ (sec) | WCS uncertainty b (mas) | Zero point c magnitude (mag) | $\begin{array}{c} \text{Limiting}^d \\ \text{magnitude} \\ \text{(mag)} \end{array}$ | Average seeing (") | Distance (Mpc) | Distance Ref. |
|----------|------------------|-------------------------|----------------------------|---------------------------------|--|--------------------|------------------|------------------|
| NGC 4190 | Apr 05, 2015 | 3920 | 253 ± 20 | 23.03 ± 0.08 | 19.06 ± 0.01 | 1.3 | 2.83 ± 0.28 | A |
| NGC 4559 | Apr 05, 2015 | 3060 | 203 ± 20 | 23.06 ± 0.10 | 18.73 ± 0.22 | 1.2 | 7.31 ± 1.46 | A |
| NGC 5194 | Apr $05, 2015$ | 1720 | 164 ± 20 | 23.09 ± 0.09 | 18.82 ± 0.13 | 1.1 | 9.05 ± 0.24 | В |
| NGC 4490 | Apr 08, 2015 | 2580 | 120 ± 15 | 22.36 ± 0.13 | 18.48 ± 0.62 | 0.8 | 7.80 ± 0.62 | $^{\mathrm{C}}$ |
| NGC 4485 | Apr 08, 2015 | 900 | 9.95 ± 15 | 22.61 ± 0.06 | 18.62 ± 0.28 | 0.7 | 8.91 ± 0.89 | A |
| NGC 4625 | Apr 08, 2015 | 4000 | 447 ± 15 | 23.22 ± 0.05 | 19.65 ± 0.05 | 1.0 | 8.20 ± 0.66 | $^{\mathrm{C}}$ |
| NGC 4736 | Apr $08, 2015$ | 1400 | 225 ± 15 | 22.27 ± 0.26 | 18.31 ± 0.04 | 0.8 | 4.59 ± 0.37 | A |
| NGC 5457 | Apr $08, 2015$ | 1600 | 317 ± 15 | 23.20 ± 0.08 | 19.92 ± 0.28 | 0.8 | 6.95 ± 0.42 | A |
| NGC 891 | Jan 25, 2016 | 2400 | 109 ± 20 | 23.27 ± 0.03 | 19.11 ± 0.51 | 1.0 | 9.12 ± 0.73 | A |
| NGC 891 | Jan 25, 2016 | 3720 | 154 ± 20 | 23.32 ± 0.02 | 20.06 ± 0.36 | 1.0 | 9.12 ± 0.73 | A |
| NGC 2403 | Jan 25, 2016 | 4000 | 251 ± 20 | 23.07 ± 0.03 | 18.08 ± 0.22 | 1.1 | 3.18 ± 0.19 | A |
| NGC 3486 | Jan 25, 2016 | 3900 | 26.7 ± 15 | 22.96 ± 0.09 | 19.03 ± 0.27 | 1.2 | 7.40 ± 0.59 | $^{\mathrm{C}}$ |
| NGC 1042 | Jan 26, 2016 | 3500 | 168 ± 15 | 23.27 ± 0.03 | 19.55 ± 0.35 | 0.9 | 4.21 ± 0.30 | D |
| NGC 2500 | Jan 26, 2016 | 3680 | 172 ± 15 | 23.40 ± 0.05 | 20.16 ± 0.06 | 0.8 | 10.10 ± 0.81 | $^{\mathrm{C}}$ |
| NGC 2903 | Jan 26, 2016 | 4200 | 319 ± 15 | 23.11 ± 0.19 | 20.17 ± 0.07 | 0.7 | 9.46 ± 1.89 | A |
| NGC 3990 | Jan 26, 2016 | 3000 | 157 ± 20 | 23.34 ± 0.06 | 19.11 ± 0.19 | 0.9 | 10.05 ± 1.41 | A |
| IC 342 | Jan 27, 2016 | 3060 | 105 ± 20 | 22.99 ± 0.02 | 19.31 ± 0.41 | 0.7 | 2.73 ± 0.19 | A |
| NGC 855 | Jan 27, 2016 | 3660 | 9.3 ± 20 | 21.34 ± 0.01 | 18.37 ± 0.12 | 0.8 | 8.83 ± 1.24 | A |
| NGC 3031 | Mar 26, 2016 | 3960 | 317 ± 15 | 23.63 ± 0.03 | 18.94 ± 0.04 | 0.7 | 3.61 ± 0.22 | A |
| NGC 4594 | Mar 26, 2016 | 1600 | 170 ± 15 | 23.49 ± 0.03 | 19.99 ± 0.09 | 0.9 | 11.27 ± 1.35 | A |
| NGC 4258 | Mar 26, 2016 | 3020 | 829 ± 15 | 23.49 ± 0.03 | 20.03 ± 0.27 | 0.8 | 7.31 ± 0.37 | A |
| NGC 4258 | Mar 26, 2016 | 3500 | 263 ± 15 | 23.49 ± 0.03 | 20.55 ± 0.05 | 1.0 | 7.31 ± 0.37 | A |
| NGC 4631 | Mar 27, 2016 | 2800 | 497 ± 15 | 22.90 ± 0.01 | 18.53 ± 0.27 | 0.9 | 7.35 ± 0.74 | A |
| NGC 5128 | Mar 27, 2016 | 3500 | 80 ± 20 | 22.90 ± 0.01 | 17.79 ± 0.11 | 1.2 | 3.66 ± 0.22 | A |
| NGC 4517 | Mar 27, 2016 | 3480 | 180 ± 15 | 23.42 ± 0.06 | 19.19 ± 0.51 | 0.8 | 8.58 ± 0.77 | A |
| NGC 3521 | Mar 28, 2016 | 4000 | 107 ± 20 | 23.51 ± 0.04 | 20.17 ± 0.18 | 0.9 | 14.19 ± 2.84 | A |
| NGC 5194 | Mar 28, 2016 | 3600 | 147 ± 20 | 23.29 ± 0.04 | 18.09 ± 0.01 | 1.0 | 9.05 ± 0.24 | В |
| NGC 5457 | Mar 28, 2016 | 3500 | 38.8 ± 15 | 23.74 ± 0.06 | 20.35 ± 0.10 | 0.9 | 6.95 ± 0.42 | A |
| NGC 5457 | Mar 28, 2016 | 2920 | 225 ± 15 | 23.24 ± 0.06 | 20.47 ± 0.17 | 0.9 | 6.95 ± 0.42 | A |

Notes: ^a: Effective exposure time, not necessarily equal to the net exposure time (i.e., images taken during twilight, cloudy intervals). ^b: Uncertainty with respect to the reference catalog. The first value is a statistical uncertainty, given by the GAIA tool; while the second value is a systematic uncertainty, and corresponds to the astrometic accuracy of the reference catalog: 20 mas for UCAC4 and 15 mas for 2MASS. ^c:Zero point magnitude derived from the data, with respect to the 2MASS catalog. ^d:See text in section 3.2 for how the limiting magnitude is defined. References: A: Tully et al. (2013) B: Tikhonov et al. (2015) C: Tully (1988) D: Tully et al. (2009).

at half maximum (FWHM) of the light distribution of point-like objects in each image determined with the STARLINK tool GAIA. The photometric zero points of our NIR images were measured by using isolated 2MASS objects in the field of view. These are given in Table 1. Instrumental magnitudes for all detected sources were converted to apparent magnitudes. Finally, we determined the absolute magnitudes of any candidate counterparts to ULXs taking the distances given in Table 1. The $(1-\sigma)$ uncertainties on these values are estimated taking into account the distance uncertainty, the uncertainty in the determination of the zero point magnitude and the uncertainty in the instrumental magnitude given by SEXTRACTOR.

We estimated the limiting magnitude of each NIR image. To do this, we made a histogram of the magnitudes of the detected objects and the peak value of that histogram is a measure of the completeness limit, which we conservatively take as a measure of the limiting magnitude. We fit a linear model to the bright source end of the histogram of

the magnitudes of each NIR image and compare the peak value with the value given by the linear fit to estimate the uncertainty on the limiting magnitude (see Table 1).

4 X-RAY ASTROMETRIC LOCALIZATION

For fourteen ULXs out of the 45 accurate positions existed in the literature (e.g. Liu 2011, Swartz et al. 2011, Heida et al. 2014). In addition, we were able to determine accurate positions for 19 sources using archival *Chandra/ACIS* observations and for 9 sources using archival *XMM-Newton* observations. The observation IDs and the exposure times are detailed in Table 2. We explain the detailed analysis for these 28 sources in sections 4.1 and 4.2.

For the remaining 3 ULXs, observed only by *ROSAT* High Resolution Imager (HRI), we were not able to determine a position with higher accuracy than the original one from Liu & Bregman (2005).

Table 2. ULXs for which we reduced the uncertainty on the localization, either through applying a boresight correction to the *Chandra* data, correcting the *XMM-Newton* position with the SAS software or improving the *ROSAT* position identifying the ULX in a *Chandra* image.

| Galaxy | ULX ID | | Exposure | Satellite | $Catalog^a$ | | | Uncertai | | | | |
|----------|------------------|-----------|------------------------|--------------------|-------------|--------------------------------|--------------------------------|----------|---------|---------|--------------|---------------|
| | as in Table 3 | ID | $_{ m (ks)}^{ m time}$ | | | WAVDETECT ^b $(")^e$ | Boresight ^c $(")^e$ | $(")^f$ | $(")^f$ | $(")^e$ | alog $(")^f$ | Total $(")^g$ |
| NGC 891 | 2 | 794 | 50.9 | Chandra | 2MASS | 0.06 | 0.50 | - | - | - | 0.045 | 0.7 |
| NGC 891 | 4 | 794 | 50.9 | Chandra | 2MASS | 0.06 | 0.50 | - | - | - | 0.045 | 0.7 |
| NGC 1042 | 6 | 553300401 | 59.1 | $XMM	ext{-}Newton$ | SDSS9 | - | - | 0.70 | - | 0.18 | 0.09 | 1.4 |
| IC 342 | 7 | 693851301 | 60.1 | $XMM	ext{-}Newton$ | SDSS9 | - | - | 1.13 | - | 0.18 | 0.09 | 1.6 |
| NGC 2500 | 10 | 7112 | 2.5 | Chandra | SDSS7 | 0.31 | 0.74 | - | - | 0.18 | 0.09 | 1.1 |
| NGC 2903 | 11 | 11260 | 94.8 | Chandra | - | 0.12 | - | - | 0.8 | - | - | 1.6 |
| NGC 3990 | 15 | 90020101 | 13.2 | $XMM	ext{-}Newton$ | SDSS9 | - | - | 0.82 | - | 0.18 | 0.09 | 1.5 |
| NGC 4258 | 17 | 59140901 | 16.5 | $XMM	ext{-}Newton$ | SDSS9 | - | - | 0.75 | - | 0.18 | 0.09 | 3.4 |
| NGC 4258 | 18 | 400560301 | 64.5 | $XMM	ext{-}Newton$ | SDSS9 | - | - | 0.87 | - | 0.18 | 0.09 | 1.8 |
| NGC 4490 | 19 | 1579 | 19.5 | Chandra | SDSS7 | 0.13 | 0.58 | - | - | 0.18 | 0.09 | 0.9 |
| NGC 4485 | 20 | 1579 | 19.5 | Chandra | SDSS7 | 0.08 | 0.58 | - | - | 0.18 | 0.09 | 0.8 |
| NGC 4490 | 21 | 1579 | 19.5 | Chandra | SDSS7 | 0.08 | 0.58 | - | - | 0.18 | 0.09 | 0.9 |
| NGC 4490 | 22 | 1579 | 19.5 | Chandra | SDSS7 | 0.09 | 0.58 | - | - | 0.18 | 0.09 | 0.9 |
| NGC 4490 | 23 | 1579 | 19.5 | Chandra | SDSS7 | 0.08 | 0.58 | - | - | 0.18 | 0.09 | 0.9 |
| NGC 4490 | 24 | 1579 | 19.5 | Chandra | SDSS7 | 0.88 | 0.58 | - | - | 0.18 | 0.09 | 1.3 |
| NGC 4490 | 25 | 1579 | 19.5 | Chandra | SDSS7 | 0.08 | 0.58 | - | - | 0.18 | 0.09 | 0.9 |
| NGC 4517 | 26 | 203170301 | 114.3 | $XMM	ext{-}Newton$ | SDSS9 | - | - | 0.64 | - | 0.18 | 0.09 | 1.4 |
| NGC 4594 | 29 | 84030101 | 43.5 | $XMM	ext{-}Newton$ | SDSS9 | - | - | 1.2 | - | 0.18 | 0.09 | 1.9 |
| NGC 4625 | 30 | 9549 | 55.5 | Chandra | SDSS7 | 0.34 | 0.58 | - | - | 0.18 | 0.09 | 1.7 |
| NGC 4631 | 31 | 797 | 59.2 | Chandra | SDSS7 | 0.20 | 0.77 | - | - | 0.18 | 0.09 | 1.8 |
| NGC 4631 | 33 | 797 | 59.2 | Chandra | SDSS7 | 0.03 | 0.77 | - | - | 0.18 | 0.09 | 1.8 |
| NGC 4631 | 34 | 797 | 59.2 | Chandra | SDSS7 | 0.11 | 0.77 | - | - | 0.18 | 0.09 | 1.8 |
| NGC 4631 | 35 | 797 | 59.2 | Chandra | SDSS7 | 0.09 | 0.77 | - | - | 0.18 | 0.09 | 1.8 |
| NGC 5128 | 39 | 724060701 | 26.8 | $XMM	ext{-}Newton$ | USNO-B1.0 | - | - | 1.36 | - | - | 0.6 | 2.3 |
| NGC 5194 | 40 | 13814 | 189.8 | Chandra | - | 0.17 | - | - | 0.8 | - | - | 1.4 |
| NGC 5194 | 41 | 13814 | 189.8 | Chandra | - | 0.11 | - | - | 0.8 | - | - | 1.3 |
| NGC 5457 | 42 | 104260101 | 43.4 | $XMM	ext{-}Newton$ | USNO-B1.0 | - | - | 1.7 | - | - | 0.6 | 2.5 |
| NGC 5457 | 45 | 2779 | 14.2 | Chandra | - | 0.24 | - | - | 0.8 | - | - | 1.9 |

Notes: ^a:Catalog used to perform the astrometric correction. ^b:3-σ uncertainty in the source localization on the CCDs given by the WAVDETECT task. ^c:3-σ uncertainty obtained after performing the boresight correction. ^d:3-σ uncertainty after performing the astrometric correction for XMM-Newton data. ^c: Statistical uncertainty. ^f: Systematic uncertainty of the catalogue used, (i.e. 0.8 " for Chandra, Chandra X-ray Center). ^g:Calculated taking also into account the WCS uncertainty from the NIR image (see Table 1).

4.1 Chandra observations

In an attempt to reduce the uncertainty on the X-ray position of the ULXs we queried the *Chandra* archive. For all sources with archival *Chandra* observations we used the task ACIS_PROCESS_EVENTS in CIAO (Fruscione et al. 2006) to reprocess the event files with the latest calibration files (CALDB version 4.7.2) taking into account whether the observations were made in the "Faint" or "Very Faint" mode. We then produced images from data in the 0.3 – 7 keV energy range, on which we run the WAVDETECT task (Dobrzycki et al. 1999) to establish accurate positions of all X-ray sources in the field of view of the *Chandra* ACIS CCDs.

In order to try to further improve the knowledge of the location of the ULXs we investigated whether we could apply a bore-sight correction (e.g. Jonker et al. 2010). For this we search for X-ray sources detected with WAVDETECT with more than 20 X-ray counts and that lie within 3′ of the optical axis of the satellite. When found, we investigated whether counterparts in the Sloan Digital Sky Survey (SDSS, Pier et al. 2003) or 2MASS catalogue exist. We considered the SDSS or 2MASS source a counterpart to the X-ray source if the offset between the catalogue coordinates and the X-ray source position is less than 1″. We then apply shifts in R.A. and Dec. to the X-ray coordinates using the WCS_UPDATE tool. Using this bore-sight correction procedure we were able to reduce the uncertainty on the location of 15 ULXs. Crowding of the optical or NIR fields precluded

us to match the X-ray source to a unique optical/NIR source in 6 cases.

For 4 ULXs only *ROSAT* coordinates are available in the literature (ULXs with IDs 11, 40, 41, and 45 in Table 3). For these sources we provide the *Chandra* positions in Table 2. Even though we could not apply a bore-sight correction, those are more accurate than the *ROSAT* source positions from Liu & Bregman (2005).

To evaluate the uncertainties in the final position of the ULX, we have to take into account: (a) the statistical uncertainty given by WAVDETECT in the source localization on the CCD, (b) the WCS uncertainty of the NIR image (see Table 1). In addition, for those sources where we applied a bore-sight correction, we must take into account (c) the statistical uncertainty between the corrected WAVDETECT position of the optical/infrared counterpart with its position in the SDSS/2MASS catalogs, (d) and the instrinsic uncertainties of the SDSS/2MASS catalogs with respect to the ICRS: 3 mas (systematic) and 6 mas (statistical) for SDSS (Pier et al. 2003) and 15 mas for 2MASS. We added systematic uncertainties linearly and statistical uncertainties quadratically. The 99.7% $(3-\sigma)$ confidence radii for the ULXs final position are indicated in Table 3.

4.2 XMM-Newton observations

Nine ULXs (ID 6, 7, 15, 17, 18, 26, 29, 39 and 42) were observed by XMM-Newton and therefore, analyzed with the

Table 3. Complete sample of observed ULXs.

| ULX ID Galaxy | | ULX name | R.A. | Dec | $3-\sigma$ position | Position | Telescope |
|---------------|--------------|--------------------------------|------------|------------------|-----------------------------------|---------------------------|-----------|
| | | (SIMBAD [‡]) | (hh:mm:ss) | (dd:mm:ss) | uncertainty ^a (arcsec) | ${ m reference}^b$ | |
| 1 | NGC 855* | [SST2011] J021404.08+275239.5 | 02:14:04.1 | 27:52:39.4 | 1.6 | Liu (2011) | Chandra |
| 2 | NGC 891 | [SST2011] J022231.26+421957.8 | 02:22:31.3 | 42:19:57.4 | 0.7 | This work | Chandra |
| 3 | NGC 891 | [LB2005] NGC891 X1 | 02:22:31 | $42:20:30^{c}$ | 11 | Liu & Bregman (2005) | ROSAT |
| 4 | NGC 891 | [PCV2006] ULX 2 | 02:22:31.4 | $42:20:24.0^{c}$ | 0.7 | This work | Chandra |
| 5 | NGC 891 | [LB2005] NGC 891 ULX3 | 02:22:46 | 42:25:58 | 11 | Liu & Bregman (2005) | ROSAT |
| 6 | NGC 1042 | 2XMM J024025.6-082428 | 02:40:25.6 | -08:24:29.8 | 1.4 | This work | XMM-Newto |
| 7 | IC 342 | [LB2005] PGC 13826 ULX2 | 03:46:45.4 | 68:09:47.3 | 1.6 | This work | XMM-Newto |
| 8 | IC 342 | CXO J034657.4+680619 | 03:46:57.4 | 68:06:19.1 | 0.9 | Evans et al. (2010) | Chandra |
| 9 | NGC 2403 | RX J073655.7+653542 | 07:36:55.6 | 65:35:40.8 | 1.6 | Schlegel & Pannuti (2003) | Chandra |
| 10 | NGC 2500* | [SST2011] J080148.10+504354.6 | 08:01:48.1 | 50:43:54.8 | 1.1 | This work | Chandra |
| 11 | NGC 2903 | [LB2005] NGC 2903 ULX1 | 09:32:01.9 | 21:31:11.1 | 1.6 | This work | Chandra |
| 12 | NGC 3031* | [STS2009b] J095532.97+690033.4 | 09:55:32.9 | 69:00:33.6 | 1.8 | Liu (2011) | Chandra |
| 13 | NGC 3486* | XMMU J110022.4+285818 | 11:00:22.3 | 28:58:16.9 | 1.1 | Heida et al. (2014) | Chandra |
| 14 | NGC 3521* | [SST2011] J110545.62+000016.2 | 11:05:45.6 | 00:00:16.5 | 1.6 | Liu (2011) | Chandra |
| 15 | NGC 3990 | 3XMM J115733.7+552711 | 11:57:33.7 | 55:27:11.1 | 1.5 | This work | XMM-Newto |
| 16 | NGC 4190 | CXO J121345.2+363754 | 12:13:45.3 | 36:37:54.7 | 1.4 | Evans et al. (2010) | Chandra |
| 17 | $NGC\ 4258*$ | 3XMM J121847.6+472054 | 12:18:47.7 | 47:20:54.7 | 3.4 | This work | XMM-Newto |
| 18 | NGC 4258 | [LB2005] NGC 4258 X9 | 12:19:23.3 | 47:09:40.4 | 1.8 | This work | XMM-Newto |
| 19 | NGC 4490 | [SST2011] J123029.55+413927.6 | 12:30:29.5 | 41:39:27.6 | 0.9 | This work | Chandra |
| 20 | NGC 4485 | RX J1230.5+4141 | 12:30:30.5 | 41:41:42.1 | 0.8 | This work | Chandra |
| 21 | NGC 4490 | [SST2011] J123030.82+413911.5 | 12:30:30.7 | 41:39:11.5 | 0.9 | This work | Chandra |
| 22 | NGC 4490 | [SST2011] J123032.27+413918.1 | 12:30:32.2 | 41:39:18.1 | 0.9 | This work | Chandra |
| 23 | NGC 4490 | [SST2011] J123036.32+413837.8 | 12:30:36.2 | 41:38:37.9 | 0.9 | This work | Chandra |
| 24 | NGC 4490 | CXO J123038.4+413831 | 12:30:38.2 | 41:38:31.1 | 1.3 | This work | Chandra |
| 25 | NGC 4490 | 2XMM J123043.1+413819 | 12:30:43.2 | 41:38:18.5 | 0.9 | This work | Chandra |
| 26 | NGC 4517 | 3XMM J123242.7+000654 | 12:32:42.7 | 00:06:54.9 | 1.4 | This work | XMM-Newto |
| 27 | NGC 4559 | [SST2011] J123557.79+275807.4 | 12:35:57.8 | 27:58:07.4 | 1.5 | Swartz et al. (2011) | Chandra |
| 28 | NGC 4559 | RX J123558+27577 | 12:35:58.6 | 27:57:41.9 | 1.5 | Swartz et al. (2011) | Chandra |
| 29 | NGC 4594 | [LB2005] NGC 4594 X5 | 12:40:22.6 | -11:39:25.2 | 1.9 | This work | XMM-Newto |
| 30 | NGC 4625 | [SST2011] J124152.72+411631.7 | 12:41:52.7 | 41:16:31.7 | 1.7 | This work | Chandra |
| 31 | NGC 4631 | CXO J124157.4+323202 | 12:41:57.4 | 32:32:03.2 | 1.8 | This work | Chandra |
| 32 | NGC 4631 | [LB2005] NGC 4631 ULX1 | 12:41:55 | $32:32:14^c$ | 12 | Liu & Bregman (2005) | ROSAT |
| 33 | NGC 4631 | [SST2011] J124155.56+323216.9 | 12:41:55.6 | $32:32:17.1^c$ | 1.8 | This work | Chandra |
| 34 | NGC 4631 | [WMR2006] NGC4631 XMM3 | 12:41:58.0 | 32:28:51.8 | 1.8 | This work | Chandra |
| 35 | NGC 4631 | [SST2011] J124211.13+323235.9 | 12:42:11.1 | 32:32:36.1 | 1.8 | This work | Chandra |
| 36 | NGC 4736 | CXO J125050.3+410712 | 12:50:50.3 | 41:07:12.2 | 1.2 | Evans et al. (2010) | Chandra |
| 37 | NGC 4736 | CXO J125052.7+410719 | 12:50:52.7 | 41:07:19.0 | 1.2 | Evans et al. (2010) | Chandra |
| 38 | NGC 4736 | CXO J125053.3+410714 | 12:50:53.3 | 41:07:14.0 | 1.2 | Evans et al. (2010) | Chandra |
| 39 | NGC 5128 | 2XMM J132538.3-430205 | 13:25:38.3 | -43:02:04.9 | 2.3 | This work | XMM-Newto |
| 40 | NGC 5194 | RX J132947+47096 | 13:29:47.5 | 47:09:40.7 | 1.4 | This work | Chandra |
| 41 | NGC 5194 | [MEE95] R8 | 13:29:53.8 | 47:14:35.8 | 1.3 | This work | Chandra |
| 42 | NGC 5457 | [LB2005] NGC 5457 X32 | 14:01:34.5 | +54:20:30.1 | 2.5 | This work | XMM-Newto |
| 43 | NGC 5457 | CXO J140303.9+542734 | 14:03:03.9 | 54:27:33.0 | 0.8 | Evans et al. (2010) | Chandra |
| 44 | NGC 5457 | CXO J140341.1+541903 | 14:03:41.2 | 54:19:03.0 | 1.0 | Evans et al. (2010) | Chandra |
| 45 | NGC 5457 | [LB2005] NGC 5457 X26 | 14:04:29.2 | 54:23:53.1 | 1.9 | This work | Chandra |

Notes: a :99.7% (3- σ) confidence radius around the position of the ULX within which we search for counterparts. b :Catalog that provided the ULX position. c :ULXs that have the same position within a 2- σ confidence limit. *: Sources analyzed by H14, that we re-observed in the H-band to provide deeper and better seeing images. ‡ :Set of Identifications, Measurements and Bibliography for Astronomical Data (SIMBAD; Wenger et al. 2000).

Science Analysis System (SAS, XMM-Newton Data Analysis), using the CATCORR task. The SAS software updates the position of the sources by cross-matching the positions with three catalogs: SDSS, 2MASS and the US Naval Observatory (USNO-B1.0, Monet et al. 2003) to find optical or infrared counterparts and applying shifts or rotations to optimize the match.

The uncertainties of the final positions are derived with the systematic error given by CATCORR, which takes into account the uncertainty of the corrected position and the rotation of the field of view; the WCS uncertainty of the NIR image (from Table 1); and the intrinsic uncertainties of the SDSS/2MASS/USNO-B1.0 catalogs with respect to the ICRS: 0.03" and 0.06" for SDSS, 0.015" for 2MASS and

0.2'' (systematic) for USNO-B1.0 (Monet et al. 2003). The 99.7% (3- σ) confidence radii for the ULXs final position are given in Table 3.

4.3 ROSAT observations

There are 3 ULXs (ID 3, 5, and 32) which have been observed by the ROSAT mission but not by Chandra or XMM-Newton. Because of this, we could not improve the astrometry on these sources positions beyond that available in the literature. The 1- σ uncertainty on these positions is reported to be 3.62" by Liu & Bregman (2005). The 99.7% confidence radii for the these positions are provided in Table 3, and are

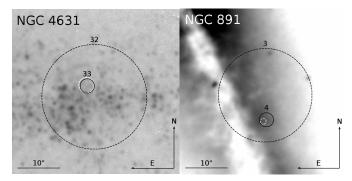


Figure 1. ROSAT (black dashed circle) and Chandra (black solid circle) positions of two ULXs on the NIR H-band image. The radii of the circles indicate the 99.7% confidence level on the location of the ULX. The position of these ULXs coincide to a 95% $(2-\sigma)$ confidence level; thus, we deem it likely that the ROSAT sources are the same as the Chandra sources and we remove the 2 ROSAT sources from our list. The white dashed circle indicate the position obtained after performing a boresight correction on the Chandra positions (see section 4.1).

calculated taking also into account the WCS uncertainty of the NIR image.

The position of two of the ULXs observed by ROSAT (NGC 4631 ID 32 and NGC 891 ID 3, from Liu & Bregman 2005) coincide with the position of two unique ULXs observed by Chandra (NGC 4631 ID 33 and NGC 891 ID 4, from Swartz et al. 2011) to a 95% (2- σ) confidence level (see Figure 1). For these two ULXs observed by Chandra we performed a boresight correction (see section 4.1), obtaining a 99.7% confidence radii of 0.93" and 0.71" for NGC 4631 ID 33 and NGC 891 ID 4 respectively. Hence, it is likely that NGC 4631 ID 32 and ID 33 are the same source, as well as NGC 891 ID 3 and ID 4. For the detection of candidate counterparts for these two ULXs, we will use the Chandra localization.

5 RESULTS AND DISCUSSION

Of the 43 ULXs we observed, 15 have one NIR candidate counterpart, and 1 has two candidate counterparts (see Figure 2). Their apparent and absolute H-band magnitudes are detailed in Table 4. For the cases where no counterpart was detected, the limiting (absolute) magnitude of the NIR image is indicated.

For the ULXs with candidate counterparts, we can investigate the nature of these by means of their absolute magnitude. Eight of the candidate counterparts have magnitudes ranging from -8.66 mag to -11.18 mag, and within the uncertainties, these magnitudes are consistent with those of a RSG. The remaining 9 candidate counterparts have absolute magnitudes in the range -11.44 mag to -14.85 mag, and are therefore, too bright to be a single RSG. These sources are most likely background AGN or unresolved star clusters. However, we need to search for further evidence to determine their true nature. We want to stress that the only way to be certain of the classification of each candidate is to take spectra, but below we provide some clues on their possible nature.

For the 27 ULXs without a detected counterpart, the

apparent limiting magnitudes range from 18.09 to 20.35 mag in the H-band. The limiting magnitudes brighter than 20 mag are mainly caused by crowded fields or high background from the host galaxies (i.e. NGC 4490, NGC 891, NGC 4736) and it will be difficult to improve on these using ground based, natural seeing limited observations.

5.1 Re-observed ULXs from H14

We re-observed 6 ULXs previously studied in H14: NGC 855 ULX ID 1, NGC 2500 ULX ID 10, NGC 3031 ULX ID 12, NGC 3486 ULX ID 13, NGC 3521 ULX ID 14 and NGC 4258 ULX ID 17. We performed all our observations in the H-band, while H14 took K_s band images, with the exception of NGC 4258, which they also observed in the H-band. Our conclusions do not differ from H14 on ULX IDs 1, 10, 12 and 13. For the two other sources we provide a more detailed assessment below.

5.1.1 NGC 3521 ULX ID 14

The 99.7% confidence radius given by H14 for NGC 3521 is 2.1'', whereas our value is 1.6'' (see Figure 2c). We detect a candidate counterpart (absolute H-band magnitude of -10.93 \pm 0.93 mag), in contrast to the reported K_s non-detection by H14. Our candidate has an absolute magnitude consistent with an M-type supergiant. The limiting magnitude for our NIR image is 20.17 ± 0.18 mag, and theirs is 19.25 mag; our average seeing is 0.9'' and theirs is 0.7''. Due to the approximate H-K=0 color or RSGs, our detection is consistent with their non-detection.

5.1.2 NGC 4258 ULX ID 17

Our 99.7% confidence radius around the ULX position is 3.4'', whereas the radius quoted in H14 is 2''. For this ULX neither we nor H14 found enough astrometric standard stars (see subsection 3.1) local to the ULX, so we both used the global astrometric solution that THELI provides. The uncertainty on the position of the ULX is larger than that of H14, thus, our 99.7% confidence radius is larger. The average seeing in our NIR image is 0.8'', in contrast with the 0.7'' seeing from H14. However, our limiting magnitude is almost 1 mag deeper than the one found by H14 and we find a candidate counterpart, whereas they indicated a non-detection. The detected candidate counterpart (see Figure 2d) is located 2" from the center of the ULX position, and has an absolute Hband magnitude of -9.26 ± 0.18 mag, making it a potential RSG candidate. This H-band source lies outside the error radius from H14, but inside our 99.7% confidence radius, hence, we deem it a candidate counterpart. This ULX lies in the outskirts of the spiral arms of NGC 4258.

5.2 NIR non-detections for ULXs with published searches for optical or radio counterparts

Eight of the ULXs in our sample appear in searches for optical or radio candidate counterparts. Of these, we detect NIR candidate counterparts for 3 ULXs, which we discuss in detail in subsections 5.3 and 5.4. We do not detect any NIR candidate counterpart for the other 5 ULXs: IC 342

ULX ID 8, NGC 3031 ULX ID 12, NGC 4190 ULX ID 16, NGC 4490 ULX ID 21 and NGC 4736 ULX ID 36.

IC 342 ULX ID 8 was observed by Gladstone et al. (2013), where they detected one optical candidate counterpart. NGC 3031 ULX ID 12 was observed and analyzed by Liu et al. (2002) and Gladstone et al. (2013), and both reported an optical candidate counterpart. NGC 4190 ULX ID 16 was observed also by Gladstone et al. (2013), and they detected an optical candidate counterpart. Gutiérrez & López-Corredoira (2006) observed NGC 4490 ULX ID 21 and detected a candidate counterpart HII region. In contrast, we do not detect any NIR candidate counterpart for these 3 ULXs. To investigate what our non-detections imply for the nature of the optical candidate counterparts, we need to be able to assess the probability that these optical and NIR sources are associated and for that one needs the coordinates of the optical candidate counterparts. Unfortunately, they are no given in the literature for these sources.

NGC 4736 ULX ID 36 was analyzed by Gladstone et al. (2013), and was found to not have an optical candidate counterpart. We also find no NIR candidate counterpart.

5.3 NIR Red supergiant candidates

5.3.1 IC 342 ULX ID 7

Just outside the 99.7% confidence radius there is a NIR candidate counterpart detected (see Figure 2a), with an absolute magnitude of -8.66 \pm 0.12, consistent with the absolute magnitude of RSGs (Elias et al. 1985; Drilling & Landolt 2000). Visual inspection suggests that this source has several candidate counterparts inside the confidence radius; however, SEXTRACTOR detected only a single object in this crowded area.

This source was detected in ROSAT HRI observations by Liu & Bregman (2005), who both interpolated the ROSAT flux into a wider 0.3-8 keV band and corrected it for Galactic foreground column (based on a power-law spectrum with $\Gamma = 1.7$, and no additional absorption) to obtain a luminosity of 1.5×10^{39} erg/s for the object (based on a distance of 3.9 Mpc). Subsequent catalogued XMM-Newton detections of this source have reported fluxes consistent with much lower luminosities, ranging between $\sim 10^{37}$ (Kong 2003) and $\sim 5 \times 10^{38}$ erg/s (Lin et al. 2012) for an improved distance of 2.73 Mpc. Lin et al. (2012) classified it as a Super Soft X-ray Source, based on its hardness ratio. Additionally, Bauer et al. (2003) determined that this X-ray source is probably not intrinsic to IC 342, but a faint foreground star, with a position that falls just 0.3" from the best fitted X-ray position. These newly determined lower luminosities (if in IC 342) and the possible identification as a foreground star make that we do not consider this source a ULX.

5.3.2 NGC 2403 ULX ID 9

ULX ID 9 lies in NGC 2403 (see Figure 2b), a bulge-less galaxy. We detect a single NIR candidate counterpart of -10.05 \pm 0.26 mag, consistent with a RSG absolute magnitude. Even though SEXTRACTOR detected it as a single object in this crowded area, visual inspection of the image suggests that there is a second fainter NIR source.

5.3.3 NGC 4485 ULX ID 20

For NGC 4485 ULX ID 20 we find a -10.69 \pm 0.41 mag candidate counterpart (see Figure 2g), which is consistent with a RSG. This galaxy is interacting with NGC 4490, and the galaxies have been shown to have a high star formation rate (Roberts et al. 2002).

5.3.4 NGC 4490 ULX ID 24

NGC 4490 ULX ID 24 is located 24'' (810 pc) from the galactic nucleus, and its -12.77 \pm 0.27 mag candidate counterpart (see Figure 2h) seems to be an extended object, not a point source. Visual inspection suggests that this object consists of 2 unresolved objects, possibly 2 RSGs. SEXTRACTOR detected it as a single object in this crowded area.

5.3.5 NGC 4559 ULX ID 28

We find one NIR candidate counterpart for NGC 4559 ULX ID 28 (see Figure 2k), with an absolute magnitude of -10.37 \pm 0.89 mag, consistent with a RSG. This ULX was observed in the optical by different authors. Cropper et al. (2004) did not detect any candidate counterparts for this ULX. Ptak et al. (2006) identified two candidate counterparts with V-band apparent magnitudes 24.4 and 23.7, and located 0.65" and 1.09" from their best-fit X-ray position, respectively. Given that these are smaller than our 99.7% confidence radius (1.5"), both sources would fall in our error region. However, without the coordinates of these optical candidate counterparts, we cannot be sure if our 16.69 \pm 0.008 NIR candidate counterpart is associated to any of them.

Additionally, Vinokurov et al. (2016) identified one optical candidate counterpart with V-band apparent magnitude of 24.04, located less than 0.15" from the ULX, and an estimated reddening of E(B-V) = 0.26 \pm 0.06. Comparing their optical and our NIR source positions, we find that they are 2.314" apart, making it likely that one of the several optical sources present in the 2" box in Figure 1 of Vinokurov et al. (2016) is a RSG that we detect in the NIR. Since their error circle for the X-ray source is smaller than ours, it would exclude our RSG as a candidate counterpart.

5.3.6 NGC 5194 ULX ID 40

ULX ID 40 is located in NGC 5194, approximately 3" (110 pc in projection) from the star cluster [HL2008] 21287 (Hwang & Lee 2008). We find a NIR candidate counterpart (see Figure 2n) with absolute magnitude -11.18 \pm 0.04 mag, consistent with a RSG absolute magnitude within the 1- σ confidence limit.

5.4 NIR Background AGN candidates

5.4.1 NGC 4258 ULX ID 18

This ULX has one candidate counterpart (see Figure 2e) within the 99.7% confidence radius, with absolute magnitude of -13.46 \pm 0.23 mag, which has been observed with the Wide-Field Infrared Survey Explorer (WISE, Wright et al. 2010). Even though the WISE best angular resolution is 6.1" the association and photometry are robust since the field of

Table 4. NIR candidate counterparts to the ULXs listed in Table 3 and our preliminary classification as candidate RSG, AGN, or stellar cluster (SC). The preliminary classification is based on their absolute magnitude, WISE colours, visual inspection of the NIR image and/or spatial extent of the candidate counterpart.

| Galaxy | ULX ID | Detection | R.A | Dec. | Position ^a uncertainty | Apparent magnitude | $Absolute^b$ magnitude | Preliminary classification |
|----------|--------|-----------|-------------|--------------|--------------------------------------|--------------------|------------------------|-------------------------------|
| | | (y/n) | (hh:mm:ss) | (dd:mm:ss) | (") | (mag) | (mag) | classification |
| NGC 855 | 1 | n | - | - | - | $> 18.37 \pm 0.12$ | > -11.48 ± 0.51 | - |
| NGC 891 | 2 | n | - | - | - | $> 19.11 \pm 0.51$ | $> -11.20 \pm 0.26$ | - |
| NGC 891 | 4 | n | - | - | - | $> 19.11 \pm 0.51$ | $> -11.20 \pm 0.26$ | - |
| NGC 891 | 5 | n | - | - | - | $> 20.06 \pm 0.36$ | $> -10.10 \pm 0.20$ | - |
| NGC 1042 | 6 | n | - | - | - | $> 19.55 \pm 0.35$ | $> -8.22 \pm 0.13$ | - |
| IC 342 | 7 | У | 03:46:45.16 | +68:09:48.73 | 0.38 | 18.52 ± 0.05 | -8.66 ± 0.12 | RSG |
| IC 342 | 8 | n | - | - | - | $> 19.31 \pm 0.41$ | $> -8.08 \pm 0.13$ | - |
| NGC 2403 | 9 | У | 07:36:55.39 | +65:35:41.72 | 0.81 | 17.46 ± 0.02 | -10.05 ± 0.26 | RSG |
| NGC 2500 | 10 | n | - | - | - | $> 20.16 \pm 0.06$ | $> -9.52 \pm 0.19$ | - |
| NGC 2903 | 11 | n | - | - | - | $> 20.17 \pm 0.07$ | $> -9.58 \pm 0.75$ | - |
| NGC 3031 | 12 | n | - | - | - | $> 18.94 \pm 0.04$ | $> -8.69 \pm 0.11$ | - |
| NGC 3486 | 13 | n | - | - | - | $> 19.03 \pm 0.27$ | $> -10.05 \pm 0.20$ | - |
| NGC 3521 | 14 | У | 11:05:45.62 | +00:00:17.70 | 0.38 | 19.83 ± 0.06 | -10.93 ± 0.93 | RSG |
| NGC 3990 | 15 | n | - | - | - | $> 19.11 \pm 0.19$ | $> -10.71 \pm 0.47$ | - |
| NGC 4190 | 16 | n | - | - | - | $> 19.06 \pm 0.01$ | $> -8.01 \pm 0.31$ | - |
| NGC 4258 | 17 | У | 12:18:47.73 | +47:20:53.08 | 2.55 | 20.06 ± 0.07 | -9.26 ± 0.18 | RSG |
| NGC 4258 | 18 | У | 12:19:22.98 | +47:09:31.35 | 0.85 | 15.86 ± 0.001 | -13.46 ± 0.23 | AGN |
| NGC 4490 | 19 | У | 12:30:29.54 | +41:39:26.71 | 0.42 | 16.05 ± 0.01 | -13.41 ± 0.27 | SC |
| NGC 4485 | 20 | У | 12:30:30.45 | +41:41:42.79 | 0.09 | 19.01 ± 0.06 | -10.69 ± 0.41 | RSG |
| NGC 4490 | 21 | n | - | - | - | $> 18.48 \pm 0.62$ | $> -10.36 \pm 0.21$ | - |
| NGC 4490 | 22 | n | - | - | - | $> 18.48 \pm 0.62$ | $> -10.36 \pm 0.21$ | - |
| NGC 4490 | 23 | n | - | - | - | $> 18.48 \pm 0.62$ | $> -10.36 \pm 0.21$ | - |
| NGC 4490 | 24 | У | 12:30:38.24 | +41:38:31.59 | 0.42 | 16.69 ± 0.008 | -12.77 ± 0.27 | 2 RSGs |
| NGC 4490 | 25 | У | 12:30:43.06 | +41:38:18.98 | 0.42 | 18.41 ± 0.04 | -11.04 ± 0.27 | SC |
| NGC 4517 | 26 | n | - | - | - | $> 19.19 \pm 0.51$ | $> -9.22 \pm 0.19$ | - |
| NGC 4559 | 27^c | У | 12:35:57.72 | +27:58:07.71 | 0.67 | 17.33 ± 0.01 | -11.99 ± 0.90 | SC |
| NGC 4559 | 27^c | У | 12:35:57.84 | +27:58:06.93 | 0.67 | 17.29 ± 0.01 | -12.03 ± 0.90 | SC |
| NGC 4559 | 28 | У | 12:35:58.65 | +27:57:41.45 | 0.67 | 18.95 ± 0.05 | -10.37 ± 0.89 | RSG |
| NGC 4594 | 29 | У | 12:40:22.70 | -11:39:24.07 | 0.56 | 18.65 ± 0.02 | -11.61 ± 0.57 | AGN |
| NGC 4625 | 30 | n | - | - | - | $> 19.65 \pm 0.05$ | $> -9.67 \pm 0.18$ | - |
| NGC 4631 | 31 | n | - | - | - | $> 18.53 \pm 0.27$ | $> -10.03 \pm 0.34$ | - |
| NGC 4631 | 33 | n | - | - | - | $> 18.53 \pm 0.27$ | $> -10.03 \pm 0.34$ | - |
| NGC 4631 | 34 | n | - | - | - | $> 18.53 \pm 0.27$ | $> -10.03 \pm 0.34$ | - |
| NGC 4631 | 35 | У | 12:42:11.11 | +32:32:37.12 | 1.54 | 14.48 ± 0.001 | -14.85 ± 0.49 | SC |
| NGC 4736 | 36 | n | - | - | - | $> 18.31 \pm 0.04$ | $> -9.76 \pm 0.06$ | - |
| NGC 4736 | 37 | n | - | - | - | $> 18.31 \pm 0.04$ | $> -9.76 \pm 0.06$ | - |
| NGC 4736 | 38 | n | - | - | - | $> 18.31 \pm 0.04$ | $> -9.76 \pm 0.06$ | - |
| NGC 5128 | 39 | n | - | - | - | $> 17.79 \pm 0.11$ | $> -9.72 \pm 0.12$ | - |
| NGC 5194 | 40 | У | 13:29:47.50 | +47:09:40.78 | 0.55 | 18.60 ± 0.04 | -11.18 ± 0.04 | RSG |
| NGC 5194 | 41 | n | - | - | - | $> 18.09 \pm 0.01$ | $> -11.38 \pm 0.01$ | - |
| NGC 5457 | 42 | У | 14:01:32.98 | +54:20:41.47 | 0.18 | 18.67 ± 0.02 | -10.54 ± 0.13 | AGN |
| NGC 5457 | 43 | n | - | - | - | $> 20.35 \pm 0.10$ | $> -8.91 \pm 0.14$ | - |
| NGC 5457 | 44 | n | - | - | - | $> 20.35 \pm 0.10$ | $> -8.91 \pm 0.14$ | - |
| NGC 5457 | 45 | У | 14:04:29.20 | +54:23:51.83 | 1.01 | 17.78 ± 0.01 | -11.44 ± 0.22 | SC |

Notes: a :99.7% (3- σ) confidence radius around the position of the NIR candidate counterpart; this value is calculated taking into account the uncertainties of the astrometric correction on the NIR images and the uncertainties given by the source detection by SEXTRACTOR. We added systematic uncertainties linearly and statistical uncertainties quadratically. b :Values calculated using the distance from Table 1 and the apparent magnitude, with a 1- σ uncertainty. c :Multiple NIR candidate counterparts detected.

view of the ULX is not crowded. The WISE colours of this candidate are [3.4]-[4.6] = 0.78 and [4.6]-[12] = 2.69, making it an AGN according to the WISE colour-colour diagrams from D'Abrusco et al. (2012) and Secrest et al. (2015), which makes it likely that the X-ray source classified as a ULX is associated with the AGN.

5.4.2 NGC 4594 ULX ID 29

For NGC 4594 ULX ID 29 (see Figure 2l) the field of view is also not crowded, so we can rely on the WISE data to fur-

ther investigate the nature of the detected candidate counterpart. This NIR source (-11.61 \pm 0.57 mag) has colours in the WISE bands of [3.4]-[4.6] = 1.39 and [4.6]-[12] = 2.72, classifying it as a Seyfert galaxy according to the diagrams of D'Abrusco et al. (2012) and Secrest et al. (2015). Therefore, we deem it likely that this ULX is in reality a background AGN.

5.4.3 NGC 5457 ULX ID 42

We find one NIR candidate counterpart for ULX ID 42 (see Figure 2o), with an absolute magnitude of -10.54 \pm 0.13 mag. Visual inspection of the NIR candidate counterpart shows an apparently extended object that is located nowhere near a star forming region. Therefore we deem it likely that the detected source is the host galaxy of a background AGN (which would explain its absolute magnitude).

5.5 NIR Star cluster candidates

5.5.1 NGC 4490 ULX ID 19

Pérez-Ramírez et al. (2011) analyzed NGC 4490 ULX 19 and found 1 radio candidate counterpart for it, which was originally observed with *Chandra* (source CXOU J123029.5+413927, Roberts et al. 2002). We detect one NIR candidate counterpart inside the 99.7% confidence radius around the ULX position (see Figure 2f) with an absolute H-band magnitude of -13.41 \pm 0.27 mag. The absolute magnitude and the spatial extent of this NIR object suggests that it is a star cluster.

5.5.2 NGC 4490 ULX ID 25

For NGC 4490 ULX ID 25 (see Figure 2i) we detect one NIR candidate counterpart (-11.04 \pm 0.27 mag) which appears to be an extended source. It is possible that the NIR candidate counterpart is a star cluster, i.e. a group of unresolved RSGs. This ULX was observed before by Ptak et al. (2006), where they reported 6 optical candidate counterparts. However, all these optical candidate sources fall outside the 99.7% confidence error radius for this ULX, and thus, none is associated with the NIR source reported here.

5.5.3 NGC 4559 ULX ID 27

We detect 2 NIR candidate counterparts for NGC 4559 ULX ID 27 (see Figure 2j), with absolute magnitudes of -11.99 \pm 0.90 mag and -12.03 \pm 0.90 mag. Even though the area is not crowded, we cannot use WISE data to investigate the nature of these two candidate counterparts as they are only 1.5" apart. Therefore, unless the colours of both candidate counterparts are such that only one source determines the WISE photometry, the WISE data will be a blend of the two sources. Visual inspection of the light distribution of the NIR image, taking into account the absolute magnitudes of the NIR sources, suggests to us that these candidate counterparts are probably star clusters.

5.5.4 NGC 4631 ULX ID 35

ULX ID 35 lies in a crowded area (see Figure 2m). The NIR candidate counterpart is extremely bright (-14.85 \pm 0.49 mag), so we rule it out as a single RSG. Since it appears to be an extended object, it could be a star cluster.

5.5.5 NGC 5457 ULX ID 45

We detected a NIR candidate counterpart for NGC 5457 ULX ID 45 (see Figure 2p), with absolute magnitude of -

 11.44 ± 0.22 mag. The candidate seems to be an extended object, so it could be an unresolved young star cluster.

6 CONCLUSIONS

This is the second paper on our systematic search for NIR counterparts of ULXs. We observed 42 ULXs in the H-band and detected candidate counterparts for 15 of them. Of these, one has 2 multiple candidate counterparts. For the ULXs with non-detections, we report their limiting magnitudes.

We find that 7 ULXs have NIR candidate counterparts with absolute magnitudes consistent with that of a single RSG. Two of these (NGC 3521 ULX ID 14 and NGC 4258 ULX ID 17) correspond to ULXs observed before by H14, and that we re-observed in this work. H14 reported these ULXs as having no candidate counterparts. We find candidate counterparts because our limiting magnitudes for those two NIR images are deeper than the ones reported by H14. Another one of our 7 ULXs with NIR RSG candidates correspond to NGC 4559 ULX 28, which has known optical candidate counterparts (Ptak et al. 2006; Vinokurov et al. 2016). To be completely certain of the nature of these NIR RSG candidate counterparts, spectroscopic confirmation is required.

We find 8 ULXs with NIR candidate counterparts with absolute magnitudes too bright to be single stars. Indeed, some of them are extended sources. For three of these ULXs we deem it likely that they are the host galaxies of background AGNs, based on WISE data of the field and the colour-colour diagrams of D'Abrusco et al. (2012) and Secrest et al. (2015), and their spatial extent. After visual inspection of the NIR images, we conclude that the remaining 5 ULXs are more likely to be star clusters.

We remove three sources from our list (see Table 3). Our more accurate positions for NGC 891 ULX ID 3 and 4, NGC 4631 ULX ID 32 and 33, show that their positions are consistent with them being the same at the $2-\sigma$ level. Thus, we conclude that the ROSAT sources are the same as the *Chandra* sources. The third removed source is IC 342 ULX ID 7, originally classified as a ULX by Liu & Bregman (2005), but a new distance estimate to IC 342 renders the luminosity to fall below the ULX limit. Furthermore, it might be associated with a foreground star (Bauer et al. 2003).

We detect counterparts for 36% of our total sample, where 17% corresponds to RSG candidates and 19% to AGN/star clusters. These values are similar to the ones from H14, where 27% of their ULXs present counterparts, and 18% are RSG candidates and 11% corresponds to AGN/star clusters.

ACKNOWLEDGEMENTS

This research is based on observations made with the William Herschel Telescope operated on the island of La Palma by the Isaac Newton Group in the Spanish Observatorio del Roque de los Muchachos of the Instituto de Astrofísica de Canarias. We have made use of the SIM-BAD database, operated at CDS, Strasbourg, France; of the

10 K. M. López et al.

NASA/IPAC Extragalactic Database (NED) which is operated by the Jet Propulsion Laboratory, California Institute of Technology, under contract with the National Aeronautics and Space Administration; and of data obtained from the Chandra Data Archive and the Chandra Source Catalog, and software provided by the Chandra X-ray Center (CXC) in the application packages CIAO, ChIPS, and Sherpa. PGJ and KML acknowledge funding from the European Research Council under ERC Consolidator Grant agreement no 647208. TPR acknowledges funding from STFC as part of the consolidated grant ST/L00075X/1.


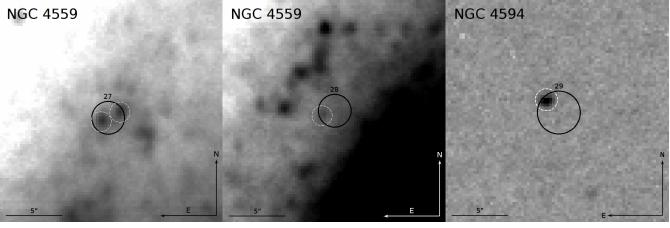


Figure 2. Finder charts of the ULXs with a NIR candidate counterpart. The black/white solid circles correspond to the 99.7% confidence radius around the position of the ULXs, whereas the black/white dashed circles mark the candidate counterpart as detected with SEXTRACTOR. Each image provides the value for the 99.7% $(3-\sigma)$ uncertainty radius. It is important to note that some faint sources seen by eye are not significantly detected by SEXTRACTOR (e.g. Figures 2a, 2b, 2d, 2h).

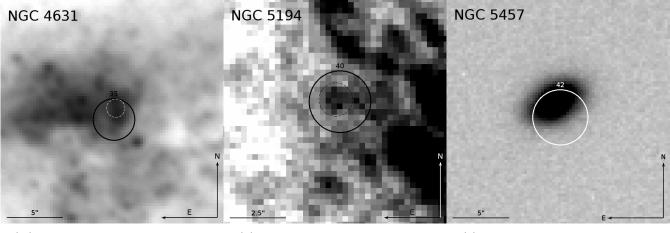
12 K. M. López et al.



(j) NGC 4559, ULX ID 27, 3- $\sigma = 1.5$ "

(k) NGC 4559, ULX ID 28, 3- $\sigma=1.5"$


(1) NGC 4594, ULX ID 29, 3- $\sigma = 1.9$ "



(m) NGC 4631, ULX ID 35, $3-\sigma = 1.8$ "

(n) NGC 5194, ULX ID 40, 3- $\sigma = 1.4$ "

(o) NGC 5457, ULX ID 42, 3- $\sigma=2.5$ "



(p) NGC 5457, ULX ID 45, 3- $\sigma = 1.9$ "

 ${\bf Figure~2.}--{\it continued}.$

REFERENCES

```
Abbott B. P., et al., 2016, Physical Review Letters, 116, 061102 Bañados E., et al., 2016, preprint, (arXiv:1608.03279)
```

Bachetti M., et al., 2014, Nature, 514, 202

Bauer F. E., Brandt W. N., Lehmer B., 2003, AJ, 126, 2797

Begelman M. C., 2002, ApJ, 568, L97

Bertin E., 2006, in Gabriel C., Arviset C., Ponz D., Enrique S., eds, Astronomical Society of the Pacific Conference Series Vol. 351, Astronomical Data Analysis Software and Systems XV. p. 112

Bertin E., Arnouts S., 1996, A&AS, 117, 393

Bertin E., Mellier Y., Radovich M., Missonnier G., Didelon P., Morin B., 2002, in Bohlender D. A., Durand D., Handley T. H., eds, Astronomical Society of the Pacific Conference Series Vol. 281, Astronomical Data Analysis Software and Systems XI. p. 228

Casares J., Jonker P. G., 2014, Space Sci. Rev., 183, 223

Colbert E. J. M., Miller M. C., 2006, in Novello M., Perez Bergliaffa S., Ruffini R., eds, The Tenth Marcel Grossmann Meeting. Proceedings of the MG10 Meeting held at Brazilian Center for Research in Physics (CBPF), Rio de Janeiro, Brazil, 20-26 July 2003, Eds.: Mário Novello; Santiago Perez Bergliaffa; Remo Ruffini. Singapore: World Scientific Publishing, in 3 volumes, ISBN 981-256-667-8 (set), ISBN 981-256-980-4 (Part A), ISBN 981-256-979-0 (Part B), ISBN 981-256-978-2 (Part C), 2006, XLVIII + 2492 pp.: 2006, p.530. p. 530 (arXiv:astro-ph/0402677), doi:10.1142/9789812704030_0032

Copperwheat C., Cropper M., Soria R., Wu K., 2005, MNRAS, 362, 79

Copperwheat C., Cropper M., Soria R., Wu K., 2007, MNRAS, 376, 1407

Cropper M., Soria R., Mushotzky R. F., Wu K., Markwardt C. B., Pakull M., 2004, MNRAS, 349, 39

D'Abrusco R., Massaro F., Ajello M., Grindlay J. E., Smith H. A., Tosti G., 2012, ApJ, 748, 68

Dobrzycki A., Ebeling H., Glotfelty K., Freeman P., Damiani F., Elvis M., Calderwood T., 1999. p. 142

Drilling J. S., Landolt A. U., 2000, Normal Stars. p. 381

Ebisuzaki T., et al., 2001, ApJ, 562, L19

Elias J. H., Frogel J. A., Humphreys R. M., 1985, ApJS, 57, 91

Evans I. N., et al., 2010, ApJS, 189, 37

Fabbiano G., Zezas A., Murray S. S., 2001, ApJ, 554, 1035

Fabrika S., Ueda Y., Vinokurov A., Sholukhova O., Shidatsu M., 2015, Nature Physics, 11, 551

Fan X., et al., 2000, AJ, 120, 1167

Feng H., Soria R., 2011, New Astron. Rev., 55, 166

Fruscione A., et al., 2006, in Society of Photo-Optical Instrumentation Engineers (SPIE) Conference Series. p. 62701V, doi:10.1117/12.671760

Gao Y., Wang Q. D., Appleton P. N., Lucas R. A., 2003, ApJ, 596, L171

Gladstone J. C., Roberts T. P., Done C., 2009, MNRAS, 397, 1836

Gladstone J. C., Copperwheat C., Heinke C. O., Roberts T. P., Cartwright T. F., Levan A. J., Goad M. R., 2013, ApJS, 206, 14

Gutiérrez C. M., 2013, A&A, 549, A81

Gutiérrez C. M., López-Corredoira M., 2006, in Meurs E. J. A., Fabbiano G., eds, IAU Symposium Vol. 230, Populations of High Energy Sources in Galaxies. pp 310–311, doi:10.1017/S1743921306008556

Heida M., et al., 2014, MNRAS, 442, 1054

Heida M., et al., 2015, MNRAS, 453, 3510

Heida M., Jonker P. G., Torres M. A. P., Roberts T. P., Walton D. J., Moon D.-S., Stern D., Harrison F. A., 2016, MNRAS, 459, 771

Hwang N., Lee M. G., 2008, AJ, 135, 1567

Israel G. L., et al., 2016, preprint, (arXiv:1609.07375)

Israel G. L., et al., 2017, MNRAS, 466, L48

Jonker P. G., Torres M. A. P., Fabian A. C., Heida M., Miniutti G., Pooley D., 2010, MNRAS, 407, 645

Jonker P. G., et al., 2012, ApJ, 758, 28

Kalogera V., Baym G., 1996, ApJ, 470, L61

King A. R., Davies M. B., Ward M. J., Fabbiano G., Elvis M., 2001, ApJ, 552, L109

Kong A. K. H., 2003, MNRAS, 346, 265

Lin D., Webb N. A., Barret D., 2012, ApJ, 756, 27

Liu J., 2011, ApJS, 192, 10

Liu J.-F., Bregman J. N., 2005, ApJS, 157, 59

Liu Q. Z., Mirabel I. F., 2005, A&A, 429, 1125

Liu J.-F., Bregman J. N., Seitzer P., 2002, ApJ, 580, L31

Monet D. G., et al., 2003, AJ, 125, 984

Moon D.-S., Eikenberry S. S., Wasserman I. M., 2003, ApJ, 586, 1280

Motch C., Pakull M. W., Soria R., Grisé F., Pietrzyński G., 2014, Nature, 514, 198

Orosz J. A., et al., 2007, Nature, 449, 872

Patruno A., Zampieri L., 2008, MNRAS, 386, 543

Pérez-Ramírez D., Mezcua M., Leon S., Caballero-García M. D., 2011, Astronomische Nachrichten, 332, 384

Pier J. R., Munn J. A., Hindsley R. B., Hennessy G. S., Kent S. M., Lupton R. H., Ivezić Ž., 2003, AJ, 125, 1559

Poutanen J., Fabrika S., Valeev A. F., Sholukhova O., Greiner J., 2013, MNRAS, 432, 506

Ptak A., Colbert E., van der Marel R. P., Roye E., Heckman T., Towne B., 2006, ApJS, 166, 154

Roberts T. P., Warwick R. S., Ward M. J., Murray S. S., 2002, MNRAS, 337, 677

Roberts T. P., Gladstone J. C., Goulding A. D., Swinbank A. M., Ward M. J., Goad M. R., Levan A. J., 2011, Astronomische Nachrichten, 332, 398

Roeser S., Demleitner M., Schilbach E., 2010, AJ, 139, 2440

Schirmer M., 2013, ApJS, 209, 21

Schlegel E. M., Pannuti T. G., 2003, AJ, 125, 3025

Secrest N. J., et al., 2015, ApJ, 798, 38

Skrutskie M. F., et al., 2006, AJ, 131, 1163

Sutton A. D., Roberts T. P., Walton D. J., Gladstone J. C., Scott A. E., 2012, MNRAS, 423, 1154

Swartz D. A., Ghosh K. K., Tennant A. F., Wu K., 2004, ApJS, 154, 519

Swartz D. A., Soria R., Tennant A. F., Yukita M., 2011, ApJ, 741, 49

Tikhonov N. A., Lebedev V. S., Galazutdinova O. A., 2015, Astronomy Letters, 41, 239

Tully R. B., 1988, Nearby galaxies catalog

Tully R. B., Rizzi L., Shaya E. J., Courtois H. M., Makarov D. I., Jacobs B. A., 2009, AJ, 138, 323

Tully R. B., et al., 2013, AJ, 146, 86

Vinokurov A., Fabrika S., Atapin K., 2016, preprint, (arXiv:1606.03024)

Walton D. J., Roberts T. P., Mateos S., Heard V., 2011, MNRAS, 416, 1844

Wenger M., et al., 2000, A&AS, 143, 9

Winter L. M., Mushotzky R. F., Reynolds C. S., 2006, ApJ, 649, 730

Wright E. L., et al., 2010, AJ, 140, 1868

Wu X.-B., et al., 2015, Nature, 518, 512

Zacharias N., Finch C. T., Girard T. M., Henden A., Bartlett J. L., Monet D. G., Zacharias M. I., 2013, AJ, 145, 44

14 K. M. López et al.

Table A1. Coordinates of the identified NIR candidate counterparts to the ULXs listed in Table 5 of H14, obtained by the 'pick object' tool in GAIA. The classification of the NIR candidate counterparts is based on their absolute magnitudes, WISE colours, spatial extent and/or visual inspection of the NIR image. Spectra has been taken from 7 sources to confirm their nature.

| Galaxy | ULX name in H14 | R.A (hh:mm:ss) | Dec. (dd:mm:ss) | Position* uncertainty (") | $\begin{array}{c} {\rm Apparent} \\ {\rm magnitude} \\ {\rm (mag)} \end{array}$ | $\begin{array}{c} {\rm Absolute} \\ {\rm magnitude} \\ {\rm (mag)} \end{array}$ | Classification |
|-------------|--------------------|----------------|-----------------|---------------------------|---|---|------------------|
| NGC 253 | J004722-252051 | 00:47:22.60 | -25:20:51.30 | 0.78 | $17.2 \pm 0.03 \pm 0.5$ | $-10.5 \pm 0.03 \pm 0.5 \pm 0.10$ | RSG^a |
| NGC 925 | J022721 + 333500 | 02:27:21.53 | +33:35:00.70 | 0.84 | $18.7 \pm 0.03 \pm 0.2$ | $-10.6 \pm 0.03 \pm 0.2 \pm 0.4$ | RSG^b |
| NGC 925 | J022727 + 333443 | 02:27:27.56 | +33:34:43.50 | 0.84 | $20.1 \pm 0.08 \pm 0.2$ | $-9.2 \pm 0.08 \pm 0.2 \pm 0.4$ | N^b |
| NGC 1058 | J024323 + 372038 | 02:43:23.28 | +37:20:42.48 | 0.72 | $19.7 \pm 0.06 \pm 0.4$ | $-10.1 \pm 0.06 \pm 0.4 \pm 0.4$ | cRSG |
| NGC 1637 | [IWL2003 68] | 04:41:32.9 | -02:51:26.2 | 1.2 | $16.3 \pm 0.005 \pm 0.5$ | $-13.7 \pm 0.005 \pm 0.5 \pm 0.4$ | SC/AGN |
| NGC 2500 | J080157+504339 | 08:01:57.86 | +50:43:39.96 | 0.18 | $15.7 \pm 0.002 \pm 0.2$ | $-14.1 \pm 0.005 \pm 0.15 \pm 0.4$ | AGN^c |
| Holmberg II | Holmberg II X-1 | 08:19:28.94 | +70:42:19.71 | 0.66 | $19.30 \pm 0.08 \pm 0.10$ | $-8.35 \pm 0.08 \pm 0.10 \pm 0.03$ | $cRSG^d$ |
| Holmberg I | Ho I XMMI | 09:41:30.23 | +71:12:35.63 | 0.42 | $17.81 \pm 0.01 \pm 0.10$ | $-10.14 \pm 0.01 \pm 0.10 \pm 0.03$ | AGN |
| NGC 3627 | J112018+125900 | 11:20:18.29 | +12:59:00.93 | 0.72 | $20.6 \pm 1.9 \pm 0.7$ | $-9.1 \pm 1.9 \pm 0.7 \pm 0.4$ | cRSG |
| NGC 4136 | J120922 + 295551 | 12:09:22.63 | +29:55:50.98 | 1.02 | $19.13 \pm 0.03 \pm 0.10$ | $-10.78 \pm 0.03 \pm 0.10 \pm 0.4$ | $cRSG^d$ |
| NGC 4136 | J120922 + 295559 | 12:09:22.19 | +29:55:59.03 | 1.02 | $19.15 \pm 0.03 \pm 0.10$ | $-10.75 \pm 0.03 \pm 0.10 \pm 0.4$ | RSG^b |
| NGC 4258 | J121844+471730 | 12:18:43.9 | +47:17:31.0 | 1.5 | $17.79 \pm 0.02 \pm 0.10$ | $-11.50 \pm 0.02 \pm 0.1 \pm 0.02$ | SC |
| NGC 5194 | J132953+471040 | 13:29:53.29 | +47:10:42.60 | 0.84 | $15.72\pm0.02\pm0.10$ | $-13.88 \pm 0.02 \pm 0.10 \pm 0.2$ | SC |
| NGC 5408 | NGC 5408 X-1 | 14:03:19.68 | -41:22:58.63 | 0.78 | $20.3 \pm 0.13 \pm 0.2$ | $-8.1 \pm 0.13 \pm 0.2 \pm 0.8$ | cRSG |
| NGC 5457 | J1402+5440 | 14:04:14.24 | +54:26:02.86 | 0.69 | $19.3 \pm 0.04 \pm 0.2$ | $-9.7 \pm 0.04 \pm 0.2 \pm 0.05$ | cRSG |
| NGC 5457 | J140314 + 541807 | 14:03:14.39 | +54:18:07.10 | 0.45 | $17.72\pm0.01\pm0.05$ | $-11.32 \pm 0.01 \pm 0.05 \pm 0.05$ | cRSG |
| NGC 5457 | J140248 + 541350 | 14:02:48.15 | +54:13:50.56 | 0.36 | $18.35\pm0.03\pm0.10$ | $-10.69\pm0.03\pm0.10\pm0.05$ | AGN |

Notes: Confirmed nature by: ^aHeida et al. (2015), ^bHeida et al. (2016), ^cGutiérrez (2013). ^d: Spectra was taken by Heida et al. (2016), but yielded no conclusion. *: 99.7% uncertainty radius around the position of the NIR candidate counterpart. The abbreviations are: cRSG – candidate RSG, SC – stellar cluster, N – Nebula.

APPENDIX A: TABLES

This paper has been typeset from a TEX/LATEX file prepared by the author.