

RECEIVED: July 17, 2015
REVISED: September 22, 2015
ACCEPTED: September 28, 2015
PUBLISHED: October 22, 2015

Automated event generation for loop-induced processes

Valentin Hirschi^a and Olivier Mattelaer^b

^a SLAC National Accelerator Laboratory,
 ²⁵⁷⁵ Sand Hill Road, Menlo Park, CA, 94025-7090 U.S.A.

E-mail: vahirsch@slac.stanford.edu, o.p.c.mattelaer@durham.ac.uk

ABSTRACT: We present the first fully automated implementation of cross-section computation and event generation for loop-induced processes. This work is integrated in the MadGraph5_aMC@NLO framework. We describe the optimisations implemented at the level of the matrix element evaluation, phase space integration and event generation allowing for the simulation of large multiplicity loop-induced processes. Along with some selected differential observables, we illustrate our results with a table showing inclusive cross-sections for all loop-induced hadronic scattering processes with up to three final states in the SM as well as for some relevant $2 \rightarrow 4$ processes. Many of these are computed here for the first time.

Keywords: Monte Carlo Simulations, NLO Computations

ARXIV EPRINT: 1507.00020

^bInstitute for Particle Physics Phenomenology (IPPP), Durham University, Durham, DH1 3LF United Kingdom

1	Introduction	1
2	Technique	3
	2.1 Loop computation, TIR implementation and colour decomposition	3
	2.2 Phase-space integration and event generation	7
3	Results in the Standard Model	9
4	A close-up on Higgs production	12
5	Loop-induced processes within BSM models: the 2HDM example	18
6	Conclusion	20
\mathbf{A}	Manual	2 1
	A.1 Basic commands	21
	A.2 Description of new MadGraph5_aMC@NLO options	23
В	Benchmark results for various loop-induced Higgs production processes	26

1 Introduction

Contents

The first run of the Large Hadron Collider (LHC) further confirmed the Standard Model (SM) in a spectacular way with the discovery of what was its last missing piece: the Higgs boson [1–5]. This discovery testifies not only of the technical success of the accelerator and detectors, but also of the level of accuracy reached in the theoretical predictions intervening at many levels of a discovery or exclusion at a collider. One can identify three main types of effort at the origin of this precision reached by modern high energy physics simulations. First, dedicated analytical single-purposed computations keep pushing the boundaries of perturbative physics and are essential for realistic inclusive predictions (e.g. Higgs hadroproduction at N³LO [6]). Secondly, parton shower Monte-Carlo programs such as Herwig++ [7], Pythia8 [8] and Sherpa [9] improved their formal control on the soft physics resummation as well as on the merging techniques with hard matrix-element predictions. Finally, the last decade has seen the rise of a number of automated one-loop matrix element computation tools, such as Madloop [10], FeynArts [11, 12], OpenLoops [13] and GoSAM [14]. Thanks to these progresses, one can obtain accurate normalisation and distributions for basically any process of interest at NLO accuracy, using flexible partonic hard event generators such as POWHEG [15–17], SHERPA and the framework in which the present work is carried, MadGraph5_AMC@NLO [18] (referred to as MG5AMC henceforth). The aforementioned tools are crucial for both experimentalists and model builders to simulate backgrounds and explore new physics signals. However, despite these efforts, event generation for *loop-induced* processes, i.e. processes without any tree-level contributions and starting at one-loop, is still not available in a systematic and fully automated way. This is to be contrasted with the fact that loop-induced amplitudes for many relevant processes are already available in the main public one-loop matrix element providers [10–14]. The aim of this work is to remedy this situation by providing an efficient and generic technique for the simulation of loop-induced processes which play a significant role both in the SM and beyond. Loop-induced processes take their name from the fact that their leading-order (LO) contribution comes already from loop amplitudes, so that loop integrals are unavoidable in this case, even for the crudest computation of the cross-section. Exceptions to this are certain processes where the loop featuring heavy particles can be *integrated out* to form an effective point-like vertex turning the loop topology into a tree one. However, this approximation is typically valid only in a limited kinematical range, so that the general implementation of the direct computation of loop-induced processes is desirable.

In the SM, a prime example is the gluon fusion channel for Higgs boson production which dominates the inclusive production, mainly because of the large gluon luminosity in high energy hadron colliders. Besides this obvious case, loop-induced channels can also amount to a significant part of some NNLO corrections; it was for example recently shown in ref. [19] that the contribution of the loop-induced $gg \to ZZ$ channel represents 60% of the full NNLO correction of hadronic Z-boson pair production. Loop-induced processes are also often relevant in the context of beyond the Standard Model (BSM) models where the associated loop suppression factor can help to evade current experimental bounds.

The attitude towards the computation of loop-induced processes has been so far that of developing single-purpose specific codes (see references in section 3). Given current loop technology, it is desirable to adopt a solution both generic in the process studied and flexible in its use. We present here the implementation of this solution within the public framework MG5AMC. Loop matrix-elements are computed with MADLOOP, using a combination of the Ossola-Papadopoulos-Pittau (OPP) [20, 21] reduction method as implemented in Cuttols [22] and various Tensor Integral Reduction tools (TIR) such as PJFRY [23], Golem95 [24, 25] and the in-house implementation IREGI. The integration over phase-space and event generation is performed by MADEVENT [26], the multi-purpose phase space integrator used for LO calculations in MG5AMC.

The paper is organised as follows. Section 2 describes the various improvements brought to Madloop and Madloop to cope with loop-induced processes, for which the absence of underlying tree topologies renders inapplicable many optimisations. Section 3 presents a comprehensive list of cross-sections for SM loop-induced processes obtained within our implementation. In section 4, we focus on loop-induced Higgs production to illustrate how the various simulation features of MG5AMC apply in this case. A systematic comparison of our results with those obtained using the Effective Field Theory (EFT) approach shows where and to which extent the latter is a good approximation. Section 5 is devoted to the validation of our implementation within a BSM context against the independent computation of ref. [27] for loop-induced Z-Higgs associated production. We also

show results for the loop-induced charged Higgs pair production. We summarise our work in section 6.

2 Technique

2.1 Loop computation, TIR implementation and colour decomposition

The main challenge for loop-induced processes integration is the running speed of the related loop-matrix element computation. In NLO computations, the bulk of the contribution comes from real-emission and Born topologies, so that only limited statistics is necessary for the evaluation of the virtual contribution (see section 2.4.3 of ref. [18]); it is then very often not the limiting factor in terms of computational load. The situation is radically different for the direct integration of loop-induced processes where the computation time is proportional to the execution speed of the loop matrix element.

To understand the characteristics of the various techniques available in MadLoop for the computation of loop-induced squared matrix elements, it is appropriate to start from its generic expression:

$$\begin{aligned} \left| \mathcal{A}^{\text{LI}} \right|^2 &= \left| \mathcal{A}^{\text{LI}}_{\text{non-}R_2} \right|^2 + 2\Re \left(\mathcal{A}^{\text{LI}}_{\text{non-}R_2} \mathcal{A}^{LI*}_{R_2} \right) + \left| \mathcal{A}^{\text{LI}}_{R_2} \right|^2 \\ \left| \mathcal{A}^{\text{LI}}_{\text{non-}R_2} \right|^2 &= \sum_{\text{colour}} \sum_{h=1}^{H} \left(\sum_{l_1=1}^{L} \lambda_{l_1} \int d^d \bar{\ell} \, \frac{\mathcal{N}_{h,l_1}(\ell)}{\prod_{i=1}^{n_{l_1}} \bar{D}_{i,l_1}} \right) \left(\sum_{l_2=1}^{L} \lambda_{l_2} \int d^d \bar{\ell} \, \frac{\mathcal{N}_{h,l_2}(\ell)}{\prod_{i=1}^{n_{l_2}} \bar{D}_{i,l_2}} \right)^*, \end{aligned}$$
(2.1)

where $\mathcal{A}^{\mathrm{LI}}$ designates the loop-induced amplitude, λ_{l_i} are colour structures, \mathcal{N}_{h,l_i} are loop integrand numerators and \bar{D}_{i,l_j} are d-dimensional propagator denominators of the form $(\bar{\ell}+k_{i,l_j})^2-m_{i,l_j}^2$. The symbols \sum_h , \sum_{colour} and \sum_{l_i} denote the sum over all helicity, colour configurations and loop subamplitudes factoring a single colour factor. The integers H, L and n_{l_i} are the total number of helicity configurations, loop subamplitudes and loop propagator denominators in subamplitude l_i respectively. Notice that no UV counterterms are necessary in this case given that loop-induced processes are finite. Conversely, R2 counterterms [28–30], originating from the 4-dimensional nature of the reduction methods applied in Madloop, must be included. The $|\mathcal{A}_{\mathrm{non-}R_2}^{\mathrm{LI}}|^2$ term of eq. (2.1) is the new element specific to loop-induced matrix element computations, and we now turn to detailing its implementation in Madloop.

The key characteristic of the quantity $|\mathcal{A}_{\text{non-}R_2}^{\text{LI}}|^2$ is that it is not linearly dependent on the loop amplitudes. This has dramatic implications on the type of optimisations applicable to its computation. When replacing the loop integral by the formal reduction operator Red[] (symbolically denoting the application of any one of the available reduction

¹These subamplitudes are in one-to-one correspondence with the amplitudes of the constituting Feynman diagrams, except for those involving vertices featuring multiple colour factors (e.g. four-gluon vertex).

²Counterterms are selected and constructed with the same algorithm as for NLO virtual matrix element generation, i.e. directly starting from the loop Feynman diagrams considered, hence guaranteeing the consistency of the computation.

tools interfaced to MadLoop), one finds:

$$\left|\mathcal{A}_{\text{non-}R_2}^{\text{LI}}\right|^2 = \sum_{h=1}^{H} \sum_{l_1=1}^{L} \sum_{l_2=1}^{L} \left(\text{Red}\left[\frac{\mathcal{N}_{h,l_1}(\ell)}{\prod_{i=1}^{n_{l_1}} \bar{D}_{i,l_1}} \right] \text{Red}\left[\frac{\mathcal{N}_{h,l_2}(\ell)}{\prod_{i=1}^{n_{l_2}} \bar{D}_{i,l_2}} \right]^* \underbrace{\sum_{\text{colour}} \lambda_{l_1} \lambda_{l_2}^*}_{\Lambda_{l_1,l_2}} \right).$$

Contrary to NLO computations, where loop amplitudes interfere with tree-level ones, it is clear that the Red operator cannot be pulled out of the sum over helicity configurations so as to apply at the squared matrix element level instead (see the transition from eq. (2.75) to eq. (2.76) of ref [18]). The expanded sum $\sum_{l_1=1}^{L} \sum_{l_2=1}^{L}$ contains L^2 terms and this quadratic scaling with the number of diagrams is problematic when compared to the apparent³ linear scaling of the total loop computation time. As a result, the computation time becomes dominated by the squaring operation for loop-induced processes with as few as a thousand diagrams. To circumvent this scaling, we consider here the same solution as the one adopted for tree-level computations, namely colour decomposition. Indeed, the origin of this problem can be traced back to the size of the colour basis, built out of a total of L basis vectors λ_l which are not linearly independent. The solution consists then in projecting the colour factors λ_l onto a colour-flow basis [31] built out of K colour-flow basis vectors κ_i (chains of Kronecker delta structures with indices in the (anti-)fundamental representation of $SU(3)_c$. The growth of K with the multiplicity is power-like, hence guaranteeing that the computational cost of the colour algebra involved in the amplitude squaring operation remains negligible with respect to that of the loop amplitude computation. For example, the process $gg \to hggg$ has 3330 subamplitudes but only 24 different colour-flows. Each loop colour factor is then projected onto the colour-flow basis as follows:

$$\lambda_l = \sum_{i=1}^K \underbrace{(\lambda_l \otimes \kappa_i)}_{\alpha_{i,i}} \kappa_i. \tag{2.2}$$

Notice that in practice, the projection matrix is sparse so that most of the projection coefficients $\alpha_{l,i}$ are zero and the sum involves a few terms only. The corresponding colour matrix is

$$\sum_{\text{colour}} \kappa_i \kappa_j^* = K_{ij}. \tag{2.3}$$

Once expressed in the colour-flow basis, the loop-induced squared amplitude reads

$$\left| \mathcal{A}_{\text{non-}R_2}^{\text{LI}} \right|^2 = \sum_{h=1}^{H} \sum_{i=1}^{K} \sum_{j=1}^{K} \left(J_{i,h} J_{j,h}^* K_{i,j} \right)$$
 (2.4)

³This statement must be taken with care since both the construction and reduction of loops increases in complexity with the multiplicity. However, internal recycling of currents effectively implements recursive relations, mitigating this increased complexity and yielding a scaling approximately linear in the number of diagrams, at least for processes with up to four final state legs [13].

where $J_{i,h}$ is defined as follows:

$$J_{j,h} := \sum_{l=1}^{L} \alpha_{i,l} \operatorname{Red} \left[\frac{\mathcal{N}_{l,h}(\ell)}{\prod_{i=1}^{n_l} \bar{D}_{i,l}} \right]$$
 (2.5)

and corresponds to the partial colour amplitudes built from sums of the Lorentz part of the loop amplitudes weighted by projection coefficients. This change of colour basis is not only computationally advantageous, but also more physical since the partial colour amplitudes are gauge invariant. It also automatically solves the problem of assigning a colour flow to partonic events, which amounts to specifying the colour dipole pairs in the starting conditions of parton shower Monte-Carlo programs and thus has an important impact on the radiation pattern.

This colour projection is performed automatically by MG5AMC, using the same colour algebra module employed for tree-level matrix element generation. However, contrary to the tree-level case, the projection coefficients $\alpha_{l,i}$ can be of different orders in the colour expansion in N_c because of the loop colour trace. This effect is accounted for when assigning colours to the generated events in which case only the leading term in the colour expansion is kept. Also, thanks to the flexibility of the colour module performing the algebra, arbitrary colour structures can be supported as well as the definition of any other basis, were that be necessary. The computation of the partial colour amplitudes has been made available also for the computation of the standard loop and Born interference term appearing in NLO computations (see appendix A.2).

The inability to perform loop reduction at the squared matrix element level leads to a crucial difference between the TIR and OPP reduction methods. To understand why this is so, we detail the expression taken by the Red[] operation in both cases. The integrand numerator is decomposed in a polynomial in the loop momentum ℓ as follows:

$$\mathcal{N}(\ell)_{l,h} = \sum_{r=0}^{r_{\text{max}}} C_{\mu_1 \dots \mu_r;h,l}^{(r)} \ell^{\mu_1} \dots \ell^{\mu_r}$$
(2.6)

where $C_{\mu_1...\mu_r;h,l}^{(r)}$ are referred to as the *polynomial coefficients*. In the case of OPP reduction, this decomposition only serves the purpose of improving the efficiency of the computation since the polynomial coefficients can be recycled for all the different values of the loop momentum for which $\mathcal{N}(\ell)_{l,h}$ must be evaluated. In the case of TIR, this decomposition is essential since the object reduced are the *tensor integrals* $T_l^{(r)}$:

$$T_l^{(r),\mu_1\cdots\mu_r} \equiv \int d^d\bar{\ell} \frac{\ell^{\mu_1}\dots\ell^{\mu_r}}{\prod_{i=1}^{n_l}\bar{D}_{i,l}}.$$
 (2.7)

We can now write the more precise form taken by OPP and TIR reduction:

$$\operatorname{Red}\left[\frac{\mathcal{N}_{l,h}(\ell)}{\prod_{i=0}^{n_{l}}\bar{D}_{i,l}}\right] = \begin{cases} \operatorname{OPP}\left[\frac{\sum_{r=0}^{r_{\max}} C_{\mu_{1}...\mu_{r};h,l}^{(r)} \ell^{\mu_{1}}...\ell^{\mu_{r}}}{\prod_{i=1}^{n_{l}}\bar{D}_{i,l}}\right] \\ \sum_{r=0}^{r_{\max}} C_{\mu_{1}...\mu_{r};h,l}^{(r)} \operatorname{TIR}\left[\frac{\ell^{\mu_{1}}...\ell^{\mu_{r}}}{\prod_{i=1}^{n_{l}}\bar{D}_{i,l}}\right] \end{cases}$$
(2.8)

It is now manifest that the output of the OPP reduction depends on both the loop and helicity considered while the TIR output only depends on the loop considered (i.e. the tensor integrals $T_l^{(r)}$ only carry a dependence on the index l, not h). For this reason, the number of independent OPP reductions performed per kinematic configuration is necessarily $L \times H$, that is the number of loop amplitudes times the number of helicity configurations. On the other hand, the number of independent TIR per phase-space points is only proportional to L since tensor integrals can be recycled across helicity configurations. For this reason, the evaluation of loop-induced matrix elements summed over helicity configurations is typically faster using TIR. Conversely, for the computation of a single helicity configuration, OPP type of reduction is preferable since the implementations of TIR currently available in MadLoop, namely PJFRY, Golem95⁵ and the in-house implementation IREGI, are slower for an equal number of calls to the Red operator (see appendix B for quantitative results on benchmark processes). Note that this statement is highly dependent on the TIR implementation considered, and comparisons presented in ref. [13] suggest that it might not hold true for the private TIR implementation in COLLIER [32, 33]. However, due to the different scaling of the complexity of TIR and OPP reduction with the rank of the loop integral, it is expected that OPP is always faster for larger ranks (typically $r \gtrsim 6$).

Given the above, it is unclear whether event generation is more efficient using TIR and an explicit sum over helicity configurations or using OPP reduction and a Monte-Carlo (MC) sampling over them. The outcome mostly depends on the quality of the helicity discrete importance sampling (i.e. the magnitude of its mild dependence with kinematics), the runtime speed of TIR implementations and the relative importance of the computational cost of the determination of the polynomial coefficients (which scales like $L \times H$). Our tests show that generating events with an MC over helicity configurations, using an independent importance sampling for each integration channel, yields better timings and we use it as our default (see section 2.2).

We now turn to the description of two additional minor improvements on Madloop. First, many loop-induced processes occur only via closed fermion loops where often the different massless flavours bring the exact same contribution and can therefore be recycled. Identical diagrams (couplings, propagator spins, masses and widths are compared) are detected at generation level and then traded for a multiplicative factor affecting one chosen representative diagram. For example, this leads to an improvement of a factor two for the production of electroweak bosons via gluon fusion. Secondly, because of Furry theorem, Feynman loop diagrams with an odd number of photon external legs can be exactly zero and their presence slows down the integration because Madevent must probe the corresponding channels many times before deciding that it can be safely discarded. To avoid this, Madloop has been modified so as to detect and remove such Furry loops at the diagram generation step (with a notification to the user).

⁴They are not completely independent, since most TIR implementations internally cache some intermediate reduction results and scalar integral computations so that they can be re-used across loops sharing some of their reduced topologies.

⁵The current version of Golem95 does not currently allow tensorial coefficients to be recycled.

⁶This means that the loop diagrams removed this way no longer show in the list of diagrams drawn by MADLOOP.

The loop-induced matrix element codes generated by Madloop have been validated in several ways. First, we compared numerical results for specific kinematic configurations of many processes against Madloop4 [10], whose implementation is completely independent of MG5aMC, and against Madloop5 in a mode that does not use the polynomial decomposition of the integrand numerator (see appendix A.2). The list of processes crosschecked includes, among others, $d\bar{d} \to hggg$ and all gluon fusion processes with up to three identical neutral massive bosons in the final states. To facilitate future comparisons, we report in appendix B the numerical result for a chosen phase-space point of the process $gg \to hhgg$. Secondly, at the integrated level, we compared our prediction for the partial decay width $z \to ggg$ to the result reported in ref. [34].⁷ Additional comparisons with the Higgs Effective Theory are presented in section 4. Finally, we tested Lorentz invariance, crossing symmetries and gauge invariance using Ward identities with the standard checks implemented via the command 'check' of MG5aMC interface.

2.2 Phase-space integration and event generation

The phase-space integration and event generation is based on the Madevent [26] algorithm that we improved in the context of this work. At its core lies the diagram enhancement method which separates the integration into a sum of integrals whose singularity structure is dictated by a single Feynman diagram topology. Each of these individual integrals, referred to as integration channel, is then integrated using an appropriate phase-space parametrisation undoing its underlying structure. For this reason, using Madevent phase-space mapping algorithms requires to build tree-level topologies from the contributing loop diagrams. This is achieved by contracting the loop to a single vertex point. It is important to stress here that this mapping to tree topologies is only used to setup the phase-space parametrisation, and at no point to build any sort of numerical estimate of the corresponding loop-induced amplitude (the full exact loop-induced matrix element is used throughout our implementation).

A Madevent run involves two steps. The first one is referred to as the *survey* and consists in computing the cross-section for each integration channel down to a given accuracy of 5%. Using the information on relative cross-sections and efficiencies provided by the survey, Madevent proceeds with a second step referred to as the *refine* where event generation takes place. The time necessary to run the refine step is approximatively linearly proportional to the requested number of unweighted events whilst the one of the survey is independent of this number.

We have implemented a series of improvements to Madevent, the most important of which being the implementation of a dynamical importance sampling for the Monte-Carlo over helicity configurations (i.e. the frequency of probing a particular helicity configuration is dynamically adjusted to its relative contribution). Notice however that, as it is the case for standard adaptive Monte-Carlo [35], we do not account for any correlation between the kinematic variables of integration and the sampling distribution of helicity configurations.

⁷The result reported in item g.7 of table 8 differs from the one of ref. [34] where the value of the top mass. α_s and α^{-1} are chosen to be 173 GeV, 0.134 and 128.0 respectively.

Helicity sum	Monte-Carlo	Exact				
Loop Reduction	CutTools	CutTools	TIR			
	Survey					
$pp \rightarrow hj$	13m (125k)	32m (260k)	9m (260k)			
pp o hjj	2d4h (1.2M)	16d10h (5.4M)	9d13h (5.4M)*			
gg o zz	$1\mathrm{h}06\mathrm{m}~(34\mathrm{k})$	12h50m (255k)	1h44m (255k)			
gg o zhg	11h13m (110k)	1d8h (516k)	1d4h (516k)*			
	Refi	ine				
$pp \rightarrow hj$	1h43m (385k)	23m (431k)	6m (431k)			
pp o hjj	7d17h (2.18M)	75d1h (20.6M)	51d19h (20.6M)*			
gg o zz	7h20m (407k)	4d13h (4.55M)	23h07m (5.78M)			
gg o zhg	23h03m (277k)	2d22h (1.13M)	3d14h (1.4M)*			

Table 1. Cumulated CPU-hours necessary for the generation of 10k unweighted events for various loop-induced processes. This corresponds to a Monte-Carlo accuracy on the cross-section typically better than a percent. The numbers in parenthesis specify the number of *polarised* (even when summing exactly over helicity configurations) phase-space points for which the matrix elements needed to be evaluated. The column 'TIR' only reports the fastest timing between using the PJFRY and IREGI implementation of TIR and we suffixed the timing by a star (*) when the latter is faster. For each process, we underlined the fastest of all approaches by reporting it in bold font.

The gain obtained thanks to this new operational mode is made explicit in table 1. In that table and for a small set of loop-induced processes, we present the cumulated CPU-hours⁸ necessary for the survey step as well as for the refine to 10k unweighted events. We also report the total number of phase-space points for which the matrix-elements needed to be evaluated during the integration.⁹ We warn the reader that the quantitative results reported here must not be interpreted too literally given that the speed of the node assigned by the cluster can vary from one run to the other. We compare timings for an integration using a Monte-Carlo sampling with an explicit sum over helicity configurations. In the latter case, we further compare three different reduction methods; OPP as implemented in Cuttools and TIR as implemented in PJFRY or IREGI.

We find that when summing exactly over helicity configurations for each phase-space points, TIR is advantageous thanks to the recycling of tensorial coefficients across these configurations (see section 2.1). However, in the case of processes of larger multiplicity $(pp \to hjj)$ or with many helicity configurations $(gg \to zz)$, this is not sufficient to overcome the gain obtained from sampling over helicity, which considerably reduces the number of polarised phase-space points that needs to be probed to reach a given accuracy.

⁸This is equivalent to how long the integration would have taken if it was run sequentially on a single CPU.

⁹Notice that for the processes $pp \to hj$ and $pp \to hjj$, the repartition of phase-space points probed across different partonic subprocesses is not the same for the survey and refine steps or between the two different integration techniques. This explains for example the difference of timing per phase-space point between the survey and refine steps.

Given that the typical time for the evaluation of a $2 \rightarrow 4$ loop-induced matrix element for a phase-space point can already reach several seconds (see table 14 in appendix B), it is of paramount importance to be able to scale Madevent parallelisation independently of the number of integration channels. In this way, even though the cumulated sequential CPU-hours necessary for the computation remains constant, the user time spent for the integration of a process can be reduced proportionally to the number of cores available. Although Monte-Carlo integration methods are intrinsically trivially parallel, adaptive techniques, where the phase-space probing distribution is improved over time, break the mutual independence of two successive iterations. The original approach of Madevent implements the simplest parallelisation in this context, which consists in running each channel of integration as an independent separate job. However, this is not sufficient for loop-induced processes which exhibit a small number of time-consuming channels. To push parallelisation further, we have therefore modified the steering of MADEVENT so as to submit multiple jobs on the cluster for each iteration. In between iterations, the phase-space sampling grids and cross-section results from each job are combined together to build the input of the next iteration which is again split into a series of new independent jobs.

Finally, we have also improved event generation. In Madevent, the unweighting operation follows each iteration and if it did not generate enough unweighted events then a new iteration is submitted –setup to probe twice as many phase-space points– and the events already generated are simply discarded. We ameliorated the unweighting step by allowing to combine events generated in any of the previous iterations. One caveat lies in the fact that if the MC sampling grids improve significantly from one iteration to the other, this procedure does not take advantage of the resulting increase in unweighting efficiency. We remedy this problem by estimating the remaining computing time for each of the two strategies (discarding or not events from previous iterations) and choosing the most efficient one.

Using a still private implementation of an interface between MadLoop and SHERPA, we carried a detailed comparison at the integrated level for the loop-induced process $gg \to ZZ$, including both the triangle (featuring an s-channel Higgs) and box topologies. In particular, we compared to the per-mil accuracy the cross-sections for each individual squared topology as well as for their interference only. We found perfect agreement between Madevent and Sherpa. We also checked that integrating all contributions together yields consistent results. Notice that in both computations of this check, the loop-induced matrix element implementation is identical, being the one provided by Madever, and as such this validation targets only Madevent integration procedure. Additional validations of the phase-space integration are presented in sections 4 and 5. Finally, collaborators have compared our predictions with results for the processes $pp \to VV$ obtained completely independently [36].

3 Results in the Standard Model

In this section, we present results for inclusive cross-sections of loop-induced processes within the Standard Model, whose parameters are set to the values listed in table 2.

Parameter	value	Parameter	value
$\alpha_S(m_Z^2)$	$\begin{cases} \text{ set by PDF if present } (0.13355) \\ 0.118 \text{ otherwise} \end{cases}$	$igg n_{lf}$	4
$\mu_R = \mu_F$	$\hat{\mu}$ (see text for def.)	$m_b = y_b$	4.7
$m_t = y_t$	173.0	Γ_t	0
G_F	1.16639e-05	α^{-1}	132.507
m_Z	91.188	Γ_Z	2.4414
$\mid m_W$	$\frac{M_Z}{\sqrt{2}}\sqrt{1+\sqrt{1-rac{4\pi}{\sqrt{2}}rac{lpha}{G_FM_Z^2}}}$	Γ_W	2.0476
m_H	125.0	Γ_H	0.00638
V_{ij}^{CKM}	δ_{ij}	$m_{e^{\pm}} = m_{\mu^{\pm}}$	0.0
$m_{ au^{\pm}} = y_{ au^{\pm}}$	1.777	$\Gamma_{ au^\pm}$	0.0

Table 2. Standard Model parameters used for obtaining the results presented in tables 4–8. Dimensionful parameters are given in GeV.

We considered all hadronic loop-induced processes in the SM up to three particles in the final states, featuring one, two or three heavy bosons and/or photons as presented in tables 4, 5 and 6 respectively. The seemingly missing processes are all zero, either because of Furry's theorem (such as in $gg \to ha$ for instance, where all fermionic loops with clockwise and anti-clockwise flow cancel pair-wise) or Landau-Yang's theorem [37, 38] that forbids a massive vector particle to decay into two identical massless ones, such as in $gg \to z$. In addition, we present in table 7 cross-sections obtained for a selected list of processes with four external final states as well as loop-induced processes with non-hadronic initial states.

For each process, we generated a sample of 10k unweighted events, yielding a Monte-Carlo accuracy on the inclusive cross-section of at least 1% but typically better. The central factorisation and renormalisation scales are set dynamically to half the sum of all final state transverse energies in the case of scattering processes and statically to the decaying particle mass in the case of decay processes; that is

$$\hat{\mu} = \begin{cases} m_X, & \forall \text{ decay proc. } X \to \{x_i\} \\ \frac{1}{2} \sum_{i=n_i}^{n_i + n_f} \sqrt{E_i^2 + P_{T,i}^2}, & \text{otherwise} \end{cases}$$
(3.1)

Processes with at least one external state Higgs accompanied by only jets and/or photons do not receive any tree-level contributions even in the presence of quarks. For these processes we considered the contributions from the gluon and all four massless quark flavours in the proton and jet definitions, that are denoted by p and j. For all other processes, we restricted ourselves to only gluons in the external states since the loop corrections to the corresponding processes with external quarks are formally NNLO. Notice that, unless the loop amplitudes are finite, the virtual-virtual contribution of NNLO corrections can, in principle, not be computed with our implementation because loop integrals are evaluated only up to $\mathcal{O}(\epsilon^0)$ in dimensional regularisation. There is however a proposal [39] for a formalism avoiding the computation of the $\mathcal{O}(\epsilon)$ terms of one-loop amplitudes in NNLO computations by capturing these terms with the one-loop insertion operator instead.

Cut	Constraint	Comment
$p_{t,j}$	> 20 GeV	$j \equiv \text{gluons and massless quarks}$
$p_{t,a}, p_{t,l}$	> 10 GeV	$a \equiv \text{photon}, l \equiv \text{any lepton}$
η_j	< 5	$\eta \equiv \text{rapidity}$
η_a,η_l	< 2.5	
$\Delta R_{j,j}, \Delta R_{j,a}, \Delta R_{a,a}, \Delta R_{l,l}$	> 0.4	angular separation, $\Delta R = \sqrt{\Delta \phi^2 + \Delta \eta^2}$

Table 3. General set of cuts applied (when applicable) to all processes of tables 4–8.

For all processes with coloured initial states, we used the MSTW 2008 PDF set [40] (with name 'MSTW2008lo68cl_nf4'). For each process, we indicate the maximum scale variation, denoted by $\Delta_{\hat{\mu}}$, obtained by independently multiplying the scales μ_r and μ_f by the customary factors one-half, one and two. We also show the PDF uncertainty $\Delta_{\rm PDF}$ obtained from the corresponding MSTW error sets. Both these quantities have been computed from a single run with central PDF set and scale using the exact reweighting approach implemented by the MG5AMC module SysCalc [41].

We applied the cuts listed in table 3 to all processes when applicable.

In addition to these cuts, some processes are subject to more specific changes in the simulation setup:

• $gg \to ZZ, gg \to W^+W^-$ (b.6, b.12):

Cut on heavy boson transverse momenta: $p_{t,V} > 1$ GeV.

The fermionic 4-point loop integral with massive identical final state vectors V features an integrable singularity at $p_{t,V} \to 0$ that we regulated with a technical cut at 1 GeV, alike what is done in the latest version of the code MCFM [42].

• $gg \to ZW^+W^-$ (c.10):

Complex mass scheme with $\Gamma_{\text{top}} = 1.49 \text{ GeV}$.

Some of the diagrams contributing to this process can have up to four loop propagators onshell, ¹⁰ and some of the resulting four-point scalar loop integrals are unstable for kinematic configurations with a total invariant mass slightly above twice the top mass. To avoid this issue, we considered here a non-zero top quark width within the complex mass scheme [43, 44], but keeping the weak boson widths set to zero since they are onshell in the external states. Such a partial assignment of the widths within the complex mass scheme is consistent at leading-order when there is no intermediate resonant weak bosons. In this context, the only difference w.r.t. the narrow width approximation is that the top quark Yukawa coupling as well as the mass in the numerator of top quark propagators are complex.

• $e^+e^- \to HH$ (e.2):

The widths of the massive bosons are set to zero in the loop propagators but kept

¹⁰An example of which is the pentagon with three top quark loop propagators and one bottom quark one, from which the Z-boson is emitted.

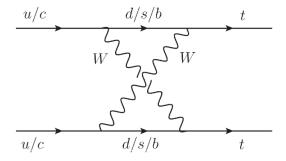


Figure 1. Representative diagram for the pair-production of same-sign top quarks in the SM.

finite (and equal to the values given in table 2) in the propagators of the tree structures attached to the loops. Contrary to the two other leptonic scattering processes presented in this section, this one does not involve fermionic loops but genuine weak loops. We stress that the complex mass scheme would be the optimal approach for accounting for finite-widths effect since it yields gauge-invariant results.¹¹

• $pp \rightarrow tt$ (f.1):

This process is extremely rare in the SM for three reasons: it only occurs via a box loop with two W-boson propagators (see figure 1) and it is suppressed by the square of CKM matrix off-diagonal elements as well as the bottom quark mass because of the GIM mechanism. Observing such final states would therefore be a clear indication of new physics. We chose the following values for the additional parameters entering this computation: $\Gamma_W = 0$ and the CKM matrix set to non-unity, expressed in terms of the Wolfenstein parametrization [46], with $\lambda = 0.2253$, A = 0.808, $\rho = 0.132$ and $\eta = 0.341$.

• Decay processes (g.x):

Processes **g.1**, **g.4** and **g.7** are computed completely inclusively. For processes **g.2**, **g.3**, **g.5** and **g.7**, all pairs of identical final state objects are restricted to have an invariant mass $\Delta m_{jj/aa} > 10 \,\text{GeV}$ and all decay products must have an angular separation of $\Delta R_{j/a,j/a} > 0.4$.

In tables 4–8, we denote by a dagger (†) processes whose inclusive cross-section has never been published and is, to the best of our knowledge, reported here for the first time. We prefix by a star (*) processes which are not readily available in the main public simulation tools MCFM [42], VBFNLO [47] or HPAIR [48].

4 A close-up on Higgs production

The purpose of this section is to illustrate the capabilities of MG5AMC in the context of loop-induced processes and to present additional validation material. All results in this

¹¹This application of the complex mass scheme within EW loop computations will be made possible soon within the MG5AMC framework [45]. Notice however that, being UV-finite, the case of loop-induced processes is considerably simpler for what concerns the application of the complex mass scheme.

Process Syntax		Cross-section (pb)	$\Delta_{\hat{\mu}}$ Δ_{PDF} Ref.
Single boson + jets		$\sqrt{s} = 13$	${ m TeV}$
a.1 $pp \rightarrow H$	p p > h [QCD]	17.79 ± 0.060	$^{+31.3\%}_{-23.1\%} ^{+0.5\%}_{-0.9\%} $
a.2 $pp \rightarrow Hj$	p p > h j [QCD]	12.86 ± 0.030	$^{+42.3\%}_{-27.7\%} ^{+0.6\%}_{-0.9\%} [49]$
a.3 $pp \rightarrow Hjj$	p p > h j j QED=1 [QCD]	6.175 ± 0.020	$^{+61.8\%}_{-35.6\%} ^{+0.7\%}_{-0.9\%} [49]$
*a.4 $gg \rightarrow Zg$	gg>zg[QCD]	43.05 ± 0.060	$^{+43.7\%}_{-28.4\%} ^{+0.7\%}_{-1.0\%} [34]$
*a.5 $gg \rightarrow Zgg$	gg>zgg[QCD]	20.85 ± 0.030	$^{+64.5\%}_{-36.5\%} ^{+1.0\%}_{-1.1\%} [50]$
† a.6 $gg \rightarrow \gamma g$	gg > ag [QCD]	75.61 ± 0.200	$^{+73.8\%}_{-41.6\%} \ ^{+0.7\%}_{-1.1\%} \ \ []$
† a.7 $gg \rightarrow \gamma gg$	gg > agg [QCD]	14.50 ± 0.030	$^{+76.2\%}_{-40.7\%}$ $^{+0.6\%}_{-1.0\%}$ [—]

Table 4. Inclusive cross-sections for loop-induced single electroweak boson production in association with up to two jets/gluons. A star (*) prefixes processes not readily available in the tools MCFM, VBFNLO or HPAIR. A dagger (†) prefixes processes whose inclusive cross-section is reported here for the first time. See text for details.

Proce	SS	Syntax	Cross-section (pb)	$\Delta_{\hat{\mu}}$ $\Delta_{ ext{PDF}}$	Ref.
Doub	le bosons + jet		$\sqrt{s} = 13\mathrm{T}$	eV	
b.1	$pp \rightarrow HH$	p p > h h [QCD]	$1.641 \pm 0.002 \cdot 10^{-2}$	$+30.2\% +1.1\% \\ -21.7\% -1.2\%$	[48]
b.2	$pp \rightarrow HHj$	pp > hhj [QCD]	$1.758 \pm 0.003 \cdot 10^{-2}$	+45.7% +1.2% -29.2% -1.2%	[51]
*b.3	$pp {\to} H\gamma j$	pp > haj [QCD]	$4.225 \pm 0.006 \cdot 10^{-3}$	$+38.6\% +0.4\% \\ -25.9\% -0.7\%$	[52]
*b.4	$gg \to HZ$	gg > hz [QCD]	$6.537 \pm 0.030 \cdot 10^{-2}$	+29.4% +1.0% -21.3% -1.1%	[53]
*b.5	$gg \! \to \! HZg$	gg > hzg [QCD]	$5.465 \pm 0.020 \cdot 10^{-2}$	+46.0% +1.2% -29.4% -1.3%	[52]
b.6	$gg \rightarrow ZZ$	gg>zz[QCD]	1.313 ± 0.004	+27.1% +0.7% -20.1% -1.0%	[42]
*b.7	$gg\! o\! ZZg$	gg>zzg[QCD]	0.6361 ± 0.002	$+45.4\% +1.0\% \\ -29.1\% -1.2\%$	[54]
b.8	$gg {\to} Z\gamma$	gg>za[QCD]	1.265 ± 0.0007	+30.2% $+0.6%$ $-22.2%$ $-1.0%$	[42]
*b.9	$gg \! o \! Z \gamma g$	gg>zag[QCD]	0.4604 ± 0.001	$+43.7\% +0.8\% \\ -28.4\% -1.1\%$	[55]
b.10	$gg \rightarrow \gamma \gamma$	gg>aa[QCD]	$5.182 \pm 0.010 \cdot 10^{+2}$	+72.3% +1.0% -43.4% -1.3%	[42]
*b.11	$gg {\to} \gamma\gamma g$	gg > aag [QCD]	19.22 ± 0.030	+59.7% +0.7% -35.7% -1.0%	[56]
b.12	$gg \rightarrow W^+W^-$	g g > w+ w- [QCD]	4.099 ± 0.010	$+26.5\% +0.7\% \\ -19.7\% -1.0\%$	[57]
*b.13	$gg \rightarrow W^+W^-g$	g g > w+ w- g [QCD]	1.837 ± 0.004	$+45.2\% +0.9\% \\ -29.0\% -1.1\%$	[58]

Table 5. Inclusive cross-sections for loop-induced double electroweak boson production in association with up to one jet/gluon. A star (*) prefixes processes not readily available in the tools MCFM, VBFNLO or HPAIR. A dagger (†) prefixes processes whose inclusive cross-section is reported here for the first time. See text for details.

section are for the LHC 13 TeV using generation level cuts and SM parameters identical to those of section 3. We focus here on Higgs production via gluon fusion and compare it to the Effective Field Theory (EFT) approach. This theory approximates the loop by the effective operator:

$$\mathcal{L}_{\text{eff}} = -\frac{C}{4} H G^a_{\mu\nu} G^{a\mu\nu} , \qquad (4.1)$$

Proce	ess	Syntax	Cross-section (pb)	$\Delta_{\hat{\mu}}$ $\Delta_{ ext{PDF}}$	Ref.
Triple	e bosons		$\sqrt{s} = 13\mathrm{T}$	eV	
*c.1	$pp \rightarrow HHH$	pp > hhh [QCD]	$3.968 \pm 0.010 \cdot 10^{-5}$	$+31.8\% +1.4\% \\ -22.6\% -1.4\%$	[59]
†c.2	$gg {\to} HHZ$	gg > hhz [QCD]	$5.260 \pm 0.009 \cdot 10^{-5}$	+31.2% +1.3% -22.2% -1.3%	[—]
$^{\dagger}\mathrm{c.3}$	$gg {\to} HZZ$	g g > h z z [QCD]	$1.144 \pm 0.004 \cdot 10^{-4}$	+31.1% +1.2% -22.2% -1.3%	[—]
†c.4	$gg {\to} HZ\gamma$	g g > h z a [QCD]	$6.190 \pm 0.020 \cdot 10^{-6}$	+29.3% +1.0% -21.2% -1.2%	[—]
$^{\dagger}\mathrm{c.5}$	$pp {\to} H\gamma\gamma$	p p > h a a [QCD]	$6.058 \pm 0.004 \cdot 10^{-6}$	$+30.3\% +1.1\% \\ -21.8\% -1.3\%$	[—]
*c.6	$gg {\to} HW^+W^-$	g g > h w+ w- [QCD]	$2.670 \pm 0.007 \cdot 10^{-4}$	$+31.0\% +1.2\% \\ -22.2\% -1.3\%$	[60]
†c.7	$gg \rightarrow ZZZ$	gg>zzz[QCD]	$6.964 \pm 0.009 \cdot 10^{-5}$	+30.9% +1.2% -22.1% -1.3%	[—]
†c.8	$gg {\to} ZZ\gamma$	g g > z z a [QCD]	$3.454 \pm 0.010 \cdot 10^{-6}$	+28.7% +0.9% -20.9% -1.1%	[—]
*c.9	$gg {\to} Z\gamma\gamma$	gg>zaa[QCD]	$3.079 \pm 0.005 \cdot 10^{-4}$	+28.0% +0.7% -20.9% -1.0%	[61]
†c.10	$gg \rightarrow ZW^+W^-$	g g > z w+ w- [QCD]	$8.595 \pm 0.020 \cdot 10^{-3}$	+26.9% +0.6% -19.5% -0.6%	[—]
†c.12	$gg \rightarrow \gamma W^+W^-$	g g > a w+ w- [QCD]	$1.822 \pm 0.005 \cdot 10^{-2}$	$+28.7\% +0.9\% \\ -20.9\% -1.1\%$	[—]

Table 6. Inclusive cross-sections for loop-induced triple electroweak boson production. A star (*) prefixes processes not readily available in the tools MCFM, VBFNLO or HPAIR. A dagger $(^{\dagger})$ prefixes processes whose inclusive cross-section is reported here for the first time. See text for details.

Process	Syntax	Cross-section (pb)	$\Delta_{\hat{\mu}}$ $\Delta_{ ext{PDF}}$	Ref.
Selected $2 \rightarrow 4$		$\sqrt{s} = 13 \mathrm{T}$	eV	
† d.1 $pp \to Hjjj$	p p > h j j QED=1 [QCD]	2.519 ± 0.005	$+75.1\% +0.6\% \\ -39.8\% -0.6\%$	[62]
*d.2 $pp \rightarrow HHjj$	p p > h h j j QED=1 [QCD]	$1.085 \pm 0.002 \cdot 10^{-2}$	+62.1% +1.2% -35.8% -1.3%	[63]
† d.3 $pp \rightarrow HHHj$	pp > hhhj [QCD]	$4.981 \pm 0.008 \cdot 10^{-5}$	$+46.3\% +1.4\% \\ -29.6\% -1.4\%$	[—]
† d.3 $pp \rightarrow HHHH$	p p > h h h h [QCD]	$1.080 \pm 0.003 \cdot 10^{-7}$	$+33.3\% +1.7\% \\ -23.4\% -1.7\%$	[—]
$d.4 gg \rightarrow e^+e^-\mu^+\mu^-$	g g > e+ e- mu+ mu- [QCD]	$2.022 \pm 0.003 \cdot 10^{-3}$	$+26.4\% +0.7\% \\ -19.4\% -1.1\%$	[64]
$^{\dagger} d.5 pp \to HZ\gamma j$	gg > hzag [QCD]	$4.950 \pm 0.008 \cdot 10^{-6}$	+45.8% +1.2% -29.3% -1.3%	[—]
Non-hadronic processes		$\sqrt{s} = 500 \mathrm{GeV},$	no PDF	
*e.1 $e^+e^- \to ggg$	e+ e- > g g g [QED]	$2.526 \pm 0.004 \cdot 10^{-6}$	$+31.2\% \\ -22.0\%$	[65]
† e.2 $e^+e^- \to HH$	e+ e- > h h [QED]	$1.567 \pm 0.003 \cdot 10^{-5}$		[—]
†e.3 $e^+e^- \to HHgg$	e+ e- > h h g g [QED]	$6.629 \pm 0.010 \cdot 10^{-11}$	$^{+19.2\%}_{-14.8\%}$	[—]
*e.4 $\gamma\gamma \to HH$	aa>hh [QED]	$3.198 \pm 0.005 \cdot 10^{-4}$		[66]
Miscellaneous		$\sqrt{s} = 13 \mathrm{T}$	eV	
† f.1 $pp \rightarrow tt$	pp>tt[QED]	$4.045 \pm 0.007 \cdot 10^{-15}$	$+0.2\% +0.9\% \\ -0.8\% -1.0\%$	[—]

Table 7. Inclusive cross-sections for various $2 \to 4$ processes as well as processes with non-hadronic initial states. A star (*) prefixes processes not readily available in the tools MCFM, VBFNLO or HPAIR. A dagger (†) prefixes processes whose inclusive cross-section is reported here for the first time. See text for details.

Process	Syntax	Partial width (GeV)	Ref.
Bosonic decays			
g.1 $H \rightarrow jj$	h > j j [QCD]	$1.740 \pm 0.0006 \cdot 10^{-4}$	[49]
\star g.2 $H \rightarrow jjj$	h > j j [QCD]	$3.413 \pm 0.010 \cdot 10^{-4}$	[49]
$\dagger g.3 H \rightarrow jjjjj$	h > j j j QED=1 [QCD]	$1.654 \pm 0.004 \cdot 10^{-4}$	[—]
g.4 $H \rightarrow \gamma \gamma$	h > a a [QED]	$9.882 \pm 0.002 \cdot 10^{-6}$	[67]
† g.5 $H \rightarrow \gamma \gamma jj$	h > a a j j [QCD]	$7.448 \pm 0.030 \cdot 10^{-13}$	[—]
†g.7 $H \rightarrow \gamma \gamma \gamma \gamma$	h > a a a a [QED]	$1.546 \pm 0.006 \cdot 10^{-14}$	[—]
$\star g.8 Z \rightarrow ggg$	z > g g g [QCD]	$3.986 \pm 0.010 \cdot 10^{-6}$	[34]

Table 8. Partial decay widths for selected decay processes occurring via loops only. A star (*) prefixes processes not readily available in the tools MCFM, VBFNLO or HPAIR. A dagger (†) prefixes processes whose inclusive cross-section is reported here for the first time. See text for details.

where H is the Higgs field, $G^a_{\mu\nu}$ is the gluon field strength tensor and C is the Wilson coefficient (known up to N⁴LO) [68–70]. This approximation was recently used in the context of the computation of the Higgs cross-section at N³LO QCD accuracy, exhibiting a scale uncertainty of 2% only [6]. At this level of precision it is important to consider the corrections to the EFT approach, by including effects due to the finite top quark mass [71–73] as well as the interference between top and bottom quark loops [74, 75].

The importance of these contributions is already significant at leading order accuracy. In table 9, we compare the LO cross-section for the Effective Field Theory approach (EFT)¹² with the SM exact loop-induced process in two scenarios: first with massive bottom quark (labelled 'LI') and with massless bottom quark (labelled 'NoB') where the contribution of the bottom quark loop is vanishing (both when interfering with the top quark loop and when squared against itself). For the zero jet multiplicity, we have a perfect agreement between the 'NoB' case and the 'EFT' one because the effective field theory is valid when $\sqrt{\hat{s}} = m_H < 2m_t$.¹³ In presence of radiation, the total energy of the event can lie outside the validity range of the EFT theory and this explains the difference observed between these two schemes. Figure 2 (left part) shows the Higgs p_T distribution for various computational setups and it clearly demonstrates that the EFT breaks down for large Higgs transverse momenta.

Another effect emphasised in table 9 is the importance of the interference of the top and bottom quark loops. For the zero jet multiplicity case, this interference is negative because of the absorptive part of the bottom quark loop which is below threshold, unlike the purely real top quark loop. In presence of additional jets, the interference can be either positive or negative, leading to a milder effect on the cross-section but affecting the shape of the distribution. In figure 2 (right part), we show the interference contribution as a function

¹²We use the built-in 'heft' model of MG5AMC [76].

¹³This very good agreement is also due to the presence of mass correction factors in the 'heft' model.

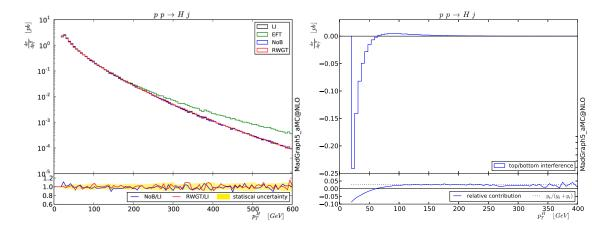


Figure 2. Differential distribution of the Higgs transverse momentum. The left panel presents the prediction obtained within the three different computational setups LI, EFT and NoB introduced in table 9. The red curve, labelled 'RWGT', is obtained by reweighting events generated from the effective theory approach with the exact loop-induced matrix element including all top- and bottom quark effects (therefore strictly equivalent to the 'LI' prediction in the infinite statistics limit). The bottom inset of the left panel shows the ratios between the various predictions, overlaid (in yellow) by the one sigma statistical error band. The right panel shows the contribution of the interference between the top and bottom quark loops, and its bottom inset indicates its contribution relative to the total cross-section.

process	EFT	Exact loop-Induced (LI)	Exact loop-Induced $m_b = 0$ (NoB)
$gg \rightarrow h$	19.996(4) pb	17.79(6) pb	19.94(4) pb
$pp \rightarrow hj$	13.41(2) pb	12.86(4) pb	13.24(4) pb
$pp \rightarrow hjj$	6.31(2) pb	6.18(2) pb	6.13(1) pb

Table 9. Comparison of the cross-section for loop-induced Higgs production computed in different setups. The first column reports the prediction from the Effective Field Theory (EFT) limit using the 'heft' model [76]. The cross-sections of the second column (LI) are computed by directly integrating the loop-induced diagrams, hence keeping all mass effects. The setup of the last column (NoB) is identical to that of the second one, except for the fact that the contribution from bottom quark loops is removed. We do not include the vector boson fusion contribution in the cross-sections reported for the process $pp \to Hjj$.

of the Higgs transverse momentum (for the process $pp \to Hj$). At low p_T , we recover the behaviour of the 0-jet multiplicity case featuring a negative interference effect which contributes to 10% of the total cross-section. Conversely, at high p_T , the interference of the bottom and top quark loop diagrams is constructive and its relative contribution tends to a constant equal to the ratio of the corresponding Yukawa couplings: $\frac{y_b}{y_b+y_t} = 2.7\%$.

The left panel of figure 2 features a fourth prediction labelled 'RWGT', short for reweighting. This prediction corresponds to the differential cross-section predicted by the Effective Field theory where the weight of each event has been rescaled by $\frac{|\mathcal{M}_{LI}^h|^2}{|\mathcal{M}_{EFT}^h|^2}$, with \mathcal{M}_{LI}^h being the loop-induced matrix element for the helicity configuration h computed for the kinematic configuration of the event considered. With infinite statistics, the prediction based on reweighting must be identical to the one obtained from a direct integration of the

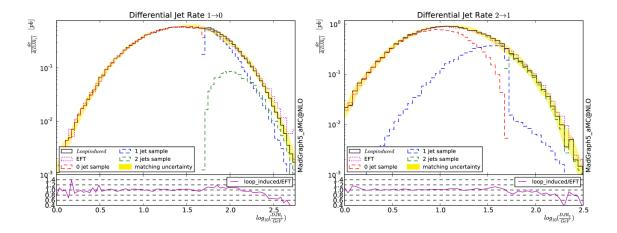


Figure 3. First two Differential Jet Rate (DJR) histograms for exact loop-induced Higgs production predictions matched to PYTHIA6 and merged with up to two additional jets. The bottom insets show the ratio of the prediction using exact loop-induced matrix elements to the one performed within the Effective Field Theory (EFT) framework.

loop-induced matrix element. We check that the ratio between these two predictions (shown in the bottom inset) is always compatible with one, given the statistical uncertainty whose one-sigma variation is given as the yellow band. This represents a non trivial validation of Madevent phase-space integration for loop-induced processes.

As it is the case for tree-level computations, MG5AMC can perform matched and merged computations in the context of loop-induced processes. The MLM merging (either k_T -MLM or shower k_T [77]) is available and fully automatic when linked to PYTHIA6 [78]. As an example of such computation, we present plots for Higgs production merged with up to two additional jets in the k_T -MLM scheme. In figure 3, we present the N^{th} differential jet rate plot (DJR_{< N>}) which corresponds to the scale for which the k_T clustering algorithm switches from an N to N-1 jet description, that is the scale associated to the N^{th} emission. This observable is most sensitive to the matching/merging since it is directly related to the variable disentangling matrix-element emissions from parton shower ones. The parton shower is not allowed to radiate in the phase-space region above the merging scale (set here to $Q_{\text{match}} = 50 \,\text{GeV}$ as in [79]) since this region is already populated by partonic events generated using matrix elements of higher multiplicity. ¹⁴ Therefore, having a smooth transition at Q_{match} for the sum of samples (distribution in black) is an important check of the quality of the matching/merging procedure. For DJR₁, a small discontinuity can be observed, originating from the fact that the bottom and top quark interference effect is not accounted for by the parton shower.

¹⁴There are two exceptions to this rule: first, for the highest multiplicity sample, the shower can radiate up to the scale of the softest matrix element jet and secondly a jet can be excluded from the matching if an emission is due to a diagram which does not have a counterpart in the parton shower description. In the latter case, the event is seen by the matching procedure as having one less jet, since the corresponding jet emission is excluded. This explains why the dashed blue curve (corresponding to the single jet multiplicity) does not vanish above the matching scale for the DJR₂ plot (left panel of figure 3).

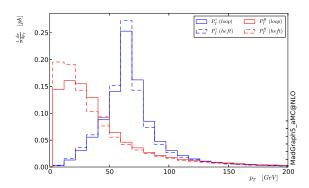


Figure 4. Higgs transverse momentum differential distribution in a matched/merged (k_T -MLM, $Q_{\text{match}} = 50 \,\text{GeV}$) prediction with up to two jets simulated with matrix elements. We present p_T distributions for both the Higgs and the hardest (p_T -ordered) photon into which it decays.

	Type	$\tan \beta$	α/π	m_{h^0}	m_{H^0}	m_{A^0}	m_{H^\pm}	m_{12}^{2}
B1	II	1.75	-0.1872	125	300	441	442	38300
B2	I	1.20	-0.1760	125	200	500	500	-60000
В3	II	1.70	-0.1757	125	350	250	350	12000

Table 10. Benchmark parameter sets for the two Higgs Doublet Model (2HDM) used for the computations presented in this section. All masses are given in GeV. The top quark mass is set to 173 GeV and the bottom quark mass to 4.75 GeV.

Finally, figure 4 shows the normalised distribution of the Higgs transverse momentum obtained from the same matched and merged sample. This plot also presents the transverse momentum of the hardest photon when considering the Higgs decaying into two photons (simulated in the narrow-width approximation). Notice that the discrepancy between the EFT and the loop-induced prediction is only due to differences in the production mechanism since the (loop-induced) matrix element for any 2-body decay is a constant over phase-space.

5 Loop-induced processes within BSM models: the 2HDM example

Loop-induced processes simulation with MG5AMC is not limited to the Standard Model but can also be extended to a large class of BSM models. The framework supports models following the NLO UFO format [80–82] which can be automatically created by Feyn-Rules/NLOCT [83, 84]. Since loop-induced processes are finite, it is not required to have UV counterterms specified in the NLO UFO model, therefore allowing to compute loop-induced processes even for models for which automatic UV renormalisation is currently not possible. The computation of the R_2 Feynman rules is however still necessary (see section 2.1).

In this section, we present results in the two Higgs Doublet Model (2HDM) [85] for the three benchmark parameter sets presented in table 10 and introduced in refs. [27, 86]. Ref. [27] computes the cross-section of the associated production of a Z boson with all

	$gg o Zh^0$	$gg o ZH^0$	$gg o ZA^0$
B1	$113.6 {}^{+28.9\%}_{-21.2\%} {}^{+1.0\%}_{-1.2\%}$	$682.4 {}^{+29.6\%}_{-21.5\%} {}^{+1.2\%}_{-1.2\%}$	$0.6203 {}^{+32.5\%}_{-23.0\%} {}^{+1.9\%}_{-1.9\%}$
B2	$\begin{array}{ c c c c c c c c c c c c c c c c c c c$	$1545 {}^{+30.1\%}_{-21.8\%} {}^{+1.3\%}_{-1.3\%}$	$0.8614 {}^{+33.0\%}_{-23.3\%} {}^{+2.0\%}_{-2.0\%}$
В3	$169.9 {}^{+28.1\%}_{-19.9\%} {}^{+1.4\%}_{-0.5\%}$	$0.8968 \stackrel{+31.2\%}{_{-22.3\%}} \stackrel{+1.5\%}{_{-1.6\%}}$	$1317 {}^{+28.4\%}_{-20.8\%} {}^{+1.0\%}_{-1.0\%}$

Table 11. Inclusive cross-sections (in fb) for loop-induced Z boson production in association with each neutral Higgs of the 2HDM model at the 14 TeV LHC. We report results for the three benchmark parameters sets introduced in table 10. The first uncertainty (in percent) refers to scale variations by factors $\frac{1}{2}$, 1 and 2 while the second one refers to PDF uncertainty. Both are computed by SYSCALC at no additional computational cost.

	$gg \rightarrow H^+H^-$	$q \bar q o H^+ H^-$
B1	$0.2334 {}^{+34.0\%}_{-23.8\%} {}^{+2.2\%}_{-2.2\%}$	$0.7669 {}^{+5.9\%}_{-5.4\%} {}^{+1.1\%}_{-1.0\%}$
B2	$\begin{array}{ c c c c c c c c c c c c c c c c c c c$	$0.4406 {}^{+6.5\%}_{-5.9\%} {}^{+1.4\%}_{-1.0\%}$
В3	$0.618 {}^{+32.8\%}_{-23.2\%} {}^{+1.9\%}_{-1.9\%}$	$2.072 {}^{+4.6\%}_{-4.3\%} {}^{+0.9\%}_{-0.8\%}$

Table 12. Inclusive cross-sections (in fb) for the production of a pair of 2HDM charged scalars at the 14 TeV LHC for the three benchmark parameters sets introduced in table 10. The first uncertainty (in percent) refers to scale variations by factors $\frac{1}{2}$, 1 and 2 while the second one refers to PDF uncertainty. Both are computed by SYSCALC at no additional computational cost.

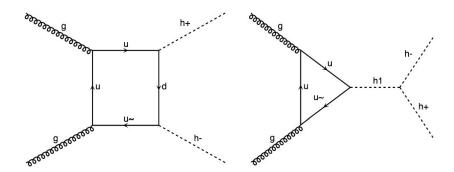


Figure 5. Representative diagrams for the production via gluon fusion of a pair of charged Higgs in the two Higgs doublet model.

the 2HDM scalars using a reweighting approach. As a validation of our method, we have reproduced the computation presented in table 6 of ref. [27]. The only two differences with respect to the parameters used in section 3 is the c.o.m. energy set to 14 TeV and the renormalisation and factorisation scales set to the partonic invariant mass. Our results are reported in table 11 and show perfect agreement.

In table 12, we present results for the production of a pair of charged Higgs via gluon fusion (see figure 5) and we compare it to the tree-level channel with initial-state quarks. Even if the loop-induced contribution is here formally NNLO, it is numerically important. Moreover, the loop-induced contribution differs significantly in its kinematic distribution, as illustrated in figure 6 where we show the system invariant mass and the transverse

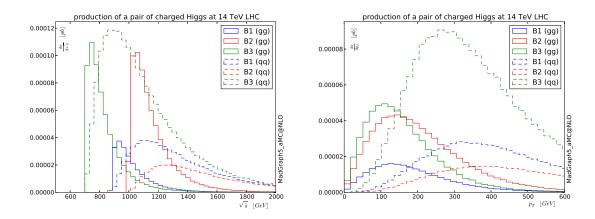


Figure 6. Differential distributions at the 14 TeV LHC for the production of a pair of charged Higgs. We present separately the loop-induced gluon initiated production (solid line) and the tree-level quark initiated one (dashed line).

momentum distribution of each partonic subprocess. For all benchmark points, the distributions are softer for the loop-induced production channel because of the differences in the relevant parton density functions.

6 Conclusion

We have presented a new public extension of Madgraph5_AMC@NLO capable of automatically simulating loop-induced processes within both the Standard Model and BSM theories. Our implementation does not rely on any predefined set of processes and instead generates on demand an optimised code tailored to the loop-induced process of interest. This is achieved by combining the capabilities of Madloop for the generation of loop-induced matrix elements with those of Madloop for phase-space integration.

Particular emphasis is put on run time and we have optimised both aforementioned codes for the purpose of loop-induced processes whose matrix-elements are considerably slower to evaluate than tree-level ones. We have first determined that, within our framework, the most efficient approach is to employ the OPP reduction method for a given helicity configuration, which we pick for each phase-space point according to a probability set by importance sampling. A second improvement is the computation of the loop matrix elements by projecting its colour structures onto the colour-flow basis. This also provides the associated leading colour information necessary for event generation and required by parton shower programs. Finally, we have restructured MADEVENT code so as to allow for an arbitrary parallelisation of the computation.

Thanks to these developments, it is possible to compute all $2 \to 2$ loop-induced processes on a laptop and all $2 \to 3$ ones (and most $2 \to 4$) on a small size cluster. As a proof of this statement, we have computed a large list of cross-sections in the Standard Model including all loop-induced processes up to $2 \to 3$ and a couple of $2 \to 4$ processes as well as some decay and non-hadronic scattering processes. The implementation was

carefully validated against results in the literature for both integrated distributions and local phase-space points.

Our approach is fully differential and compatible with standard matching and merging procedures like the MLM approach supported by MG5AMC; this is emphasised by phenomenological results and distributions presented for the case of Higgs production. Finally, the flexibility and generality of MG5AMC regarding the support of BSM models is maintained and we illustrated this with results for various loop-induced processes within the two Higgs doublet model.

This work fills a gap in the spectrum of modern tools capabilities and it opens the door to many applications whose exploration will no longer be hindered by the technical difficulties of simulating loop-induced processes.

Acknowledgments

We would like to thank all the authors of MG5AMC, and in particular Fabio Maltoni and Tim Stelzer, for their help and support at many stages of this project. We would also like to thank Benoit Hespel, Stefan Hoeche, Huasheng Shao and Eleni Vryonidou, for their help during the validation of our implementation. Finally, we thank the CP3 IT team for their constant support. V.H. is supported by the Swiss National Fund for Science (SNFS) with grant P300P2 161050. O.M. is supported by a Durham International Junior Research Fellowship. This work is supported in part by the IISN "MADGRAPH" convention 4.4511.10, by the Belgian Federal Science Policy Office through the Interuniversity Attraction Pole P7/37, by the European Union as part of the FP7 Marie Curie Initial Training Network MCnetITN (PITN-GA-2012-315877), and by the ERC grant 291377 'LHCtheory: Theoretical predictions and analyses of LHC physics: advancing the precision frontier'.

A Manual

In this appendix, we present minimal information on how to generate events for a given loop-induced process. We then proceed with the description of the new options introduced in MG5AMC version 2.3.0 and their particular application in the context of loop-induced, tree-level and NLO computations.

A.1 Basic commands

The steps needed to generate loop-induced processes are very similar to the ones needed to generate a tree-level and/or an NLO computation within the MG5AMC framework. For the reader familiar with that environment, it should be enough to stress that for processes without any Born diagrams, the 'generate' command suffixed with the NLO syntax (i.e. adding '[QCD]' at the end of the process definition) will automatically consider the corresponding loop-induced process. From now on, we adopt a pedantic approach and do not assume any prior knowledge of the tool.

The MG5AMC framework is a meta-code generating optimised numerical programs for the simulation of user-defined scattering/decay processes [18]. The code offers an interactive interface, that can be started with the script <MG_install_path>/bin/mg5_aMC,

where the user can enter commands to specify the processes/runs he is interested in. ¹⁵ All commands and options are documented within the code, and detailed information can be obtained by typing 'help COMMAND'. The list of all commands available are listed by typing 'help'. Finally, a built-in tutorial can be started using the command 'tutorial'. We now proceed to describing the succession of the four commands characteristic of the steering of a simulation.

• import model < MODEL_NAME>:

This command allows to import a new model. In the context of loop induced processes, only NLO UFO models are supported. Such models can be generated via FEYNRULES [83] thanks to the NLOCT package [84]. If this command is skipped, a simplified SM model (with diagonal-CKM and massless quark/leptons up to second generation) is loaded by default.

Examples:

import model loop_qcd_qed_sm import model 2HDM_NLO

• generate $\langle PROCESS_DEFINITION \rangle$:

This line corresponds to the definition of the process of interest and to the generation of the corresponding Feynman diagram. The process definition consists in a string with the initial state and final state particles (separated by '>'). To specify a loop-induced process, one must suffix the process definition with the tag '[QCD]' (same as for NLO QCD computations). In the presence of this tag, Madloop first checks whether it receives tree level contributions; if it does, then a standard NLO computation is performed. It is possible to use the tag '[noborn=QCD]', forcing Madloop to build matrix elements using the square of loop diagrams (i.e. loop-induced mode) without checking for the existence of tree-level contributions.

Examples:

```
generate p p > h j [QCD]
generate p p > t t [QED]
```

If one is interested in only the loop matrix element evaluation for a given kinematic configuration (i.e. not including the integration and event generation related code), the tag [virt=QCD] should be used instead. The subsequent 'launch' command then asks for the specification of the phase-space point and model parameters and returns the corresponding numerical value of the loop matrix-element. A dynamic library of the fortran code produced by Madloop for the matrix element computation can then easily be produced by running the shell command 'make OLP' in the 'SubProcesses' directory of the process output folder.

Example:

generate h > g g [virt=QCD]

¹⁵All those steps can also be done without using the interactive interface (i.e. scripting). For more information on this please read: https://answers.launchpad.net/mg5amcnlo/+faq/2186.

• output $\langle PATH \rangle$:

This starts the generation, in the specified path, of the numerical code for the process of interest.

Example:

output MY_NEW_RUN

• launch < PATH>:

This command starts the actual computation of the cross-section and the generation of events. The code first asks two preliminary questions. First, the list of external tools (Pythia6 [78], Delphes [87], Madspin [88], ...) that one wishes to use in this simulation can be turned on. Then, the user is given the option to edit various configuration files, including the model parameters. This part is identical to the case of leading order computations and we refer to [18] for more details in this subject. Once the simulation is completed, various outputs are written in the folder '<PATH>/Events' and a convenient html summary is generated in '<PATH>/crossx.html'.

Example:

launch MY_NEW_RUN

A.2 Description of new MadGraph5_AMC@NLO options

In this new version of MG5AMC (version 2.3.0), we have introduced a couple of additional options related to the simulation of loop-induced processes. The following options can be modified in the file ' $input/mg5_configuration.txt$ ' or directly via the interface using the 'set' command.

- cluster_size [default=100]: this parameter allows to arbitrarily scale the requested number of jobs to be proportional to the size of the cluster. By increasing the cluster size, MG5AMC splits iterations into more jobs, each probing less phase-space points. As of now, this parameter applies for the simulation of loop-induced processes only.
- cluster_local_path [default=None]: this parameter avoids either to transfer PDF sets to the cluster nodes or to read them directly on a central disk. This path should point to a (node specific) directory containing the associated PDF sets (either those from LHAPDF or built-in ones). A typical usage is to set this path to a local directory mirrored via CVMFS.
- max_npoint_for_channel [default=3]: this parameter controls what topologies enter the multi-channeling to be used for integrating loop-induced processes. For instance, when set to 4, all loop diagrams with 4 or less loop propagators seed their own channel of integration. This means that tree topologies obtained by shrinking up to box loop diagrams are considered for the multi-channeling and therefore integrated separately. In general, we do not observe any significant gain (when not detrimental) when setting this parameter to 4 or larger (except in the case of $gg \to zz$). We stress here that, for this parameter to take effect, it must to be modified prior the generation of the source code of the process considered.

- loop_colour_flows [default=dynamical]: the computation of partial colour subamplitudes (i.e. amplitudes for fixed colour flows) is turned off by default for the case of NLO virtual matrix elements and turned on for loop-induced matrix elements. This is because in the former case it comes at the price of giving up loop reduction at the squared amplitude level, hence slowing down Madloop execution speed since the number of OPP reductions is no longer independent of the number of contributing helicity configurations. This option can however be turned on (before Madloop writes out the source code for the process) since colour subamplitudes can be necessary for certain applications, such as NLO event generation within the context of a controlled colour expansion [89] and/or Monte-Carlo over colours. Partial colour amplitudes (called JAMP in the code) can then be accesses and combined as needed by modifying the user-defined subroutine '*_COMPUTE_COLOR_FLOWS_DERIVED_QUANTITIES' present in the source code file 'compute_color_flows.f'.
- loop_optimized_output [default=True]: this option corresponds to using the polynomial decomposition of the integrand numerator (eq. (2.6)), introduced in [13], to optimise the use of OPP reduction and allow to interface TIR tools. For debugging and validation purposes it is useful to be able to turn this option off (before generating the loop matrix element code) and to force Madloop to recompute the complete integrand numerator for each new value of the loop-momentum specified by the OPP reduction procedure. This provides a strong check on the correctness of the computation of the polynomial coefficients.

On top of the parameters above which control the way the code is generated and then handled by the cluster, we also introduced new entries in 'run_card.dat', which can be accessed and modified at any time, including after code generation.

- nhel: this parameter was already defined in previous versions of the code but its effect changed in MG5AMC v2.3. 'nhel' can now only be set to '0' or '1', in which case all, respectively exactly one, helicity configuration(s) are/is considered for each phase-space point. The difference with previous versions is that the helicity configuration picked for each phase-space point is chosen according to a dynamical importance sampling Monte-Carlo method. The default value for this parameter is taken to be '1' for loop-induced process and '0' for tree level computations (this parameter is not available for NLO computations). We stress that when setting this parameter to '0' for loop-induced processes, it is more efficient to select the tensor integral method PJFRY or IREGI as the preferred reduction by modifying the parameter 'MLReductionLib' of the 'MadLoop_card.dat' configuration file.
- dynamical_scale_choice: when a dynamical scale is chosen, this parameter selects its functional form (cf. table 13 for a list of predefined functional forms).
- survey_splitting: for the phase-space integration of loop-induced processes, this parameter allows to define the number of nodes assigned to the integration of one given channel integration during the survey/gridpack generation. Notice that the

value	dynamical_scale_choice meaning		
-1	default case:		
	LO code: transverse mass of the 2 \rightarrow 2 system resulting		
	of a k_T clustering		
	NLO code: sum of the transverse mass divide by 2	$\frac{1}{2}\sum_{i=1}^{N}\sqrt{m_i^2+p_{T,i}^2}$.	
0	user defined scale, specified in the file $'setscales.f'$		
1	total transverse energy of the event	$\sum_{i=1}^{N} \frac{E_{i} \cdot p_{T,i}}{\sqrt{p_{x,i}^{2} + p_{y,i}^{2} + p_{z,i}^{2}}}.$	
2	sum of the transverse mass	$\sum_{i=1}^{N} \sqrt{m_i^2 + p_{T,i}^2}$.	
3	sum of the transverse mass divide by 2	$\frac{1}{2} \sum_{i=1}^{N} \sqrt{m_i^2 + p_{T,i}^2}.$	
4	partonic energy	$\sqrt{\hat{s}}.$	

Table 13. Values supported in 'run_card.dat' for the new entry 'dynamical_scale_choice' and their corresponding functional form of the factorisation and renormalisation scale μ_F and μ_R . This parameter applies for both leading order and next to leading order computations.

parallelisation of the second stage of the simulation (which completes event generation and is referred to as the *refine* step) is controlled by the parameter <code>cluster_size</code> instead.

- job_strategy: this parameter controls the parallelisation strategy for the simulation of high multiplicity tree level simulations (especially important for an efficient handling of the simulation of the highest multiplicity sample in the context of an MLM merging gridpack generation). The three possible integer values taken by this option are:
 - '0': the original behaviour already adopted in previous versions where each submitted jobs performs successively the integration of two channels of integration.
 - '1': this mode changes the behaviour for the highest multiplicity sample, where the associated jobs run a single channel of integration. The number of jobs submitted in this case is therefore increased by two, hence reducing the running time for this sample by the same factor.
 - '2': this mode uses the same algorithm as the one introduced for loop-induced computations for the highest multiplicity sample and uses the mode '1' for the next-to-highest multiplicity sample.

The default value of some of the 'run_card' parameters are now dynamically chosen depending on the process considered, so as to better reflect what is typically expected in this case. These parameters remain accessible and can be modified by the user; only their default value is changed. The parameters for which the default value can differ depending on the process considered are:

- energy of the beam: for electron-positron collision, the default energy is set to 1 TeV (500GeV per beam). The default collision energy for all other processes is 13 TeV.
- PDF type: if the particles in the initial states of the process are constituted of quarks, gluons or photons then the proton PDFs are used. Otherwise, this parameter is set to the fixed energy scheme without PDF.
- MonteCarlo over helicity: monte-Carlo over helicity is turned off for tree-level simulations and turned on for loop-induced ones. This options is not available for NLO computations.
- maxjetflavour/asrwgtflavour: set accordingly to the number of quark flavours appearing in the initial states.
- cuts: for (LO) width computation, all cuts are turned off by default. Unlike previous versions of the code, the cuts defined in the run_card.dat are now applied to the computation of the partial width as well.
- matching parameter: at LO, if all the processes considered only differ by their jet multiplicity, the MLM matching/merging (ickkw=1) scheme is turned on by default with a parton level cut ('xqcut') of 30 GeV.

Finally, a new MadSpin option allows to simulate arbitrary decays (including three-body and loop-induced decays) but without any spin correlation (between production and decay) and without BreitWigner smearing. The detailed description of this new functionality is deferred to a future work, and here we limit ourselves to mentioning that this feature can be used by adding the line 'set spinmode none' at the beginning of the MadSpin configuration file.

B Benchmark results for various loop-induced Higgs production processes

We start here by presenting the numerical result for the evaluation of the matrix element for the loop-induced process $gg \to hhgg$, chosen both for its complexity and importance as a background to double Higgs production in vector boson fusion. The SM parameters used in this computation are those specified in table 2 with α_s set to 0.118. The kinematic configuration considered is:

```
[GeV]
                                p_x
                                                       p_y
                                                                              p_z
  p_{g_1} = (500
                                                     , 0
                               , 0
                                                                            , 500
                                                                                                   )
  p_{a2} = (500)
                                                                                                   )
                                                                            -500
  p_{h_3} = (148.556611322403)
                               , -20.0350647739655
                                                     , 36.3342710976818
                                                                            , -68.7203295313605
                                                                                                   )
  p_{h_4} = (322.824972379014)
                               , -94.1433807610584
                                                     , -273.713728753781
                                                                           , 69.3453772222178
                                                                           , 44.9173801606153
  p_{q_5} = (138.118065647892)
                               , -95.9848700486689
                                                     , -88.5772755257372
  p_{g_6} = (390.500350650690)
                             , 210.163315583693 , 325.956733181836 , -45.5424278514726
```

We report here the squared loop-induced matrix element¹⁶ computed for the phase-space point above, summed over all helicity and colour configurations.

$gg \rightarrow hhgg$	$[\mathrm{GeV}^{-4}]$
$ \mathcal{M}^{(LI)} ^2$	1.3033633142042775e-12

This particular computation is performed in quadruple precision and stability tests show that all 17 double precision digits are numerically stable. As for NLO computations, the standalone Madloop output can be used for crosschecking an independent implementation of the calculation (see how in appendix A.1).

We now turn to listing MadLoop performances in table 14. On top of the process $qq \to hqqq$, we also consider $qq \to hh$, $qq \to hhq$ and $qq \to hqqq$ so as to reflect the scaling of Mad Loop timings with the multiplicity and number of Feynman diagrams. The profiling presented for these processes, as well as for any other, can be automatically reproduced by running the command 'check profile cess_definition>' from the MG5AMC interactive interface. The timings indicated do not include any numerical stability test nor do they account for the fraction of points for which it is necessary to use quadruple precision arithmetics. The percentages in parenthesis specify the fraction of the running time spent for the computation of the polynomial coefficients of the numerator integrand. The complementary time is entirely spent in the loop reduction algorithm. Table 14 illustrates various points discussed in the technical section 2.1, especially the fact that only the OPP loop reduction time scales with the number of helicity computed. We refrained from showing the timing using GOLEM95 reduction for the case where the matrix element is summed over helicity configurations, because the recycling of tensorial coefficients is not yet implemented for this tool. In general, even though TIR reduction allows for faster timing when summing over helicity configurations, it remains much larger than for the computation of a single helicity configuration, hence our default approach of using OPP reduction in conjunction with a Monte-Carlo over helicity configurations.

The number of topologies refers to the number of different sets of loop propagator denominators present in the computation. In the computation of the virtual matrix element for NLO predictions, the integrand numerators of all loops sharing the same denominator topology can be added together before being reduced, hence greatly diminishing the number of necessary OPP reductions. This grouping of topologies is not applicable for loop-induced computation when using OPP reduction, but TIR can benefit from it since tensor integrals can be recycled across loops sharing the same denominator topology.

It is interesting to note that the reduction time in TIR is almost the same between the processes $gg \to hhgg$ and $gg \to hggg$, even though the latter has twice as many diagrams. This is mainly because the reduction time is dominated by the reduction of topologies with maximal tensorial rank ($r_{\text{max}} = 6$ here), of which there is the same number in these two processes.

¹⁶Notice that the customary one-loop matrix element prefactor $\frac{(4\pi)^{\epsilon}}{\Gamma(1-\epsilon)} \left(\frac{\mu_F^2}{Q^2}\right)^{\epsilon}$ is irrelevant in the context of a finite loop matrix element. The dependence on the renormalisation scheme/scale only comes through the running of the α_s .

	gg o hh	$gg \to hhg$	$gg \to hhgg$	gg o hggg	
# loop Feynman diag.	16	108	952	2040	
# topologies	8	54	380	540	
# helicity config.	2	8	16	32	
Generation time	8.7s	21s	269s	$1\mathrm{h}36\mathrm{m}$	
Output code size	0.5 Mb	$0.7 \mathrm{\ Mb}$	1.8 Mb	3.2 Mb	
Runtime RAM usage	4.7 Mb	20.5 Mb	102 Mb	240 Mb	
Timing for the computation of a single helicity configuration					
OPP as in Cuttools	2.6ms (19%)	40.7ms (16%)	795ms (13%)	1.03s (15%)	
TIR as in IREGI	17.5ms (3%)	1.14s~(0.6%)	65s~(0.17%)	79s~(0.18%)	
TIR as in PJFRY	3.2ms (15%)	190 ms (4%)	28s~(0.38%)	29s~(0.50%)	
TIR as in Golem95	15.1ms (3%)	615 ms (1.2%)	16s~(0.67%)	19s~(0.75%)	
Timing for the computation summing all helicity configurations					
OPP as in CutTools	5.2ms (18%)	328ms (15%)	14.7s (19%)	33s (14%)	
TIR as in IREGI	18.4ms (5%)	1.19s~(4%)	68.2s~(2.6%)	82.0s~(6%)	
TIR as in PJFry	3.8ms (25%)	$243\mathrm{ms}~(21\%)$	33s~(6%)	38.2s~(14%)	

Table 14. Performances of Madloop5 for the computation of various benchmark processes, tested with the gfortran compiler, no optimizations, v4.8.2, on an i7, 2.7 GHz CPU. The percentages in parenthesis correspond to the fraction of time spent for the computation of the polynomial coefficients (the complementary time is entirely spent in the loop reduction). The number of helicity configurations reported includes only those whose contribution is not analytically zero.

Reduction tool	Max. $n_{\text{loop_prop.}}$	Max. rank	Complex masses
CUTTOOLS	10^{\dagger}	$n_{\text{loop_prop.}} + 1$	yes
IREGI	7^{\dagger}	7^{\dagger}	yes
PJFry	5 *	$n_{\text{loop-prop.}}$	no
Golem95	6	$\max(6, n_{\text{loop_prop.}} + 1)$	yes

[†]This limitation is not intrinsic to the reduction tool, and is only parametrical so that it is trivial to increase if proven necessary.

Table 15. Limitations of the different reduction methods interfaced to MADLOOP.

Generation time, output code size and RAM usage show that Madloop is light-weight and practical for the computation of loop-induced amplitudes with up to at least 5 external legs, and well-suited for cross-checking other codes for more complicated processes.

The various reduction methods compared in table 14 have different ranges of applicability, which we summarise in table 15. MadLoop checks these constraints at runtime for each loop and for each available reduction tool before using the first one applicable. It is possible that a mixture of different reduction methods is used within a single loop matrix element computation. Notice that, because of a certain class of hexagons which are not supported, PJFRY is by default limited to rank-5 loops. We have disabled that limitation for the present benchmark since the timing is unaffected. Also, IREGI is the

^{*}Pentagons in PJFRY are formally supported but typically too unstable for integration.

only reduction tool capable of reducing loops with tensorial rank exceeding the number of loop propagators by more than one unit.

Open Access. This article is distributed under the terms of the Creative Commons Attribution License (CC-BY 4.0), which permits any use, distribution and reproduction in any medium, provided the original author(s) and source are credited.

References

- [1] ATLAS collaboration, Observation of a new particle in the search for the Standard Model Higgs boson with the ATLAS detector at the LHC, Phys. Lett. B 716 (2013) 1 [arXiv:1207.7214] [INSPIRE].
- [2] CMS collaboration, Observation of a new boson at a mass of 125 GeV with the CMS experiment at the LHC, Phys. Lett. B 716 (2013) 30 [arXiv:1207.7235] [INSPIRE].
- [3] F. Englert and R. Brout, Broken Symmetry and the Mass of Gauge Vector Mesons, Phys. Rev. Lett. 13 (1964) 321 [INSPIRE].
- [4] P.W. Higgs, Broken Symmetries and the Masses of Gauge Bosons, Phys. Rev. Lett. 13 (1964) 508 [INSPIRE].
- [5] P.W. Higgs, Broken symmetries, massless particles and gauge fields, Phys. Lett. 12 (1964) 132 [INSPIRE].
- [6] C. Anastasiou, C. Duhr, F. Dulat, F. Herzog and B. Mistlberger, Higgs Boson Gluon-Fusion Production in QCD at Three Loops, Phys. Rev. Lett. 114 (2015) 212001 [arXiv:1503.06056] [INSPIRE].
- [7] M. Bahr et al., HERWIG++ Physics and Manual, Eur. Phys. J. C 58 (2008) 639
 [arXiv:0803.0883] [INSPIRE].
- [8] T. Sjöstrand, S. Mrenna and P.Z. Skands, A Brief Introduction to PYTHIA 8.1, Comput. Phys. Commun. 178 (2008) 852 [arXiv:0710.3820] [INSPIRE].
- [9] T. Gleisberg et al., Event generation with SHERPA 1.1, JHEP 02 (2009) 007[arXiv:0811.4622] [INSPIRE].
- [10] V. Hirschi, R. Frederix, S. Frixione, M.V. Garzelli, F. Maltoni and R. Pittau, Automation of one-loop QCD corrections, JHEP 05 (2011) 044 [arXiv:1103.0621] [INSPIRE].
- [11] T. Hahn, Generating Feynman diagrams and amplitudes with FeynArts 3, Comput. Phys. Commun. 140 (2001) 418 [hep-ph/0012260] [INSPIRE].
- [12] T. Hahn and M. Pérez-Victoria, Automatized one loop calculations in four-dimensions and D-dimensions, Comput. Phys. Commun. 118 (1999) 153 [hep-ph/9807565] [INSPIRE].
- [13] F. Cascioli, P. Maierhöfer and S. Pozzorini, Scattering Amplitudes with Open Loops, Phys. Rev. Lett. 108 (2012) 111601 [arXiv:1111.5206] [INSPIRE].
- [14] G. Cullen et al., Automated One-Loop Calculations with GoSam, Eur. Phys. J. C 72 (2012) 1889 [arXiv:1111.2034] [INSPIRE].
- [15] S. Alioli, P. Nason, C. Oleari and E. Re, A general framework for implementing NLO calculations in shower Monte Carlo programs: the POWHEG BOX, JHEP **06** (2010) 043 [arXiv:1002.2581] [INSPIRE].
- [16] S. Frixione, P. Nason and C. Oleari, Matching NLO QCD computations with Parton Shower simulations: the POWHEG method, JHEP 11 (2007) 070 [arXiv:0709.2092] [INSPIRE].

- [17] P. Nason, A New method for combining NLO QCD with shower Monte Carlo algorithms, JHEP 11 (2004) 040 [hep-ph/0409146] [INSPIRE].
- [18] J. Alwall et al., The automated computation of tree-level and next-to-leading order differential cross sections and their matching to parton shower simulations, JHEP 07 (2014) 079 [arXiv:1405.0301] [INSPIRE].
- [19] F. Cascioli et al., ZZ production at hadron colliders in NNLO QCD, Phys. Lett. B 735 (2014) 311 [arXiv:1405.2219] [INSPIRE].
- [20] G. Ossola, C.G. Papadopoulos and R. Pittau, NLO corrections with the OPP method, Nucl. Phys. Proc. Suppl. 183 (2008) 42 [INSPIRE].
- [21] G. Ossola, C.G. Papadopoulos and R. Pittau, Reducing full one-loop amplitudes to scalar integrals at the integrand level, Nucl. Phys. B 763 (2007) 147 [hep-ph/0609007] [INSPIRE].
- [22] G. Ossola, C.G. Papadopoulos and R. Pittau, CutTools: A Program implementing the OPP reduction method to compute one-loop amplitudes, JHEP 03 (2008) 042 [arXiv:0711.3596] [INSPIRE].
- [23] J. Fleischer, T. Riemann and V. Yundin, One-Loop Tensor Feynman Integral Reduction with Signed Minors, J. Phys. Conf. Ser. 368 (2012) 012057 [arXiv:1112.0500] [INSPIRE].
- [24] T. Binoth, J.P. Guillet, G. Heinrich, E. Pilon and T. Reiter, Golem95: A Numerical program to calculate one-loop tensor integrals with up to six external legs, Comput. Phys. Commun. 180 (2009) 2317 [arXiv:0810.0992] [INSPIRE].
- [25] G. Cullen et al., Recent Progress in the Golem Project, Nucl. Phys. Proc. Suppl. 205-206 (2010) 67 [arXiv:1007.3580] [INSPIRE].
- [26] F. Maltoni and T. Stelzer, MadEvent: Automatic event generation with MadGraph, JHEP 02 (2003) 027 [hep-ph/0208156] [INSPIRE].
- [27] B. Hespel, F. Maltoni and E. Vryonidou, Higgs and Z boson associated production via gluon fusion in the SM and the 2HDM, JHEP 06 (2015) 065 [arXiv:1503.01656] [INSPIRE].
- [28] P. Draggiotis, M.V. Garzelli, C.G. Papadopoulos and R. Pittau, Feynman Rules for the Rational Part of the QCD 1-loop amplitudes, JHEP **04** (2009) 072 [arXiv:0903.0356] [INSPIRE].
- [29] G. Ossola, C.G. Papadopoulos and R. Pittau, On the Rational Terms of the one-loop amplitudes, JHEP 05 (2008) 004 [arXiv:0802.1876] [INSPIRE].
- [30] P. Draggiotis, M.V. Garzelli, C.G. Papadopoulos and R. Pittau, Feynman Rules for the Rational Part of the QCD 1-loop amplitudes, JHEP **04** (2009) 072 [arXiv:0903.0356] [INSPIRE].
- [31] F. Maltoni, K. Paul, T. Stelzer and S. Willenbrock, Color flow decomposition of QCD amplitudes, Phys. Rev. D 67 (2003) 014026 [hep-ph/0209271] [INSPIRE].
- [32] A. Denner and S. Dittmaier, Scalar one-loop 4-point integrals, Nucl. Phys. B 844 (2011) 199 [arXiv:1005.2076] [INSPIRE].
- [33] A. Denner and S. Dittmaier, Reduction schemes for one-loop tensor integrals, Nucl. Phys. B 734 (2006) 62 [hep-ph/0509141] [INSPIRE].
- [34] J.J. van der Bij and E.W.N. Glover, Z Boson Production and Decay via Gluons, Nucl. Phys. B 313 (1989) 237 [INSPIRE].
- [35] G.P. Lepage, Vegas: An adaptative monte-carlo program, CLNS-80/447, (1980) [INSPIRE].

- [36] N. Kauer, C. O'Brien and E. Vryonidou, Interference effects for $H \to WW \to l\nu q\bar{q}'$ and $H \to ZZ \to \ell\bar{\ell}q\bar{q}$ searches in gluon fusion at the LHC, arXiv:1506.01694 [INSPIRE].
- [37] L. Landau, On the angular momentum of a two-photon system, Dokl. Akad. Nauk Ser. Fiz. 60 (1948) 207 [INSPIRE].
- [38] C.-N. Yang, Selection Rules for the Dematerialization of a Particle Into Two Photons, Phys. Rev. 77 (1950) 242 [INSPIRE].
- [39] S. Weinzierl, Does one need the $O(\epsilon)$ and $O(\epsilon^2)$ -terms of one-loop amplitudes in an NNLO calculation?, Phys. Rev. **D** 84 (2011) 074007 [arXiv:1107.5131] [INSPIRE].
- [40] A.D. Martin, W.J. Stirling, R.S. Thorne and G. Watt, Parton distributions for the LHC, Eur. Phys. J. C 63 (2009) 189 [arXiv:0901.0002] [INSPIRE].
- [41] V. Hirschi, A. Kalogeropoulos, O. Mattelaer and S. de Fischer, *Large scale production with* MADGRAPH5_AMC@NLO, in preparation.
- [42] J.M. Campbell and R.K. Ellis, MCFM for the Tevatron and the LHC, Nucl. Phys. Proc. Suppl. 205–206 (2010) 10 [arXiv:1007.3492] [INSPIRE].
- [43] A. Denner and S. Dittmaier, The Complex-mass scheme for perturbative calculations with unstable particles, Nucl. Phys. Proc. Suppl. 160 (2006) 22 [hep-ph/0605312] [INSPIRE].
- [44] A. Denner, S. Dittmaier, M. Roth and L.H. Wieders, *Electroweak corrections to charged-current e*⁺*e*[−] → 4 fermion processes: Technical details and further results, Nucl. Phys. **B 724** (2005) 247 [Erratum ibid. **B 854** (2012) 504] [hep-ph/0505042] [INSPIRE].
- [45] V. Hirschi and H.S.-Shao, Complex mass scheme in MADGRAPH5_AMC@NLO for nlo computations, in preparation.
- [46] L. Wolfenstein, Parametrization of the Kobayashi-Maskawa Matrix, Phys. Rev. Lett. 51 (1983) 1945 [INSPIRE].
- [47] K. Arnold et al., VBFNLO: A Parton level Monte Carlo for processes with electroweak bosons, Comput. Phys. Commun. 180 (2009) 1661 [arXiv:0811.4559] [INSPIRE].
- [48] T. Plehn, M. Spira and P.M. Zerwas, Pair production of neutral Higgs particles in gluon-gluon collisions, Nucl. Phys. B 479 (1996) 46 [Erratum ibid. B 531 (1998) 655] [hep-ph/9603205] [INSPIRE].
- [49] LHC HIGGS CROSS SECTION Working Group, J.R. Andersen et al., *Handbook of LHC Higgs Cross Sections: 3. Higgs Properties*, arXiv:1307.1347 [INSPIRE].
- [50] N. Kidonakis and R.J. Gonsalves, NNLO soft-gluon corrections for the Z-boson and W-boson transverse momentum distributions, Phys. Rev. D 89 (2014) 094022 [arXiv:1404.4302] [INSPIRE].
- [51] M.J. Dolan, C. Englert and M. Spannowsky, *Higgs self-coupling measurements at the LHC*, *JHEP* **10** (2012) 112 [arXiv:1206.5001] [INSPIRE].
- [52] P. Agrawal and A. Shivaji, Gluon Fusion Contribution to VHj Production at Hadron Colliders, Phys. Lett. B 741 (2015) 111 [arXiv:1409.8059] [INSPIRE].
- [53] G. Ferrera, M. Grazzini and F. Tramontano, Associated ZH production at hadron colliders: the fully differential NNLO QCD calculation, Phys. Lett. B 740 (2015) 51 [arXiv:1407.4747] [INSPIRE].
- [54] F. Campanario, Q. Li, M. Rauch and M. Spira, ZZ + jet production via gluon fusion at the LHC, JHEP **06** (2013) 069 [arXiv:1211.5429] [INSPIRE].

- [55] M. Grazzini, S. Kallweit and D. Rathlev, $W\gamma$ and $Z\gamma$ production at the LHC in NNLO QCD, JHEP **07** (2015) 085 [arXiv:1504.01330] [INSPIRE].
- [56] S.P. Martin, Interference of Higgs diphoton signal and background in production with a jet at the LHC, Phys. Rev. D 88 (2013) 013004 [arXiv:1303.3342] [INSPIRE].
- [57] J.M. Campbell, R.K. Ellis and C. Williams, Gluon-Gluon Contributions to W⁺W⁻ Production and Higgs Interference Effects, JHEP 10 (2011) 005 [arXiv:1107.5569] [INSPIRE].
- [58] F. Cascioli, S. Höche, F. Krauss, P. Maierhöfer, S. Pozzorini and F. Siegert, *Precise Higgs-background predictions: merging NLO QCD and squared quark-loop corrections to four-lepton* + 0,1 jet production, *JHEP* **01** (2014) 046 [arXiv:1309.0500] [INSPIRE].
- [59] F. Maltoni, E. Vryonidou and M. Zaro, Top-quark mass effects in double and triple Higgs production in gluon-gluon fusion at NLO, JHEP 11 (2014) 079 [arXiv:1408.6542] [INSPIRE].
- [60] S. Mao, M. Wen-Gan, Z. Ren-You, G. Lei, W. Shao-Ming and H. Liang, QCD corrections to associated Higgs boson production with a W boson pair at the LHC, Phys. Rev. D 79 (2009) 054016 [arXiv:0903.2885] [INSPIRE].
- [61] P. Agrawal and A. Shivaji, Production of γZg and associated processes via gluon fusion at hadron colliders, JHEP **01** (2013) 071 [arXiv:1208.2593] [INSPIRE].
- [62] F. Campanario and M. Kubocz, Higgs boson production in association with three jets via gluon fusion at the LHC: Gluonic contributions, Phys. Rev. D 88 (2013) 054021 [arXiv:1306.1830] [INSPIRE].
- [63] M.J. Dolan, C. Englert, N. Greiner and M. Spannowsky, Further on up the road: hhjj production at the LHC, Phys. Rev. Lett. 112 (2014) 101802 [arXiv:1310.1084] [INSPIRE].
- [64] N. Kauer and G. Passarino, Inadequacy of zero-width approximation for a light Higgs boson signal, JHEP 08 (2012) 116 [arXiv:1206.4803] [INSPIRE].
- [65] S. Weinzierl, NNLO corrections to 3-jet observables in electron-positron annihilation, Phys. Rev. Lett. 101 (2008) 162001 [arXiv:0807.3241] [INSPIRE].
- [66] G.V. Jikia, Higgs boson pair production in high-energy photon-photon collisions, Nucl. Phys.
 B 412 (1994) 57 [INSPIRE].
- [67] W.J. Marciano, C. Zhang and S. Willenbrock, Higgs Decay to Two Photons, Phys. Rev. D 85 (2012) 013002 [arXiv:1109.5304] [INSPIRE].
- [68] K.G. Chetyrkin, B.A. Kniehl and M. Steinhauser, Decoupling relations to $O(\alpha_s^3)$ and their connection to low-energy theorems, Nucl. Phys. B 510 (1998) 61 [hep-ph/9708255] [INSPIRE].
- [69] Y. Schröder and M. Steinhauser, Four-loop decoupling relations for the strong coupling, JHEP 01 (2006) 051 [hep-ph/0512058] [INSPIRE].
- [70] K.G. Chetyrkin, J.H. Kuhn and C. Sturm, QCD decoupling at four loops, Nucl. Phys. B 744 (2006) 121 [hep-ph/0512060] [INSPIRE].
- [71] R.V. Harlander and K.J. Ozeren, Finite top mass effects for hadronic Higgs production at next-to-next-to-leading order, JHEP 11 (2009) 088 [arXiv:0909.3420] [INSPIRE].
- [72] V. Del Duca, W. Kilgore, C. Oleari, C. Schmidt and D. Zeppenfeld, *Higgs* + 2 jets via gluon fusion, *Phys. Rev. Lett.* **87** (2001) 122001 [MADPH-01-1226] [BNL-HET-01-15] [MSUHEP-10510] [DFTT-13-2001] [hep-ph/0105129] [INSPIRE].

- [73] A. Pak, M. Rogal and M. Steinhauser, Finite top quark mass effects in NNLO Higgs boson production at LHC, JHEP **02** (2010) 025 [arXiv:0911.4662] [INSPIRE].
- [74] M. Grazzini and H. Sargsyan, Heavy-quark mass effects in Higgs boson production at the LHC, JHEP 09 (2013) 129 [arXiv:1306.4581] [INSPIRE].
- [75] S. Dittmaier et al., Handbook of LHC Higgs Cross Sections: 2. Differential Distributions, arXiv:1201.3084 [INSPIRE].
- [76] J. Alwall et al., MadGraph/MadEvent v4: The New Web Generation, JHEP 09 (2007) 028 [arXiv:0706.2334] [INSPIRE].
- [77] J. Alwall, S. de Visscher and F. Maltoni, QCD radiation in the production of heavy colored particles at the LHC, JHEP 02 (2009) 017 [arXiv:0810.5350] [INSPIRE].
- [78] T. Sjöstrand, S. Mrenna and P.Z. Skands, *PYTHIA 6.4 Physics and Manual*, *JHEP* **05** (2006) 026 [hep-ph/0603175] [INSPIRE].
- [79] J. Alwall, Q. Li and F. Maltoni, Matched predictions for Higgs production via heavy-quark loops in the SM and beyond, Phys. Rev. D 85 (2012) 014031 [arXiv:1110.1728] [INSPIRE].
- [80] C. Degrande, C. Duhr, B. Fuks, D. Grellscheid, O. Mattelaer and T. Reiter, *UFO The Universal FeynRules Output, Comput. Phys. Commun.* **183** (2012) 1201 [arXiv:1108.2040] [INSPIRE].
- [81] P. de Aquino, W. Link, F. Maltoni, O. Mattelaer and T. Stelzer, ALOHA: Automatic Libraries Of Helicity Amplitudes for Feynman Diagram Computations, Comput. Phys. Commun. 183 (2012) 2254 [arXiv:1108.2041] [INSPIRE].
- [82] C. Degrande et al., Universal feynrules output for nlo models, in preparation.
- [83] A. Alloul, N.D. Christensen, C. Degrande, C. Duhr and B. Fuks, FeynRules 2.0 A complete toolbox for tree-level phenomenology, Comput. Phys. Commun. 185 (2014) 2250 [arXiv:1310.1921] [INSPIRE].
- [84] C. Degrande, Automatic evaluation of UV and R₂ terms for beyond the Standard Model Lagrangians: a proof-of-principle, Comput. Phys. Commun. 197 (2015) 239 [arXiv:1406.3030] [INSPIRE].
- [85] C. Degrande, Automated Two Higgs Doublet Model at NLO, PoS(Charged2014)024 [arXiv:1412.6955] [INSPIRE].
- [86] B. Hespel, D. Lopez-Val and E. Vryonidou, Higgs pair production via gluon fusion in the Two-Higgs-Doublet Model, JHEP 09 (2014) 124 [arXiv:1407.0281] [INSPIRE].
- [87] DELPHES 3 collaboration, J. de Favereau et al., DELPHES 3: a modular framework for fast simulation of a generic collider experiment, JHEP 02 (2014) 057 [arXiv:1307.6346] [INSPIRE].
- [88] P. Artoisenet, R. Frederix, O. Mattelaer and R. Rietkerk, Automatic spin-entangled decays of heavy resonances in Monte Carlo simulations, JHEP 03 (2013) 015 [arXiv:1212.3460] [INSPIRE].
- [89] S. Frixione, Colourful FKS subtraction, JHEP 09 (2011) 091 [arXiv:1106.0155] [INSPIRE].