International Journal of Smart Grid and Clean Energy

Stochastic environmental and economic dispatch of power systems with virtual power plant in energy and reserve markets

Weiqi Hua, Dan Li, Hongjian Sun, Peter Matthews, Fanlin Meng

Department of Engineering, Durham University, DH1 3LE, U.K.

Abstract

In order to alleviate the effects of greenhouse gas emissions, the environmental and economic dispatch (EED) is formulated as multiobjective optimization problem (MOP) solved by multiobjective immune algorithm (MOIA). Building on this model, the virtual power plant (VPP) is proposed involving distributed generation (DG), interruptible load (IL), and energy storage (ES) to participate in joint energy and reserve markets. The uncertainties of load prediction, DG, and IL are treated as an interval-based optimization in this study. The static and real-time simulations are conducted to demonstrate the validity of proposed stochastic EED model through the IEEE 30-bus test system.

Keywords-Environmental and economic dispatch (EED); virtual power plant (VPP); distributed generation (DG)

1. Introduction

Greenhouse gas emissions have detrimental effects on sustainable development. It is particularly for the power generation sector which accounts for around 40 % of carbon emissions [1]. Conventionally, the economic dispatch is responsible for allocating the optimal generation with the objective of minimizing total operating costs while being subject to system constraints [2]. In addition to the classic economic dispatch, the environmental dispatch, on the contrary, seeks to minimize the total pollutant emissions irrespective of costs [3]. Nevertheless, costs and emissions do not share the same dimension, which presents a challenge to designing a more dedicated dispatch approach coordinating and optimizing balanced operational points reasonably from economic and environmental aspects.

Existing studies aim to solve environmental and economic dispatch (EED) simultaneously. F. Z. Gherbi *et al.* [4] considered carbon emissions as an additional constraint to optimize the generation costs. The emissions and costs were also optimized separately as a single objective function, before weighted evaluating for each objective [5], [6]. Nonetheless, it would be more useful to apply multiobjective optimization problem (MOP) into EED for the purpose of fairly and effectively evaluating the interests of both costs and carbon emissions. To solve the EED problem, this paper employs multiobjective optimization immune algorithm (MOIA) because it is able to obtain the optimal solution without sacrificing the interest of any objective [7]. Therefore, a balanced operating point for each generator can be obtained.

Moreover, the generation dispatch can be classified into deterministic approach and stochastic approach in terms of optimization features. A majority of studies have investigated deterministic dispatch problem [8], [9]. However, due to the system uncertainties caused by distributed energy sources and load predictions, there are opportunities in applying the stochastic approach to cope with system uncertainties. H. Wu *et al.* [10] proposed stochastic programming methods for security constrained unit commitment to deal with uncertainties in renewable energy. The uncertainties of system intermittency and incidents were

^{*} Manuscript received March 23, 2018; revised September 24, 2018. Corresponding author. *E-mail address* weiqi.hua@durham.ac.uk. doi: 10.12720/sgce.7.4.231-239

investigated by using frequency-constrained stochastic optimization model in [11]. The stochastic approach requires the probability distribution function (pdf) of the stochastic variables, which is difficult to be obtained in practical operations of power systems. By contrast, it is easier to establish the interval-based dispatch model to describe the range of uncertain variables. The interval-based optimization was noted in [12]. This paper adopts the interval-based stochastic approach involving the uncertainties of distributed generation (DG), energy storage (ES), and interruptible load (IL).

Additionally, increasing penetrations of DG promotes replacement of grid structures, which economically and technically attributes to these resources through offering energy and reserve services [13]. Meanwhile, the requirements of demand response, system reliability, and security of electricity supplies during these services enable the virtual power plant (VPP) to be a necessary control infrastructure to coordinate each component inside [14]. The VPP is capable of dispatching and optimizing the DG to support power system regulations through using the rapid and flexible characteristics of distributed resources. The carbon emissions issue and uncertainties of distributed resources in the VPP, however, have barely been studied.

Compared with the existing work, contributions of this paper are: 1) We aim to propose an EED model to consider both operating costs and carbon emissions as objectives of MOP; 2) We extend the scope of current research in the field of VPP through considering uncertainties and carbon emissions into the MOP. The uncertainties of load predictions, DG, and IL are evaluated by interval-based approach.

The rest of this paper is organized as follows. Section 2 introduces the EED model considering the uncertainties of load predictions, DG, and IL. The interval-based stochastic model is subsequently described to cope with the uncertainties. Section 3 illustrates the transformation from stochastic model to deterministic optimization problem. Case studies are conducted in Section 4 to demonstrate the proposed model. Finally, Section 5 comes to the conclusion.

2. Stochastic Environmental and Economic Dispatch Model

This section proposes the EED model through establishing objectives and constraints during power system operations. The uncertainties of load prediction, DG, and IL are considered by an interval-based stochastic approach.

2.1. Objective functions

The economic dispatch of Conventional Power Plant (CPP) seeks to minimize the operation costs satisfying the total demand:

$$C(P_{G_i^t}) = a_i P_{G_i^t}^2 + b_i P_{G_i^t} + c_i, (1)$$

where $C(P_{G_i^i})$ is the generation cost of *i*th CPP at hour t, $P_{G_i^t}$ is the power generated by *i*th generator for spot energy market, a_i , b_i , and c_i are cost coefficients of generator i.

Similarly, the economic dispatch of VPP is formulated to minimize the costs of each component inside. In this paper, the conventional model of VPP is considered including DG, ES, and IL. The cost objective of DG can be described as [15]:

$$C(P_{DG_j^t}) = d_j P_{DG_j^t}^2 + e_j P_{DG_j^t} + f_j,$$
(2)

where $C(P_{DG_j^l})$ is generation cost function of *j*th DG unit at hour *t*, $P_{DG_j^l}$ is power generated by *j*th DG unit, and d_i , e_i , and f_i are cost coefficients of *j*th DG unit.

As another fundamental component of VPP, the behaviour of storages in ES can be modelled as [15]:

$$-(P_{ES_i^t}^{min} - SoC_j^{t-l}) \le P_{ES_i^t} \le P_{ES_i^t}^{max} - SoC_j^{t-l},$$
(3)

$$SoC_j^{t-1} - SoC_j^t \le R_{Dch}, \tag{4}$$

$$SoC_j^t - SoC_j^{t-l} \le R_{ch}, \tag{5}$$

where $P_{ES'_j}$ is charged/discharged capacity of jth ES at hour t, $P_{ES'_j}^{min}$ and $P_{ES'_j}^{max}$ are minimum and maximum capacities of jth ES, respectively, SoC'_j is state of charge of jth ES, and R_{ch} and R_{Dch} are maximum charge and discharge rates of jth ES. Hence, the cost function of ES can be modelled as [15]:

$$C(P_{ES_i'}) = d_{ES} \cdot |P_{ES_i'}| + e_{ES},$$
 (6)

where $C(P_{ES_j^t})$ is operation cost function of jth ES, and d_{ES} and e_{ES} are cost coefficients of jth ES. Furthermore, the cost function of IL can be described as [15]:

$$C(P_{IL_i^t}) = d_{IL_j} P_{IL_i^t}^2 + e_{IL_j} P_{IL_i^t} + f_{IL_j}, \tag{7}$$

where $C(P_{IL_j^t})$ is generation cost function of jth IL unit, $P_{IL_j^t}$ is power generated by jth IL unit at hour t, and $d_{IL,j}$, $e_{IL,j}$, and $f_{IL,j}$ are cost coefficients of jth IL unit. Therefore, the objective function of economic dispatch is minimization of the total cost in CPP and VPP.

Cost objective of economic dispatch:

$$\min\{\sum_{l=1}^{No.\ CPP} C(P_{G_l^t}) + \sum_{j=1}^{No.\ DG} rC(P_{DG_j^t} + R_{DG_j^t}) + (1-r)C(P_{DG_j^t}) + \sum_{j=1}^{No.\ ES} C(P_{ES_j^t}) + \sum_{j=1}^{No.\ IL} rC(P_{IL_j^t} + R_{IL_j^t}) + (1-r)C(P_{IL_j^t}),$$

$$(8)$$

where $R_{DG_j^t}$ and $R_{IL_j^t}$ are power generated by DG and IL for reserve market, and r is probability of reserve delivery.

By contrast, the environmental dispatch minimizes the total carbon emissions, which means that the generator with the lowest carbon emission will be triggered first [16]. The carbon emissions of CPP can be modelled using second order polynomial functions [17].

Emission objective of environmental dispatch:

$$\min\{\sum_{i=1}^{No.CPP} \alpha_i P_{G_i^t}^2 + \beta_i P_{G_i^t} + \zeta_i\},$$
(9)

where α_i , β_i , and ζ_i are coefficients of carbon emissions.

Carbon emissions in VPP are not taken into consideration of MOP problem, because these emissions are irrelevant to the operational process. The carbon emissions in VPP will be evaluated through carbon emissions factors based on the life cycle analysis [18].

2.2. Constraints

2.2.1. Power balance constraint:

$$\sum_{i=1}^{No.CPP} P_{G_i^t} + \sum_{j=1}^{No.DG} (P_{DG_j^t} + R_{DG_j^t}) + \sum_{j=1}^{No.ES} (P_{ch_j^t} - \eta P_{Dch_j^t}) + \sum_{j=1}^{No. IL} (P_{IL_j^t} + R_{IL_j^t}) = [D_t^{LB}, D_t^{UB}],$$
(10)

where $P_{ch_j^t}$ and $P_{Dch_j^t}$ are power charged and discharged into jth ES at hour t, η is the efficiency of ES, $[D_t^{LB}, D_t^{UB}]$ is the interval of load predictions.

2.2.2. Power output constraints:

The power output constraint for the CPP is:

$$P_{G_i^t}^{min} \le P_{G_i^t} \le P_{G_i^t}^{max},\tag{11}$$

where $P_{G_i^l}^{min}$ and $P_{G_i^l}^{max}$ are minimum and maximum power generations of CPP.

Regarding power output of VPP, uncertainties of DG and IL are described as intervals. For the dispatchable DG units, due to the intermittency of renewable resources, the predictions of DG units tend to be inaccurate, which can be reflected by an upper and lower bound of output for energy and reserve markets, respectively. Thus, in addition to the deterministic inner constrain $P_{DG_j^i}^{min,U} \leq (P_{DG_j^i} + R_{DG_j^i}) \leq P_{DG_j^i}^{max,U}$, an outer constraint $P_{DG_j^i}^{min,L} \leq (P_{DG_j^i} + R_{DG_j^i}) \leq P_{DG_j^i}^{max,U}$ is adopted to represent maximal regulation capacity. Hence, the constraint for DG in energy and reserve market is:

$$[P_{DG_j^t}^{min,L}, P_{DG_j^t}^{min,U}] \le (P_{DG_j^t} + R_{DG_j^t}) \le [P_{DG_j^t}^{max,L}, P_{DG_j^t}^{max,U}], \tag{12}$$

where $[P_{DG_j^t}^{min,L}, P_{DG_j^t}^{min,U}]$ and $[P_{DG_j^t}^{max,L}, P_{DG_j^t}^{max,U}]$ denote lower and upper bounds of power output of jth DG in the energy market. The inner and outer constraints reflect the conservative and optimistic uncertain levels and risks afforded by decision makers.

2.2.3. IL constraint:

Similarly, the uncertainties of IL due to the variations of load curtailments are reflected as an interval:

$$0 \le (P_{IL_j^t} + R_{IL_j^t}) \le [P_{IL_i^t}^{max,L}, P_{IL_i^t}^{max,U}], \tag{13}$$

where $[P_{IL_i^t}^{max,L}, P_{IL_i^t}^{max,U}]$ is the upper bound of IL.

2.2.4. Ramp rate constraints:

$$-R_i^{down} \le P_{G_i^{t-}} P_{G_i^{t-l}} \le R_i^{up}, \tag{14}$$

where R_i^{down} and R_i^{up} denote the ramp-down and ramp-up rates of *i*th CPP. The ramp rate of the DG is faster than CPP due to rapid regulation capacities. Thus, the ramp rate constraint of VPP is not taken into consideration.

3. Stochastic Model Transformation

This section illustrates the conception of probability degree, so that the stochastic EED can be transferred into deterministic MOP. The MOIA algorithm to solve the MOP is also presented.

3.1. Probability degree

The probability degree [19] is employed to solve the interval-based MOP. The probability degree can represent the risk levels which decision makers are willing to take based on corresponding degree of intervals. The conception of probability degree describes a comparison between a real number a and an interval $B = [\underline{b}, \overline{b}]$, so that the position relationships as shown in Fig. 1 and corresponding probability degree can be defined as:

$$P(a \le B) = \begin{cases} 1, & a \le b \\ \frac{\bar{b} - a}{\bar{b} - \underline{b}}, & \underline{b} \le a \le \bar{b} \\ 0, & a \le b \end{cases}$$
 (15)

where $P(a \le B)$ represents the probability degree of $a \le B$. The variable within B is assumed to obey the uniform distribution.

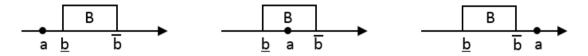


Fig. 1 Relationship between a real number and an interval.

Furthermore, depending on the risk tolerance of decision makers, the probability degree $\lambda \in [0,1]$ can be defined as a threshold on the condition of $a \le B$. Therefore, $P(a \le B) \ge \lambda$ can be transferred into:

$$a \le \underline{b}\lambda + \overline{b}(1 - \lambda),\tag{16}$$

According to Eq (16), when $\lambda = 0$, the interval constraint $a \leq [\underline{b}, \overline{b}]$ becomes to be $a \leq \overline{b}$, which means that the decision maker is optimistic to focus on upper bound of the interval. By contrast, when $\lambda = 1$, the interval constraint becomes to be $a \leq \underline{b}$. Hence, the decision maker is pessimistic to reduce uncertainties. Thus, a higher probability degree represents a lower risk level would be afforded by decision maker.

3.2. Transformation of stochastic model

Building on the aforementioned probability degree, the stochastic interval-based constraints in Eq (10), Eq (12), and Eq (13) can be transferred into deterministic constraints:

$$P_{DG_j^t} + R_{DG_j^t} \ge P_{DG_j^t}^{min,U} \lambda_{DG} + P_{DG_j^t}^{min,L} (1 - \lambda_{DG}), \tag{18}$$

$$P_{DG_{j}^{t}} + R_{DG_{j}^{t}} \le P_{DG_{j}^{t}}^{max,L} \lambda_{DG} + P_{DG_{j}^{t}}^{min,U} (1 - \lambda_{DG}), \tag{19}$$

$$P_{II_{j}^{t}} + R_{II_{j}^{t}} \le P_{II_{j}^{t}}^{max,L} \lambda_{IL} + P_{II_{j}^{t}}^{min,U} (1 - \lambda_{IL}), \tag{20}$$

where λ_L , λ_{DG} , and λ_{IL} are the assigned probability degree of load, DG, and IL constraints, respectively.

3.3. Methodology:

The MOP is solved by MOIA (See TABLE I) for the purpose of obtaining pareto front (PF) [7]. The PF is the image of all nondominated solutions as shown in Fig. 2. If a point is able to provide better performance to at least one objective without sacrificing other objectives, it becomes the pareto optimal (PO) [7].

Table 1. MOIA algorithm

Input: Objective functions: Eq (8), (9); initial solution size n; maximum iteration time.

- 1: Generate a group of antibodies as initial population to represent the power dispatch over constraints Eq. (11), (14), (17), (18), (19), and (20):
- 2: Remove dominated antibodies and remain nondominated antibodies.
- 3: Perform mutation operation over the remaining nondominated antibodies to produce a set of antibodies.

Repeat

- 4: Remove dominated antibodies.
- 5: Evaluating the remaining antibodies through satisfying the constraints and removing infeasible antibodies.
- 6: if The population size is larger than the nominal size then
- 7: Update to normalize the antibodies

end if

Until The maximum iteration time is reached.

Output: A solution which is able to maximize the minimum improvement in all dimensions.

4. Case Studies

In order to demonstrate the proposed model, case studies have been conducted using the IEEE 30-bus system which consists of 6 generators [20]. The generators from G1 to G5 are CPPs, and the G6 is replaced by a VPP. The static simulation uses system original data to compare the results between deterministic approach and stochastic approach. Moreover, the real-time simulation uses the scaled-down UK daily generation and consumption data in proportion to present the results of daily power dispatch in CPP and VPP as well as corresponding carbon emissions. The coefficients are selected based on practical experience and [15].

4.1. Static Simulation

Table 2. Total cost and emission of system

Approach	Case	λ_L	λ_{DG}	λ_{IL}	Cost [£/h]	Emission [ton/h]
Stochastic	1	0	1	1	537.8525	206.5426
	2	0.5	1	1	527.5326	198.4871
	3	1	1	1	508.8145	193.7966
	4	1	0.5	0.5	508.2081	192.8227
	5	1	0	0	511.8148	190.4036
	6	0.8	0.7	0.6	536.0419	202.1907
Deterministic	-	-	-	-	528.2506	197.2691

The uncertainties of load predictions, DG, and IL are reflected in the probability degrees for quantifying uncertain intervals under six conditions. Table II shows the comparison between deterministic and six conditions of stochastic results in EED. The corresponding PFs of MOP are shown in Fig. 2. It can be seen that the highest cost and emission reach 537.835 \pounds/h and 206.543 ton/h respectively in case 1, whereas the relatively lower cost and the lowest emission drop to 511.815 \pounds/h and 202.191 ton/h respectively in case 5. This is because a lower probability degree of load uncertainty (λ_L) indicates a higher load level, whereas higher probability degrees of DG (λ_{DG}) and IL (λ_{IL}) in the VPP indicate a lower output, which causes the highest cost and emission. Additionally, the deterministic results are closer to case 2 with medium load uncertainty and lower VPP output.

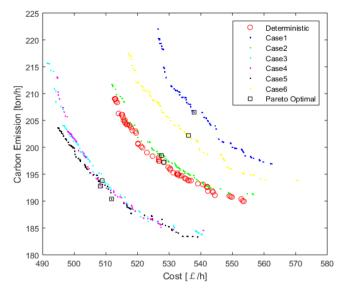


Fig. 2. The comparison of EED between deterministic and stochastic approaches.

4.2. Real-time simulation

The aforementioned condition in case 6 is selected as an example for real-time simulation with the scaled down UK generation and demand data [21]. The daily MOP results of EED for CPPs and VPP in both energy and reserve markets are shown in Fig. 3 and Fig. 4, respectively. The power curve of CPP is closer to the lower-bound of load interval, because the selected probability degree of load uncertainty is relatively high (λ_L =0.8). The total daily generated power of VPP is presented in Fig. 5. It is clear that the dispatching VPP output falls into the uncertain interval during the periods from 12h to 14h and from 16h to 18h, which means that the EED is confronted with risks due to those uncertainties. Furthermore, Fig. 6 shows the daily EED. There is the same trend of variation between daily costs and emissions, but the costs during the peak-time (8h to 18h) present a more dramatic increase than carbon emissions.

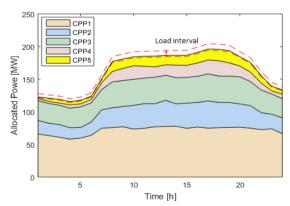


Fig. 3. EED power curves of CPPs.

5. Conclusion

This paper proposes a stochastic EED model in power systems considering the VPP in both energy and reserve markets. The generation dispatch problem is considered as a MOP solved by the MOIA. The uncertainties of load prediction, DG and IL are taken into consideration as uncertain intervals, so that the

stochastic optimization problem can be converted into deterministic optimization. The static simulation demonstrates the various optimization results considering different levels of probability degrees. Moreover, the results indicate that the EED is confronted with risks caused by uncertainties.

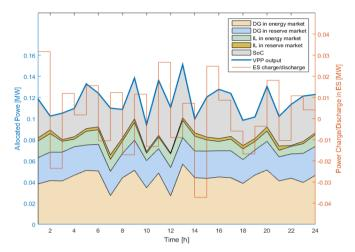


Fig. 4. EED power curves of VPP.

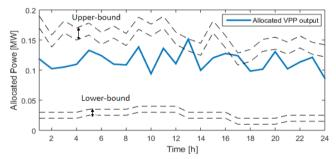


Fig.5. Total generated power curves of VPP.

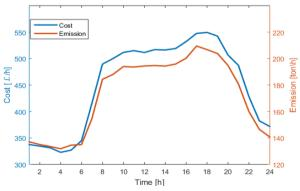


Fig. 6. Daily EDD results of cost and emission.

Acknowledgments

The research has received funding from the H2020 'TESTBED' project (No. 734325), and EPSRC 'TOPMOST' project (EP/P005950/1).

References

- Hasna AM. Climate change, technology, and sustainability. IEEE Technology and Society Magazine, vol. 29, no. 4, pp. 30–36, winter 2010.
- [2] Cherukuri A, CortÃl's J, Distributed generator coordination for initialization and anytime optimization in economic dispatch, *IEEE Trans. Control of Network Syst.*, vol. 2, no. 3, pp. 226–237, Sept 2015.
- [3] Azizipanah-Abarghooee R, Dehghanian P, and Terzija V. Practical multi-area bi-objective environmental economic dispatch equipped with a hybrid gradient search method and improved jaya algorithm. *IET Generation, Transmission Distribution*, vol. 10, no. 14, pp. 3580–3596, 2016.
- [4] Gherbi FZ and Lakdja F. "Environmentally constrained economic dispatch via quadratic programming," in Communications, Computing and Control Applications (CCCA). 2011 Int. Conf., March 2011, pp. 1–5.
- [5] Palanichamy C, Babu NS. "Analytical solution for combined economic and emissions dispatch," *Elec. Power Syst. Res.*, vol. 78, no. 7, pp. 1129 1137, 2008.
- [6] Bayon L, Grau JM, Ruiz MM, and Suarez PM. "The exact solution of the environmental/economic dispatch problem," *IEEE Trans. Power Syst.*, vol. 27, no. 2, pp. 723–731, May 2012.
- [7] Chiu WY, Sun H, Poor HV. A multiobjective approach to multimicrogrid system design. *IEEE Trans. Smart Grid*, vol. 6, no. 5, pp. 2263–2272, Sept 2015.
- [8] L. dos Santos Coelho and Mariani VC. Particle swarm approach based on quantum mechanics and harmonic oscillator potential well for economic load dispatch with valve-point effects. *Energy Conversion and Management*, vol. 49, no. 11, pp. 3080–3085, 2008.
- [9] Basu M. Particle swarm optimization based goal-attainment method for dynamic economic emission dispatch. *Electric. Power Components and Syst.*, vol. 34, no. 9, pp. 1015–1025, 2006.
- [10] Hua W, Li D, Sun H, Matthews P. Unit commitment in achieving low carbon smart grid environment with virtual power plant. 2017 International Smart Cities Conference (ISC2), Wuxi, 2017, pp. 1-6.
- [11] Lee YY, Baldick R. A frequency-constrained stochastic economic dispatch model," in 2013 *IEEE Power Energy Society General Meeting*, July 2013, pp. 1–1.
- [12] Yu Y, Luh PB, Litvinov E, Zheng T, Zhao J, Zhao F, Schiro DA. Transmission contingency-constrained unit commitment with high penetration of renewables via interval optimization. *IEEE Trans. Power Syst.*, vol. 32, no. 2, pp. 1410–1421, March 2017.
- [13] Jain N, Singh SN, Srivastava SC. A generalized approach for DG planning and viability analysis under market scenario. *IEEE Trans. Ind. Electron.*, vol. 60, no. 11, pp. 5075–5085, Nov 2013.
- [14] Pudjianto D, Ramsay C, and Strbac G. Virtual power plant and system integration of distributed energy resources. *Renewable Power Generation, IET*, vol. 1, no. 1, pp. 10–16, March 2007.
- [15] Karimyan P, Abedi M, Hosseinian SH, and Khatami R. Stochastic approach to represent distributed energy resources in the form of a virtual power plant in energy and reserve markets. *IET Generation, Transmission & Distribution*, vol. 10, pp. 17921804, 2016.
- [16] Schweizer P. "Determining optimal fuel mix for environmental dispatch," *IEEE Trans. Automatic Control*, vol. 19, no. 5, pp. 534–537, Oct 1974.
- [17] Li YF, Pedroni N, and Zio E. A memetic evolutionary multi-objective optimization method for environmental power unit commitment. *IEEE Trans. Power Syst.*, vol. 28, no. 3, pp. 2660–2669, Aug 2013.
- [18] Gazis E, Harrison GP. Life cycle energy and carbon analysis of domestic combined heat and power generators. *IEEE Trondheim Power Tech.*, June 2011, pp. 1–6.
- [19] Jiang C., Han X., Liu G., and Liu G., "A nonlinear interval number programming method for uncertain optimization problems," J. Operational Research, vol. 188, no. 1, pp. 1–13, 2008.
- [20] Raglend I. J. and Padhy N. P., "Solutions to practical unit commitment problems with operational, power flow and environmental constraints," in *IEEE Power Eng. Soc. Gen. Meeting*, 2006, p. 8 pp.
- [21] Serrenho A. C., Mour ão Z. S., Norman J., Cullen J. M., and Allwood J. M., "The influence of uk emissions reduction targets on the emissions of the global steel industry," Resources, Conservation and Recycling, vol. 107, pp. 174–184, 2016